

Sentinel Stroke National Audit Programme (SSNAP)

Post-acute organisational audit

Generic Report

Phase 2: Organisational audit of post-acute stroke service providers

October 2015

Prepared by

Royal College of Physicians, Clinical Effectiveness and Evaluation Unit on behalf of the Intercollegiate Stroke Working Party

Document purpose	To disseminate the service level results of the Post-acute Provider Organisational Audit, Phase 2 of the Sentinel Stroke National Audit Programme (SSNAP) Post-acute Organisational Audit. Results are for services located in England, Wales and Northern Ireland.
Title	SSNAP Post-acute Organisational Audit 2015: Phase 2- Organisational audit of post-acute stroke services providers
Author	On behalf of the Intercollegiate Stroke Working Party (ICSWP)
Publication	October 2015
Target audience	Post-acute stroke services (multi-disciplinary and single discipline), managers, medical directors and trust executives, commissioners (Local Health Boards in Wales) of stroke services, Strategic Clinical Network (SCN) leads, clinicians, Departments of Health and Care Quality Commission (CQC), stroke survivors and the general public
Description	The report presents results for Phase 2 of the SSNAP Post-acute Organisational Audit in which providers of post-acute stroke services were asked to submit data on the staffing levels, waiting times and composition of their services for stroke patients. It includes all data items submitted by services via a web-based tool between 9 April and 5 June 2015. The results reflect the organisation of post-acute stroke services as of 1 April 2015 and contain national and service level figures to allow benchmarking of performance and regional comparisons. The report complements the results from Phase 1 of the audit, where commissioners of post-acute stroke services (Clinical Commissioning Groups (CCGs) in England, Local Health Boards (LHBs) in Wales and Local Commissioning Groups (LCGs) in Northern Ireland) were asked for information pertaining to what post-acute stroke services they commissioned for stroke survivors within their locality. It also complements the continuous SSNAP Clinical Audit which reports publically every 3 months on the process and outcomes of stroke care up to and including 6 months.
Related publications	SSNAP Phase 1 post-acute stroke service commissioning audit report, SSNAP Acute Organisational Audit reports, SSNAP clinical audit reports, National Clinical Stroke Guideline, Royal College of Physicians 2012. All related publications can be found within the SSNAP Results Portal (www.strokeaudit.org/results).
Contact	ssnap@rcplondon.ac.uk

Table of contents

TABLE OF C	ONTENTS	2
REPORT PR	EPARED BY	6
ACKNOWLE	DGEMENTS	6
FOREWORD)	7
KEY FINDIN	GS AND RECOMMENDATIONS	8
EXECUTIVE	SUMMARY	12
Intro	oduction	12
Resu	ults	13
	Participation in the audit	13
	Services providing care in the post-acute setting	13
	The results of post-acute hospital based services	14
	The results of post-acute domiciliary based services	16
	The results of post-acute single discipline services	16
	The results of other post-acute services	17
	The results for vocational rehabilitation services	18
	Comparison of services characteristics	19
SECTION 1:	INTRODUCTION AND METHODOLOGY	23
Intro	oduction	23
	SSNAP post-acute organisational audit	23
	Aims of the SSNAP post-acute organisational audit – Phase 2	24
	Organisational of the audit	
	Availability of this report in the public domain	24
	How to read this report	25
	Presentation of the results	26
Met	hodology	26
	Scope of Phase 2	26
	Inclusion criteria	27
	Exclusion criteria	27
	Information collected	27
	Characteristics of the individual service types	28
	Data collection	28
	Participation in the audit of post-acute stroke service providers	29
SECTION 2.	NATIONAL RESULTS	31
2.1 F	Participation	31
2.2 (Characteristics of the individual service types	36
	2.2.1 Stroke specific services	
	2.2.2 Waiting times	38
	2.2.3 7-day working	46
	2.2.4 Staffing numbers	48

2.2.5 Capacity and workload of services	52
2.2.6 Staffing configurations	58
2.2.7 Time limits of services	60
2.2.8 Treatment of patients in care homes	62
2.2.9 Staff education and information and training for stroke survivor	s and
their carers	63
2.2.10 Participation in the clinical component of SSNAP	67
2.2.11 Six month reviews	70
2.2.12 Service commissioning	76
SECTION 3. POST-ACUTE INPATIENT CARE SERVICES	77
3.1 Participation	77
3.2 Post-acute inpatient service characteristics	81
3.2.1 Stroke specific services	81
3.2.2 Location of service	83
3.2.2 Number of beds and consultant wards rounds	
3.2.4 Staffing numbers	83
3.2.5 Capacity and workload of services	87
3.2.6 Staffing configurations	90
3.2.7 Staff education	90
3.2.7 Multi-disciplinary team (MDT) teams	91
3.2.8 Information and training for stroke survivors and their carers	92
3.2.9 Participation in clinical component of SSNAP	93
3.2.10 Six month reviews	93
3.2.11 Service commissioning	
SECTION 4. OUTPATIENT (CLINIC BASED) SERVICES	94
4.1 Participation	94
4.2 Outpatient service characteristics	96
4.2.1 Stroke specific services	96
4.2.2 Spasticity clinic	97
4.2.3 Location of service	97
4.2.4 Waiting times	97
4.2.5 7-day working	98
4.2.6 Staffing numbers	
4.2.7 Capacity and workload of services	
4.2.8 Staff education	
4.2.9 Multi-disciplinary team (MDT) teams	102
4.2.10 Time limits to service	103
4.2.11 Treatment of patients in care homes	103
4.2.12 Information and training for stroke survivors and their carers.	103
4.2.13 Participation in the clinical component of SSNAP	104
4.2.14 Service commissioning	104

SECTION 5. DOMICILIARY SERVICES	105
5.1 Participation and location of services	108
5.2 Domiciliary service characteristics	109
5.2.1 Stroke specific services	109
5.2.2 Waiting times	112
5.2.3 7-day working	117
5.2.4 Staffing numbers	117
5.2.5 Capacity and workload of services	123
5.2.6 Staffing configurations	127
5.2.7 Staff education	128
5.2.8 Multi-disciplinary team (MDT) teams	129
5.2.9 Time limits to service	131
5.2.10 Re-referral	132
5.2.11 Treatment of patients in care homes	133
5.2.12 Information and training for stroke survivors and their care	
3.2.14 Participation in the clinical component of SSNAP	135
3.2.15 Service commissioning	
SECTION 6. SINGLE DISCIPLINE SERVICES	
6.1 Participation	
6.2 Single discipline service characteristics	
6.2.1 Stroke specific services	
6.2.2 Location of services	
6.2.3 Waiting times	
6.2.4 7-day working	
6.2.5 Staffing numbers	
6.2.6 Capacity and workload of services	
6.2.7 Staff education	
6.2.8 Team meetings	
6.2.9 Time limits to service	
6.2.10 Re-referral	
6.2.11 Treatment of patients in care homes	
6.2.12 Information and training for stroke survivors and their care	
6.2.13 Service commissioning	
SECTION 7. OTHER POST-ACUTE SERVICES	
7.1 Participation	
7.1.2 Location of participating services	
7.2 Other post-acute service characteristics	
7.2.1 Service type	
7.2.2 Stroke specific services	
7.2.3 Location of services	
7.2.4 Waiting times	166

7.2.5 7-day working	168
7.2.6 Staffing numbers	168
7.2.7 Capacity and workload of services	174
7.2.8 Staff education	177
7.2.9 Team meetings	177
7.2.10 Time limits to service	177
7.2.11 Re-referral	178
7.2.12 Treatment of patients in care homes	178
7.2.13 Information and training for stroke survivors and their carers	179
7.2.14 Participation in the clinical component of SSNAP	180
7.2.15 Service commissioning	180
SECTION 8. VOCATIONAL REHABILITATION	181
8.1 Participation	181
8.2 Service characteristics	182
8.2.1 Service location	182
8.2.2 Disciplines responsible for vocational rehabilitation	182
8.2.3 Ages ranges offered vocational rehabilitation	
8.2.4 Types of patients offered vocational rehabilitation	
8.2.5 Number and intensity of interventions	184
8.2.6 Eligibility of patients	184

Appendices

- 1. ICSWP membership
- 2. Audit of post-acute stroke service providers questionnaire
- 3. Participating post-acute stroke services with types of services they carry out (by country and SCN region)
- 4. Non-participating post-acute stroke services (by country and SCN region)
- 5. Services known to SSNAP but not formally identified for audit
- 6. Contact details for case study services

Report prepared by

Mrs Rachael Andrews

SSNAP Post-acute Project Manager, Clinical Effectiveness and Evaluation Unit (CEEu), Royal College of Physicians

Ms Charissa Bhasi MSc

SSNAP Project Co-ordinator, CEEu, Royal College of Physicians

Mrs Alex Hoffman MSc

Stroke Programme Manager, CEEu, Royal College of Physicians

Mrs Rachel Otago BA/LLB

SSNAP Programme Manager, CEEu, Royal College of Physicians

Ms Victoria McCurran MPH

SSNAP Data Analyst, CEEu, Royal College of Physicians

Ms Lizz Paley BA

Acting Stroke Programme Intelligence Manager - Data, CEEu, Royal College of Physicians

Ms Emma Vestesson MSc

SSNAP Data Analyst, CEEu, Royal College of Physicians

Professor Anthony Rudd FRCP CBE

Chair of the Intercollegiate Stroke Working Party, Associate Director for Stroke (CEEu), Consultant Stroke Physician, Guy's and St Thomas' NHS Foundation Trust, London, Professor of Stroke Medicine, Kings College, London, National Clinical Director for Stroke NHS England

Dr Geoffrey Cloud FRCP

Associate Director for Stroke (CEEu), Consultant Stroke Physician, St George's University Hospitals NHS Foundation Trust, London

Supported by

Dr Martin James FRCP

Associate Director for Stroke (CEEu), Consultant Stroke Physician, Royal Devon and Exeter NHS Foundation Trust, Devon

Professor Pippa Tyrrell FRCP

Associate Director for Stroke (CEEu), Senior Lecturer / Honorary Stroke Physician, University of Manchester

Acknowledgements

The Royal College of Physicians stroke programme and the Intercollegiate Stroke Working Party (Appendix 1) thank all who have participated in the piloting and development of Phase 2 of the inaugural post-acute care organisational audit.

The web-based data collection tool was developed by Netsolving Ltd (www.netsolving.com). Thanks are due to the many people who have participated in the SSNAP audit of post-acute stroke service providers.

Foreword

Even with the best acute stroke care, the majority of stroke patients will have problems on discharge from hospital that require the help of health professionals and voluntary organisations. The focus of health service planners in recent years has been on developing acute stroke services and in many parts of the country these are now of world class quality. Conversely longer term support and rehabilitation for people after they've suffered a stroke has lagged behind in terms of developing both an evidence-base and wide-ranging care that meets their needs.

This report provides the first comprehensive information about services that are currently provided to support stroke survivors after the acute phase.

A huge variety of services are commissioned and provided across the country but despite that, the evidence is that they vary enormously in terms of both the type of work they take on and the level of staffing. Provision is very patchy in some areas and in many places the services appear incredibly complex. It must be difficult for professionals to navigate the services, let alone the patients and their carers.

Audit of acute stroke care has proved to be a very powerful way of stimulating improvements in the quality of services. I hope this report of community stroke services will provide useful information for commissioners, providers and patients to enable review of their services and comparison with others.

The most expensive medical and rehabilitation care is poor quality care or no care at all. There is good evidence that high quality rehabilitation can reduce the need for longer term formal and informal support and afford people who suffer stroke the best chance of recovery. So at this time of financial stringency it is vital that good care is provided in the most efficient and effective way. The opportunities to develop new and better ways of working are there, not least through the Vanguard site initiative being run by NHS England.

We hope that this will be the first of many such audits. We thank everyone for their commitment in providing information for what is we think the largest such audit ever conducted in the UK and in particular I want to thank the team at the Royal College of Physicians, led brilliantly by Rachael Andrews whose hard work and persistence has resulted in an amazing piece of work that will I am sure will help improve the lives of many stroke sufferers. Please use these data to improve your post-acute stroke service and let us know your success stories.

Professor Anthony Rudd FRCP CBE

Chair, Intercollegiate Stroke Working Party

Key Findings and Recommendations

Key Finding 1: Participation

The overall participation rate of post-acute stroke services at 80% (604/756) is high — especially given that this is the first time such services have ever been asked to participate in a National Stroke Audit. Rates of participation were similar across the spectrum of post-acute stroke services, with the highest being by Early Supported Discharge (ESD) teams. This willingness by post-acute stroke services to be involved in improving the overall stroke pathway should be acknowledged and congratulated.

Recommendation

Over three quarters (76%) of participating 'core' services (post-acute inpatient, Early Supported Discharge (ESD) and Community Rehabilitation (CRT) are already registered with the Sentinel Stroke National Audit Programme (SSNAP) clinical audit. However, across all service types there is potential for more involvement in SSNAP and we would encourage any service not currently registered and entering data on SSNAP to do so.

Key Finding 2: Swallow screening

Staffing levels for therapy are comparable between hospital acute stroke units and post-acute inpatient services which is reassuring. There are more nurses on duty in acute stroke units however compared to inpatient post-acute beds. This is to be expected and reflects the acuity of patient care in the first few days after stroke. The median number of **stroke trained** nurses on shift in post-acute inpatient services at 10AM is 3 per 10 stroke beds. This is inconsistent, however, with the number of those **trained** in the core stroke nursing competency of swallow screening (median 0 per 10 stroke beds) at 10AM. Nurses not trained in swallow screening cannot be considered stroke trained.

Recommendation

Swallow screening is a core competency of stroke nurse training. This report raises concerns about the quality of stroke training for nursing staff in the inpatient post-acute stroke services and should be reviewed locally as a matter of priority.

Key Finding 3: Multi-disciplinary services

There is variation in how comprehensive multi-disciplinary services are organised across the different settings. The core multi-disciplinary team comprises occupational therapy, physiotherapy and rehabilitation assistants with stroke doctors being peripheral figures in non-inpatient services. Social workers are particularly poorly represented in non-inpatient services.

Recommendation

Patients using post-acute stroke services should have access to a comprehensive multidisciplinary team – including doctors and nurses. All services – not just inpatient based services, require formal links with social care with a named social worker.

Key Finding 4: Access to psychological support

The longest delays in waiting times across services are observed in accessing psychological support – with a median of over 10 weeks delay from referral to treatment (a quarter of services have a waiting time of 150 days or more). Such referrals are made based on need and often in crisis and delays are likely to be associated with considerable patient, family and carer morbidity.

Recommendation

Access to psychological support services should be the same as for physical post-acute care services. All referrals other than Early Supported Discharge (ESD) should be triaged within 14 days of receipt with the potential to deliver responsive and timely treatment on an individualised patient basis.

Key Finding 5: Stroke care outside of stroke specific services

Within post-acute services that are not considered to be 'stroke-specific' (excluding Early Supported Discharge (ESD) teams, Family and Carer Support services and 6 month review providers only), post-acute inpatient care services have the highest stroke patient coverage at 78%.

Recommendation

All services – stroke specific or otherwise which regularly treat stroke patients need to ensure staff maintain their stroke skills so they are able to provide effective and compassionate stroke care. Rehabilitation assistants (unregistered healthcare workers delivering care under supervision) are an important part of a post-acute stroke care services' multi-disciplinary team and require not just supervision but training in stroke care.

Key Finding 6: Waiting times in Early Supported Discharge teams

ESD teams had a single day median delay between referral and triage assessment and treatment. The inter-quartile range (IQR) is reassuringly tight (1-2 days) demonstrating that the ESD teams participating in the audit are set up to be responsive and timely as intended. *Recommendation*

All Early Supported Discharge (ESD) teams should triage and start treatment within 24 hours of acute stroke unit hospital discharge.

Key Finding 7: 7-day working

60% of ESD teams currently provide a service on 5 days or less a week, with only 29% currently delivering a 7 day service.

<u>Recommendation</u>

With the national agenda around 7 day services in the NHS, Early Supported Discharge (ESD) teams should plan to provide services every day of the week.

Key Finding 8: Time limits to services and re-referrals

Limits to on-going receipt of community services are common in clinical practice and implicit in some services such as Early Supported Discharge (ESD) which typically run for 2-6 weeks after discharge.

Recommendation

We recommend that all services have a clear policy for re-referral should there be a clinical need. For example improvements in aphasia can occur many months and years after the index stroke.

Key Finding 9: Information for stroke survivors and carers

Stroke survivors appear to be given information on stroke and local national patient organisations (e.g. Stroke Association) in over 90% of inpatient services. However, information is not consistently being made available across the post-acute setting. <u>Recommendation</u>

Patient information that is relevant and accessible needs to be freely available in all post-acute care settings.

Key Finding 10: Commissioning arrangements of 6 month Reviews

There are still a number of areas - mainly in England, where 6 month reviews are not being performed. Without such outcome data it is difficult for services and their commissioners to judge clinical service improvements and patients are missing out on a vital review of their stroke secondary prevention, stroke recovery and disability management as well as any unmet clinical or social care needs.

Recommendation

All stroke patients should have a 6 month review commissioned. In England this is in accordance with the National Stroke Strategy.

Key Finding 11: Variation in completion of 6 month reviews

6 month reviews are taking place in a number of different types of post-acute stroke services, reflecting a variation in commissioning arrangements.

However, only half of services carrying out these assessments are entering outcome data on the SSNAP clinical audit tool. There is wide variation in this SSNAP clinical entry (31% of family and carer support services compared with 75% of dedicated 6 month review services) suggesting that some services are finding this more difficult than others. Including 6 month outcome data on SSNAP is a fundamental part of the review in order to assess the success of stroke care in terms of changes in disability between hospital discharge and at 6 months after stroke.

Recommendation

We would encourage Clinical Commissioning Groups (CCGs) in England, Local Commissioning Groups (LCGs) in Northern Ireland and Local Health Boards (LHBs) in Wales to ensure that

they commission 6 month reviews and that all 6 month review services are entering data on SSNAP.

Key Finding 12: Vocational rehabilitation

Only 92/599 (15%) of services that participated in the audit were commissioned to deliver vocational rehabilitation. This suggests vocational rehabilitation after stroke is a low commissioning priority within the NHS, leaving many patients with unmet needs around finding their way back to the workplace, education or previous leisure pursuits or pastimes. Recommendation

All stroke patients should have access to vocational rehabilitation where appropriate.

Introduction

This is phase 2 of the post-acute organisational audit being carried out by the Sentinel Stroke National Audit Programme (SSNAP) to look at the organisation of stroke services provided for patients after the acute phase of care. This report describes the methods and results for phase 2 which approached all identified post-acute stroke services for information on their structure and organisation as of **1 April 2015**.

SSNAP Post-acute Organisational Audit

Building on the successes of the SSNAP clinical audit, the Intercollegiate Stroke Working Party (ICSWP) has set out for the first time to audit stroke care organisation after acute stroke unit discharge. In order for the audit to capture as many post-acute stroke services as possible, it was divided into two phases. Phase 1 to approach Clinical Commissioning Groups (CCGs) in England, Local Health Boards (LHBs) in Wales and Local Commissioning Groups (LCGs) in Northern Ireland for information on the post-acute stroke services they commission for stroke survivors within their locality. The results from phase 1 of the audit were made publically available on 8 June 2015 and can be found on the SSNAP Results Portal (www.strokeaudit.org/results). The data from this phase has been used as a platform in Phase 2 for identifying the breadth of services open to stroke survivors in England, Wales and Northern Ireland. Organisational information was collected from each identified post-acute stroke service which is reported here.

The Aims of the SSNAP post-acute organisational audit – Phase 2

- To establish a baseline of current service organisation nationally to compare with processes of care (SSNAP clinical audit) and to monitor changes over time.
- To enable providers to benchmark the quality of the component elements of their service organisation nationally and regionally.
- To provide timely, transparent information to patients, the public and professionals about the quality of stroke care organisation in the post-acute setting locally and nationally.
- To provide commissioners with evidence of the quality of commissioned services and to identify where improvements to services are needed and make recommendations.
- To identify services which are stroke specific compared to broader groups.
- To provide information on the demand and capacity and timeliness of treatment within identified services.

Organisation of the Audit

SSNAP is commissioned by the Healthcare Quality Improvement Partnership (HQIP) and run by the Clinical Effectiveness and Evaluation unit (CEEu) of the Royal College of Physicians, London under the guidance of a multi-disciplinary steering group responsible for the RCP Stroke Programme – the Intercollegiate Stroke Working Party (ICSWP).

Methods

Participating services were identified from Phase 1 and were asked to submit organisational information on each type of service for stroke patients using a web-based questionnaire between 9 April and 29 May 2015 reflecting the service structure as of <u>1 April 2015</u>. Full details are outlined in the methods section.

Results

This section presents a summary of findings of the audit. It consolidates the clinical commentary from the national results section (sections 2-8) of the report. For ease of reading it does not include the full findings which are presented in the tables within the relevant section of this report.

Participation in the audit of post-acute stroke service providers

80% (604/756) of post-acute stroke services participated in the post-acute organisational audit. This willingness by post-acute stroke services to be involved in improving the overall stroke pathway should be acknowledged and congratulated. Rates of participation were similar across the spectrum of post-acute stroke services, with the highest being by Early Supported Discharge (ESD) teams. Such high participation gives a reassuring overview of the service provision at a national level and a credible baseline to focus further service improvements which can be followed in subsequent audits.

Services providing care in the post-acute setting

The audit collected organisational information on 11 types of services within these categories: hospital based services, domiciliary services, single discipline services, and 6 month review and family and carer support teams.

The results of hospital based services in the post-acute setting

Inpatient services

Phase 1 of the Post-acute Organisational Audit identified 194 post-acute inpatient services. During the registration for Phase 2, this was subsequently revised to 157 unique inpatient teams, 116 of which submitted organisational data for Phase 2.

Stroke specialism

Stroke patients are being transferred from hospital based stroke units to a number of different inpatient services. Where stroke care forms a minority of such services' caseloads the appropriateness of this pathway needs to be questioned – particularly with respect to the clinical expertise and on-going experience of stroke care within such units.

Location of inpatient services for stroke patients after the acute phase

Acute hospital inpatient facilities should be considered as stroke units. There is concern from the Intercollegiate Stroke Working Party (ICSWP) that 'step down' beds for stroke patients within hospital introduce an unnecessary transfer of care for the patients. There may be local operational rationale for this but such clinical practice is likely to create unnecessary clinical risk and is inefficient in terms of continuity of care. Stroke units should be geographically defined and ideally all stroke care beds within a hospital should be colocated.

Staffing levels within post-acute inpatient services

Whilst it is reassuring that there is a median number of stroke trained nurses on shift at 10AM of 3 this is inconsistent with the number of those trained in swallow screening (median 0). Swallow screening is a core competency of stroke nurse training and this raises concerns of quality of stroke training for nursing staff in the inpatient post-acute stroke services in the audit. This should be reviewed locally as a priority.

Configuration of staffing disciplines in services

Patients recovering from stroke require access to all the services within the scope of this audit. Given that patients in inpatient post-acute care will have complex health and social care issues it is particularly striking that only 71% of services have access to social work support. This needs to be reviewed locally and service provider agreements reviewed accordingly.

Participation in the clinical component of SSNAP

We hope that those inpatient providers of post-acute services who did not participate in the audit this time will in the meanwhile register with the SSNAP clinical audit.

Outpatient (clinic based) care services

Phase 1 identified 154 outpatient teams. During the registration for Phase 2, this subsequently revised to 81 unique outpatient teams, 50 of which submitted data. Therefore the results for this section cannot be taken as a comprehensive overview of the services stroke patients have access to other than inpatient and domiciliary services. The results below relate to 62 % of outpatient services that participated in Phase 2.

Stroke specialism

Stroke patients make up a variable proportion of total numbers of referrals in the different services described – even in some 'stroke specific' services.

Spasticity clinics

Complex spasticity management is an uncommon but extremely challenging condition. With the advent of more complex proven interventions in the management of spasticity after stroke such clinics are increasingly in demand as part of a portfolio of specialist outpatient stroke services.

Information for stroke patients

The outpatient environment is an ideal opportunity for patients to access patient related information and given the widely available nature of such written materials it is a 'lost opportunity' that such information is not provided in all outpatient settings. This is a priority for services to review locally.

The results of domiciliary based services in the post-acute setting

Domiciliary services (Early Supported Discharge (ESD), Community Rehabilitation Team (CRT) and Domiciliary only).

Phase 1 identified 572 domiciliary services. During the registration for Phase 2, this subsequently revised to 400 unique services, 321 of which submitted organisational data for Phase 2.

Re-referral to services

The ability and ease of re-accessing community services is important after stroke as neurological deficits and disabilities may change (e.g. slow recovery of safe swallow, improvements in aphasia or functional motor recovery – as well as deteriorations such as worsening spasticity). Whilst it may only be appropriate for re-referral to Early Supported Discharge (ESD) services in the context of a new stroke episode, access to community rehabilitation and domiciliary teams is key to management of such clinical changes.

Configuration of staffing disciplines in services

Access to a full multi-disciplinary team is generally lacking in all three types of domiciliary service. Strikingly there is very poor access to nursing as part of Early Supported Discharge teams. Nursing expertise plays a key role in rehabilitation after stroke and especially in the management of common co-morbidities such as incontinence, medicine and pain management. Social work access is also poor. Introduction of joint health and social care budgets may be useful in trying to address this.

The organisation of single discipline services in the post-acute setting

Single discipline services (occupational therapy, physiotherapy, Speech and Language Therapy and Psychological Support)

Phase 1 identified 969 single discipline teams. During the registration for Phase 2, this subsequently revised to 200 unique single discipline teams. In Phase 2 of the audit 89 of these teams submitted organisational data and therefore the results for this section cannot be taken as a comprehensive overview of the individual therapies stroke patients have access to other than inpatient and domiciliary services. The results below relate to 45% of single discipline services that participated in Phase 2.

Waiting times

There is a clear difference between access to single discipline support for a physical health need compared to a psychological one, with waiting times for psychological support being much longer than those for occupational therapy, physiotherapy and speech and language therapy. This situation is not unique to stroke care but stroke is associated with a high incidence of major mood disturbance, depression and cognitive deficits.

Time limits to services

It appears as well as being the most difficult to access, in terms of waiting times, psychological support is the most limited. 54% of services have a maximum length of treatment – mainly by arbitrary number of appointments. This needs more evaluation.

Re-referral to services

Single discipline post-acute stroke services appear reassuringly open to re-referral.

Configuration of staffing disciplines in services

Rehabilitation assistants are being used across all the main single therapies – including clinical psychology. They are a clearly a vital part of the work force delivering post-acute stroke care.

The organisation of other post-acute services in the post-acute setting

Other post-acute services (6 month review providers only and Family and Carer Support Services e.g. Stroke Association)

Phase 1 identified 139 six month review teams. During the registration for Phase 2, this subsequently revised to 43 unique six month review teams, 36 of which submitted organisational data for Phase 2. Furthermore, Phase 1 identified 220 family and carer support services and during, registration for Phase 2, this subsequently reduced to 205 unique family and carer support services, 166 of these which submitted organisational data.

Waiting times

Both 6 month review providers and Family and Carer Support Services appear very responsive, with a median of 7 and 3 days for triage and 8.5 and 3 days for treatment respectively - especially when compared to other outpatient or single therapy providers.

Configuration of staffing disciplines in services

There are some 6 month review services using doctors and nurses but the majority do not have clinicians within the service. It is important then that staff performing 6 month reviews are trained and competent in the clinical aspects of the review including using the SSNAP data set to drive improvement related to secondary stroke prevention and disability measured by the modified Rankin Scale. There is very little clinician involvement in Family Support Services where the emphasis should be on information on how to access clinical services for the purposes of 'signposting' or onward referral of stroke survivors.

Information available to stroke patients

These services are providing the highest rates of patient and carer information in the audit – which is reassuring and appropriate given the advocacy role of such services.

The results for Vocational rehabilitation services

All services that participated in Phase 2 of the audit were asked for information on vocational rehabilitation regardless of service type(s).

Service participation

Of the 599 services which provided vocational rehabilitation information only 92 (15%) services included in the audit were commissioned to deliver vocational rehabilitation. This suggests vocational rehabilitation after stroke is a low commissioning priority within the NHS leaving many patients with unmet needs around finding their way back to the workplace, education or previous leisure pursuits or pastimes.

Service location

Vocational rehabilitation focusses on goals related to returning to work, education or leisure pursuits and this is reflected in the varied location of services. Services need to be flexible to deliver vocational rehabilitation in the most appropriate location for an individual.

Eligibility of patients

The definition of vocational rehabilitation is broad and services providing this are not focussed only on return to work. There needs to be a more detailed research and evaluation of vocational rehabilitation provision for stroke and other related long term neurological conditions to inform future service improvement and cost effectiveness.

Comparison of service characteristics (Results taken from the characteristics of the individual service types within the National Results section of this report)

1. Stroke specific services

Given the research evidence supporting stroke specific Early Supported Discharge (ESD) it is not surprising that over 94% of ESD services are stroke specific.

94% (34/36) of 6 month review providers are also stroke specific as they are commissioned to deliver this stroke patient focussed service. A similar high proportion of the 166 family and carer support services are stroke specific as they are largely provided by stroke specific voluntary sector organisations e.g. The Stroke Association, CONNECT.

2. Waiting times

Early Supported Discharge (ESD) teams have a single day median delay between referral and triage assessment and treatment. The inter-quartile range (IQR) is reassuringly tight (1-2 days) demonstrating that the ESD teams participating in the audit are set up to be responsive and timely as intended. Assessment and treatment in the same clinical episode is also characteristic of ESD teams but not appropriate in other services.

The longest delays are seen in accessing psychological support – with a median of over 10 weeks delay from referral to treatment (a quarter of services have a waiting time of 150 days or more). Such referrals are made based on need and often in crisis and such delays are likely to be associated with considerable patient, family and carer morbidity. This scenario highlights the difference in access to physical health and mental or psychological healthcare treatment seen in other conditions and is an on-going area for service improvement within the NHS. (http://www.centreformentalhealth.org.uk/parity-of-esteem).

3. 7-day working

With the national agenda around 7 day services in the NHS, Early Supported Discharge (ESD) teams in particular need to increase the number of days they work. Given ESD teams are set up to reproduce hospital stroke unit care at home for eligible patients it is surprising that approximately 60% currently provide a service on 5 or less days a week. The 29% of ESD teams that do deliver a 7 day service reflect the equivalent service of inpatient services. 77% of community rehabilitation teams currently provide services on 5 or less days per week – compared to 61% of ESD – which may reflect capacity and respective team size. This re-enforces the need to review service provision locally and appraise whether 'economies of scale' can be made for example by integrated ESD and community rehabilitation teams.

4. Staffing numbers

Post-acute inpatient services

Staffing levels for therapy are comparable between hospital acute stroke units and post-acute inpatient services which is reassuring. There are slightly more physiotherapy and occupational therapists allocated in the post-acute inpatient units reflecting their role in facilitating the rehabilitation process. There are more nurses on duty in acute hospital however, which will reflect the acuity of patient care in the first few days after stroke. There is more psychologist input in the post-acute inpatient beds compared to the acute hospital stroke unit beds – although this is still low at 0.3 whole time equivalent per 10 stroke beds compared to other allied health professions.

Early Supported Discharge (ESD) services

Early Supported Discharge (ESD) teams describe poor access to medical and nursing expertise compared with the other domiciliary services. The low number of doctor whole time equivalent (sessions) associated with ESD is likely to be explained by the fact that entry into ESD requires hospital medical care and assessment of being fit for medical discharge. However, ESD teams do need, as well as usual GP care, prompt access to specialist medical review for patients who are still in the relatively acute stages of their stroke recovery. Rehabilitation assistants (unregistered healthcare workers delivering care under supervision) are an important part of the post-acute stroke care team workforce and require not just supervision but training in stroke care.

Other post-acute stroke services

A wide range of health care professionals are involved with 6 month review and family and carer support services, as well as non-clinical staff. This reflects the wide range of services that are currently providing both 6 month review, and family and carer support services.

5. Capacity and workload of services

Stroke is the commonest cause of severe adult neurological disability and comprises a significant, but not exclusive, element of post-acute care services that participated in the post-acute provider audit. Within post-acute services that are not considered to be 'stroke-specific' (excluding Early Supported Discharge (ESD) teams, Family and Carer Support services and 6 month review providers only), post-acute inpatient care services have the highest stroke patient coverage at 78%.

6. Staffing configurations

There is variation in how comprehensive multi-disciplinary services are organised across the different settings. The core multi-disciplinary team comprises occupational therapy, physiotherapy and rehabilitation assistants with stroke doctors being peripheral figures in non-inpatient services.

Social workers are particularly poorly represented in non-inpatient services.

Patients using post-acute stroke services will require access to Occupational Therapists,
Physiotherapists, Speech and Language Therapists, rehabilitation assistants, Dietitians,
Social Workers, medical care and Psychologists and this should be reviewed locally.

7. Time limits to service

Limits to on-going receipt of community services are common in clinical practice and implicit in some services such as Early Supported Discharge (ESD) which typically run for 2- 6 weeks after discharge.

Many of the services are not in fact limited however and where they are, it is usually by time. Stroke recovery is however often unpredictable and services should have clear policies for re-referral for review of new rehabilitation goals or complex disability management.

8. Staff education and information and training for staff and stroke survivors and their carers

Rehabilitation assistants (unregistered healthcare workers delivering care under supervision) are an important part of the post-acute stroke care team workforce and require not just supervision but training in stroke care and this opportunity is available in 91% (462/510) of services who have at least one rehabilitation assistant.

Stroke survivors appear to be given information on stroke and local and national patient organisations (e.g. Stroke Association) in over 90% of inpatient services. However information is not consistently being made available across the post-acute setting. Information relating to Department of Work and Pensions is being particularly poorly presented. Such information needs to be accessible and actively promoted.

9. Participation in the clinical component of SSNAP Participation in SSNAP clinical

The clinical component of SSNAP continuously collects data on the care received by stroke patients from admission to acute hospital up until 6 months review and outcomes. Over three quarters (76%) of 'core' services that took part in the post-acute stroke service provider audit, and are considered eligible to do so, are already registered with the SSNAP clinical audit. We hope that those services not yet registered will be encouraged to do so. It is essential for 6 month review providers to contribute to the national 6 month review follow-up dataset.

Across all service types there is potential for more involvement in SSNAP and we would encourage those services not currently registered and entering data on SSNAP to do so. It is essential for 6 month review providers to contribute to the national 6 month review follow-up dataset.

10. Review of patients six months after stroke

Location of services delivering six month reviews

There are still a number of areas - mainly in England, where 6 months reviews are not being performed. Without such outcome data it is difficult for services and their commissioners to judge clinical service improvements and patients are missing out on a vital review of their stroke secondary prevention, stroke recovery and disability management as well as any unmet clinical and social care needs.

Service types delivering six month reviews

6 month reviews are taking place in a number of different types of post-acute stroke services, reflecting a variation in commissioning arrangements.

However, only half of services carrying out these reviews are entering outcome data on SSNAP. There is wide variation in the extent to which services submit data on SSNAP (31% of family and carer support services compared with 78% of dedicated 6 month review services) suggesting that some services are finding this more difficult than others. Including 6 month outcome data on SSNAP is a fundamental part of the review in order to assess the success of stroke care in terms of changes in disability between hospital discharge and at 6 months after stroke.

We would encourage Clinical Commissioning Group (CCGs) in England, Local Commissioning Groups (LCGs) in Northern Ireland and Local Health Boards (LCGs) in Wales to review this where they are funding 6 month reviews.

Section 1: Introduction and methodology

Introduction

This is phase 2 of the post-acute organisational audit being carried out by the Sentinel Stroke National Audit Programme (SSNAP) to look at the organisation of stroke services provided for patients after the acute phase of care. Phase 1 of the audit obtained and reported on the commission of post-acute stroke services in England, Wales and Northern Ireland, as of 1 December 2014.

This report describes the methods and results for phase 2.

Sentinel Stroke National Audit Programme (SSNAP)

This is the second report produced as part of the Sentinel Stroke National Audit Programme (SSNAP) Post-acute Organisational Audit. The Clinical Effectiveness and Evaluation Unit in the Care Quality Improvement Department (CQID) of the Royal College of Physicians first conducted the National Sentinel Stroke Audit (NSSA) in 1998, carrying out both clinical and organisational audits for seven rounds between 1998-2012.

SSNAP comprises of two key elements, the SSNAP clinical audit and SSNAP organisational audits. The first element is the SSNAP clinical audit which collects data continuously on all stroke patients admitted to hospital following a stroke. Data collection extends into the community with the potential to follow the patient pathway through bed based intermediate care, domiciliary rehabilitation and up to six months after the initial stroke. It predominantly measures the processes of care but includes some outcomes including mortality and disability (Modified Rankin Scale). The second element is the Acute Organisational Audit which collects data and reports on the structure and organisational of acute stroke services every two years.

SSNAP is now the single source of stroke data for England, Wales and Northern Ireland.

SSNAP Post-acute Organisational Audit

Building on the successes of the SSNAP clinical audit, the Intercollegiate Stroke Working Party (ICSWP) has set out for the first time to audit stroke care organisation after acute stroke unit discharge. In order for the audit to capture as many post-acute stroke services as possible, it was divided into two phases. Phase 1 to approach Clinical Commissioning Groups (CCGs) in England, Local Health Boards (LHBs) in Wales and Local Commissioning Groups (LCGs) in Northern Ireland for information on the post-acute stroke services they commission for stroke survivors within their locality. The results from phase 1 of the audit were made publically available on 8 June 2015 and can be found on the SSNAP Results Portal (www.strokeaudit.org/results). The data from this phase has been used as a platform in Phase 2 for identifying the breadth of services open to stroke survivors in England, Wales and Northern Ireland. Organisational information was collected from each identified post-acute stroke service which is reported here.

The Aims of the SSNAP post-acute organisational audit – Phase 2

- To establish a baseline of current service organisation nationally to compare with processes of care (SSNAP clinical audit) and to monitor changes over time.
- To enable providers to benchmark the quality of the component elements of their service organisation nationally and regionally (e.g. Early Supported Discharge [ESD] teams/community rehabilitation teams [CRTs]).
- To provide timely, transparent information to patients, the public and professionals about the quality of stroke care organisation in the post-acute setting locally and nationally.
- To provide commissioners with evidence of the quality of commissioned services and to identify where improvements to services are needed and make recommendations.
- To identify services which are stroke specific compared to broader groups.
- To provide information on the demand and capacity and timeliness of treatment within identified services.

Organisation of the Audit

SSNAP is commissioned by the Healthcare Quality Improvement Partnership (HQIP) on behalf of NHS England and the Welsh Government as part of the National Clinical Audit and Patient Outcomes Programme (NCAPOP) and run by the Clinical Effectiveness and Evaluation unit (CEEu) of the Royal College of Physicians, London. The audit is guided by a multi-disciplinary steering group responsible for the RCP Stroke Programme – the Intercollegiate Stroke Working Party (ICSWP). Details of membership of the ICSWP can be found in Appendix 1 or www.rcplondon.ac.uk/stroke.

Availability of this report in the public domain

Individual post-acute reports will be made available to participants via the SSNAP webtool. After two weeks, information on all post-acute stroke services, including a Full Results Portfolio which will include results for all data items by named service, will be available to healthcare organisations; this includes NHS England and the Care Quality Commission in England, NHS Wales (Welsh Government), the Department of Health, Social Services and Public Safety in Northern Ireland and Clinical Networks in England. Approximately two months following this it is planned to make all data public, including individual commissioner level reports on the SSNAP results portal (www.strokeaudit.org/results), in line with the transparency agenda and the procedures agreed with the funders.

How to read this report

This report presents national and service level data for many important aspects of the organisation of post-acute stroke services. National results are presented as percentages, and service variation is summarised by the median and inter-quartile range (IQR). Ratios of staffing levels are given per 10 beds for post-acute inpatient services and per 100 stroke patients (annually) for all other service types. This allows for an interpretation more relevant to national standards and for comparison of services of different sizes and capacity. Maps, scattergraphs and histograms are also used to provide visualisation of results and any key findings within the main report are highlighted by the use of a green box.

Denominators

The denominators within the report vary depending on the number of each type of stroke service. To illustrate, denominators can include all services which participated (604) within the national section, the total number of service types (778) (excluding services offering vocational rehabilitation only) and services who offer a particular type of service e.g. Early Supported Discharge (ESD), Psychological Support.

Evidence

No references have been quoted in this report for reasons of space but are summarised in a clear outlined box. All relevant evidence and standards are available in the following:

- Stroke commissioning
 guide https://www.rcplondon.ac.uk/sites/default/files/documents/stroke commissioning guide web.pdf within the National clinical guideline for stroke 4th edition
 (Royal College of Physicians, 2012) http://www.rcplondon.ac.uk/resources/stroke-guidelines
- CCG Outcome Indicator Set (CCG OIS) http://www.england.nhs.uk/ccg-ois/.
- National Stroke Strategy (2014)
 (http://www.dh.gov.uk/20130107105354/http://www.dh.gov.uk/prod-consum-dh/groups/dh-digitalassets/documents/digitalasset/dh-081059.pdf)

Presentation of results

Section 2 describes national figures including the comparison of the characteristics of different services and national results for key aspects of the audit.

Sections 3-8 describe the findings for each service type identified in the audit in the following order:

- post-acute inpatient services (section 3)
- outpatient (clinic based) services (section 4)
- domiciliary teams (section 5)
- single discipline services (section 6)
- other post-acute services (6 month review services and family and carer support services) (section 7)

All services were asked to complete a vocational rehabilitation questionnaire, the results for which can be found in section 8.

Methodology

Scope of Phase 2

756 services were identified as eligible to participate in the audit and the services were identified from the following sources:

- Post-acute stroke services identified by commissioners (Local Health Boards) in Phase 1
- Post-acute stroke services already participating in SSNAP Clinical Audit
- Post-acute stroke services who were identified during registration of Phase 2

This audit reports on 11 types of services for stroke survivors after the acute phase. These are:

Hospital based services (which provide on-going support and treatment within a hospital setting but not at an acute level)

- 1. Post-acute inpatient care (services which provide inpatient rehabilitation)
- 2. Outpatient (clinic based) care

Domiciliary services (those that treat patients at home and enable patients to return home early following inpatient care)

- 3. Early Support Discharge (ESD)
- 4. Community Rehabilitation Team (CRT)
- 5. Domiciliary (not ESD/CRT)

Single discipline services (services that provide a focussed service on one type of therapy or support)

- 6. Occupational Therapy
- 7. Physiotherapy
- 8. Speech and Language Therapy
- 9. Psychological support

Other post-acute service providers (services which provide either 6 month reviews only and organise future treatment and support if necessary and/or family and carer support)

- 10. 6 month review provider only
- 11. Family and carer support services

These 11 types of services include those which are currently eligible to be measured by the clinical component of SSNAP (services 1, 3, 4 and 5) and those which are not but are part of the post-acute care pathway. However all service types may provide 6 month reviews and if so should be submitting 6 month review data to the SSNAP clinical audit.

Inclusion criteria

Services were eligible if they provided post-acute stroke care (care outside of the acute hospital inpatient setting) at any point within the first year following stroke and treat at least 10 stroke patients a year.

Exclusion criteria

Inpatient services included in the 2014 Acute Organisational Audit were excluded.

Information collected

Participating services were asked to submit organisational information on each type of service they provided for stroke survivors, plus whether they offered vocational rehabilitation. The information submitted reflects the service structure as of **1 April 2015**.

Characteristics of the individual service types

- Stroke specific services or generic services
- Locations of service
- Waiting times for the service
- 7-day service working
- Staffing numbers
- Capacity and workload of services
- Staffing configurations
- Staff education
- Multi-disciplinary team (MDT) meetings
- Time limits to services
- Re-referral to services
- Treatment of patients in care homes
- Information and training for stroke survivors and their carers
- Participation in the clinical component of SSNAP
- Service commissioning

Within the 604 participating services, 780 individual types of services were offered (including two services which provided vocational rehabilitation only).

A service could carry out any number of the 11 types of service identified (with Family and carer support service counting as one type of service). For example, a post-acute stroke service identified by a commissioner could carry out post-acute inpatient, Early Supported Discharge (ESD) and community rehabilitation (CRT) services, whereas another service could carry out ESD only, therefore this would be 2 services and 4 service types (the two ESD services being counted individually).

Identified services were contacted about the audit in February 2015, asked to register their participation on the SSNAP webtool and identify audit leads who would be responsible for completing the audit questionnaire.

Data collection

The questionnaire (Appendix 2) was developed and piloted guided by the Intercollegiate Stroke Working Party (Appendix 1).

Data collection was carried out using a web-based questionnaire via a password protected secure website between 9 April and 29 May 2015. Participants were provided with a data definitions and context specific online help. A telephone and email helpdesk was provided

by the SSNAP team at the Royal College of Physicians. High data quality was ensured by built in validations to prevent illogical data being entered.

All data tables throughout this report include the question numbers for all questions (see appendix 2). Once data entry was completed, participating services were given a week to check the accuracy of their data, after which no changes were permitted. The checking week took place between 1-5 June 2015.

Participation in the audit of post-acute stroke service providers

Potentially eligible post-acute teams identified using the sources outlined on page 24, were contacted and asked to register for Phase 2. This included the 716 teams identified in Phase 1. During registration it was found that some teams either did not meet the inclusion criteria, were duplicates of other teams identified or were provided with incorrect contact details. Furthermore, since the Phase 1 data collection (November-December 2014) which is based on services commissioned on 1 December 2014 there had been certain reconfigurations including services that had been discontinued.

By the end of June 2015 it was found that 756 services were identified as eligible to participate in the audit. 613 (81%) registered to participate and 604 (80%) submitted data on the types of services they carried out. Lists of participating services and eligible non-participating services can be found within appendices 3 and 4 of this report respectively.

Data analysis

All data analysis was conducted in Stata 14.

Relationship between the Post-acute Organisational Audit and SSNAP Clinical Audit

The SSNAP clinical audit tracks stroke patient care pathways all the way through to 6 month review and outcome. In order to do this it works with many multi-disciplinary post-acute stroke services that provide data on the care received by their stroke patients during this period. In relation to this Phase 2 audit any of these services, six month review teams and family and carer teams may collect data on six month follow ups. Typically however, only inpatient and domiciliary teams collect data about on-going treatment.

However, the SSNAP team was aware that there were many other post-acute stroke services in existence treating stroke patients following discharge from acute hospital that were going unmeasured and unbenchmarked, such as single discipline teams.

Because the names, locations and types of services that these services carried out were unknown, one of the aims of Phase 1 and Phase 2 of the audit was to identify teams that are eligible to participate in SSNAP clinical. In addition, Phase 1 identified teams that were commissioned to provide six month reviews. With Phase 2 of the audit giving an idea of caseload it is now possible to recruit eligible teams to participate in SSNAP clinical and submit data on the processes of care (and six month reviews).

The identification of these additional services through the post-acute organisational audit has helped increase participation in the clinical component of SSNAP for the two latest reporting quarters.

Section 2. National results

Standards from the Stroke Guidelines (Fourth Edition)

3.7 Transfers of care – general

People who survive stroke will interact with several different services during the subsequent 6 months: general practice, specialist acute stroke services, specialist rehabilitation services, voluntary services, social services, housing and community-based services.

3.7.1 Recommendations

Transfers between different teams and between different organisations should:

Occur at the appropriate time, without delay

For the first time we can now specify the range, proportion and structure of post-acute stroke services within England, Wales and Northern Ireland. This report provides information on the availability and organisation of participating services and includes data on staffing levels, ways of working, locality and access to services. It will complement the SSNAP clinical audit by showing relationships between the care patients are receiving by these services and the information we now have on their organisation.

This section provides a summary of the national results from the SSNAP audit of providers of post-acute stroke services (Phase 2). It aims to give a comprehensive overview of participation and the organisation and availability of post-acute stroke services.

More detailed results for each service type can be found within the relevant section (3-8) in this report. Each data item within these sections is benchmarked against the national average to allow for comparison against similar service types.

2.1 Participation

Services could carry out any number of each service type. A list of participating services and which types of service they carried out and therefore submitting data on can be found in appendix 3.

Table 2.1 presents the number of each service type identified as eligible and which of them participated.

Table 2.1 Participation rate of eligible post-acute stroke services

Types o	Number	National	
		identified	participation
		N=1086	N=778*
Hospita	I based services (which provide on-going support and treatment within a hosp	ital setting bu	t not at an
acute le	evel)		
1.	Post-acute inpatient care	157	116 (73.8%)
2.	Outpatient (clinic based) care	81	50 (61.7%)
Domici	iary services (those that treat patients at home and enable patients to return l	home early fol	lowing
inpatie	nt care)		
3.	Early Supported Discharge (ESD)	161	142 (88.1%)
4.	Community Rehabilitation Team (CRT)	210	166 (79.0%)
5.	Domiciliary (not ESD/CRT)	29	13 (44.8%)
Single o	liscipline services (services that provide a focussed service on one type of there	apy or suppor	t)
6.	Occupational Therapy	44	16 (36.3%)
7.	Physiotherapy	61	28 (45.9%)
8.	Speech and Language Therapy	62	32 (51.6%)
9.	Psychological support	33	13 (39.4%)
Other p	ost-acute service providers (services which provide either 6 month reviews or	nly and organis	se future
treatme	ent and support if necessary and/or family and carer support)		
10.	6 month review provider only	47	36 (76.6%)
11.	Family and Carer Support Services	205	166 (80.8%)
	If Family and Carer Support Service, additionally carries out 6 month rev	riews	29

^{*}This figure excludes the two services which provided a vocational rehabilitation service only.

All services were also asked to complete a short vocational rehabilitation questionnaire. 92 services confirmed they additionally carried out a vocational rehabilitation function, with two of these services carrying out vocational rehabilitation alone.

For the purposes of this report, the two services which provide vocational rehabilitation only will be excluded from the denominator in all sections but the vocational rehabilitation section.

2.1. 2 Summary of participation

By the end of June 2015, 756 post-acute services were identified as being eligible to participate in the audit of post-acute stroke services, 613 services had registered to participate and 604 (80%) had submitted data.

Table 2.2 gives a summary of eligibility and participation for the audit of post-acute stroke service providers per service type and by England, Wales and Northern Ireland.

Table 2.2 Summary of participation by type of services

	Total			England			Wales			Northern Ireland		
Service type	Eligible	Pa	rticipating	Eligible	P	articipating	Eligible	P	articipating	Eligible	Pa	articipating
Total	1086	778	(71.6%)	998	710	(70.8%)	76	56	(73.7%)	12	12	(100.0%)
Hospital Based services (which provide on-going support and treatment within a hospital setting but not at an acute level)												
Post-acute inpatient service	157	116	(73.9%)	138	101	(73.2%)	15	11	(73.3%)	4	4	(100.0%)
Outpatient (clinic based) service	81	50	(61.7%)	69	39	(56.5%)	12	11	(91.7%)	0	0	
Domiciliary services (those that treat pat	ients at hom	e and en	able patients	to return hon	ne early	following inpat	tient care)					
Early Supported Discharge (ESD)	161	142	(88.2%)	155	136	(87.7%)	4	4	(100.0%)	2	2	(100.0%)
Community Rehabilitation Team (CRT)	210	166	(79.0%)	194	154	(79.4%)	10	6	(60.0%)	6	6	(100.0%)
Domiciliary (not ESD/CRT)	29	13	(44.8%)	26	13	(50.0%)	3	0	(0.0%)	0	0	
Single discipline services (services that p	rovide a focu	ssed serv	vice on one ty	pe of therapy	or supp	ort)						
Occupational Therapy	44	16	(36.4%)	40	13	(32.5%)	4	3	(75.0%)	0	0	
Physiotherapy	61	28	(45.9%)	53	21	(39.6%)	8	7	(87.5%)	0	0	
Speech and Language Therapy	62	32	(51.6%)	56	28	(50.0%)	6	4	(66.7%)	0	0	
Psychological support	33	13	(39.4%)	32	19	(59.4%)	1	0	(0.0%)	0	0	
Other post-acute service providers (services which provide either 6 month reviews only and organise future treatment and support if necessary and/or family and carer support)										r support)		
6 month review provider only	47	36	(76.6%)	44	33	(75.0%)	3	3	(100%)	0	0	
Family and carer support	205	166	(81.0%)	159	159	(100.0%)	10	7	(70.0%)	0	0	

Table excludes two services which carried out vocational rehabilitation only

Figures 2.1, 2.2 and 2.3 shows the location of Inpatient teams, Early Supported Discharge teams and Community rehabilitation teams who submitted data for Phase 2 respectively.

Figure 2.1 Locations of participating and non-participating inpatient teams (Phase 2)

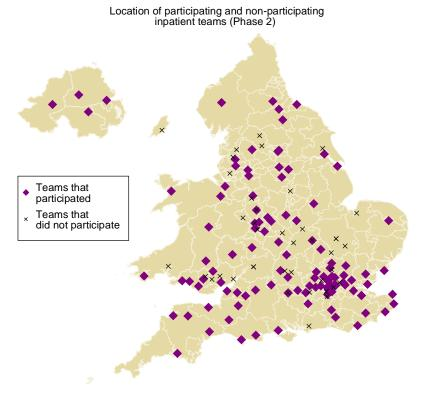


Figure 2.2 Locations of participating and non-participating Early Supported Discharge teams (Phase 2)

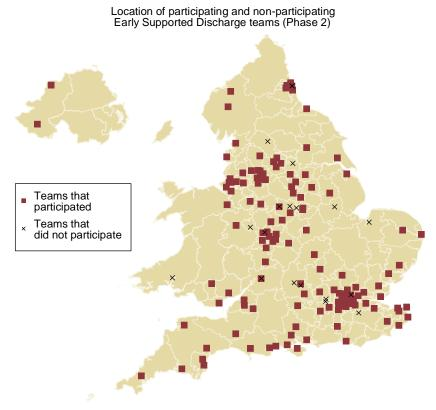


Figure 2.3 Locations of participating and non- participating Community rehabilitation teams (Phase 2)

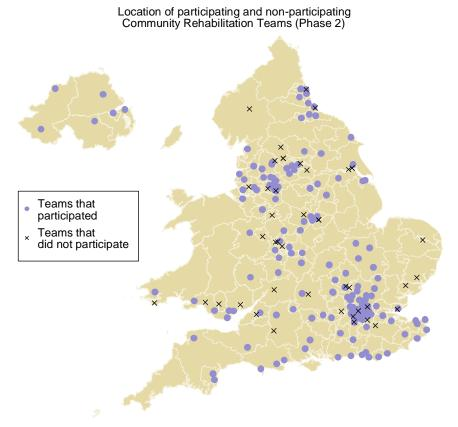
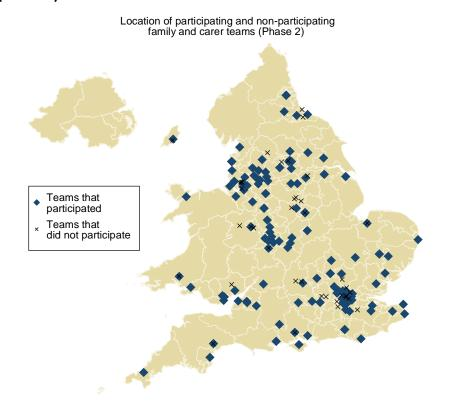


Figure 2.4 Locations of participating and non-participating Family and carer support services (Phase 2)



80% (604/756) of post-acute stroke services participated in the post-acute organisational audit. This willingness by post-acute stroke services to be involved in improving the overall stroke pathway should be acknowledged and congratulated. Rates of participation were similar across the spectrum of post-acute stroke services, with the highest being by Early Supported Discharge (ESD) teams. Such high participation gives a reassuring overview of the service provision at a National level and a credible baseline to focus further service improvements which can be followed in subsequent audits.

2.2 Characteristics of the individual service types

This section summarises the key results for each type of service and compares them where applicable. It includes staffing levels, organisation of types of teams and services, and waiting times for all types of services. It compares what this report has found in terms of the structures of services with the response to the process audit based on patients being seen by these teams (SSNAP clinical audit).

2.2.1 Stroke specific services

Stroke specific services are able to offer stroke survivors access to specialist healthcare services and professionals. The national stroke guideline recommends that services such as Early Supported Discharge (ESD) teams are all stroke specific to ensure that these steps in the patient care pathway are robust and can support stroke survivors to return home as soon as possible. Generic services will treat many patient types and therefore see a greater number of patients.

Of the 778 service types more than half (461 (59%)) were stroke specific. 94% of ESD teams are stroke specific.

Table 2.3 shows the number and proportion of service types which are stroke specific, stroke/neurological specific or generic.

Table 2.3 Proportion of stroke specific services which are stroke specific, stroke and neurology services and generic services.

<i>e,</i>			
Services which are stroke specific (Q1.2)	Stroke Specific	Stroke and Neurology	Generic
(N=778)	(N=461)	(N=150)	(N=167)
National total	461 (59.2%)	150 (19.3%)	167 (21.5%)
Post-acute inpatient care			
(N=116)	42 (36.2%)	28 (24.1%)	46 (39.7%)
Outpatient (clinic based) care			
(N=50)	15 (30.0%)	22 (44.0%)	13 (26.0%)
Early Supported Discharge (ESD)*			
(N=142)	134 (94.4%)	Not asked	8 (5.6%)
Community Rehabilitation Team (CRT)			
(N=166)	63 (38.0%)	55 (33.1%)	48 (28.9%)
Domiciliary (not ESD/CRT)			
(N=13)	1 (7.7%)	1 (7.7%)	11 (84.6%)
Services which are stroke specific (Q1.2)	Stroke Specific	Stroke and Neurology	Generic
(N=778)	(N=461)	(N=150)	(N=167)
Occupational therapy (Single discipline)			
(N=16)	4 (25.0%)	7 (43.8%)	5 (31.3%)
Physiotherapy (Single discipline)			
(N=28)	4 (14.3%)	17 (60.7%)	7 (25.0%)
Speech and Language Therapy (Single discipline)			
(N=32)	4 (12.5%)	8 (25.0%)	20 (62.5%)
Psychological Support			
N=13	4 (30.8%)	6 (46.2%)	3 (23.1%)
6 month review provider only			
(N=36)	34 (94.4%)	1 (2.8%)	1 (2.8%)
Family and Carer Support Services			
(N=166)	156 (94.0%)	5 (3.0%)	5 (3.0%)

^{*} ESD services were only asked if they were stroke specific or generic.

Given the research evidence supporting stroke specific Early Supported Discharge (ESD) it is not surprising that over 94% of ESD services are stroke specific.

94% (34/36) of 6 month review providers are also stroke specific as they are commissioned to deliver this stroke patient focussed service. A similar high proportion of the 166 family and carer support services are stroke specific as they are largely provided by stroke specific voluntary sector organisations e.g. The Stroke Association, CONNECT.

2.2.2 Waiting Times

Data on waiting times was collected about two time periods: the time between discharge or referral and the service first carrying out the initial assessment and the time between discharge or referral and the service starting to treat the patient. These are key indicators as to whether there are any significant delays being experienced in accessing certain types of services.

Assessment/triage reviews offer services the opportunity to review a patient and assess their needs before treatment takes place. Table 2.5 presents the median waiting times for each service type.

Table 2.4 Median waiting times by each service

Median Waiting Times (in days) (Q1.11a	Between discharge/referral	Between discharge/referral
and b)	and assessment/triage	and treatment
N=662**	review	Median (IQR*)
	Median (IQR*)	
Outpatient (clinic based) services		
(N=50)	12 (2-42)	28 (10-46)
Early Supported Discharge (ESD)		
(N=142)	1 (1-2)	1 (1-2)
Community Rehabilitation Team (CRT)		
(N=166)	3 (1-5)	6 (3-14)
Domiciliary (not ESD/CRT)		
(N=13)	12 (1-21)	20 (6-56)
Occupational therapy (Single discipline)		
(N=16)	3 (1 – 17)	10.5 (1 – 29)
Physiotherapy (Single discipline)		
(N=28)	3 (1 – 14)	14 (7 – 35.5)
Speech and Language Therapy (Single		
discipline) (N=32)	7 (1 – 47)	22.5 (8.5 – 55.5)
Psychological support (Single discipline)		
(N=13)	56 (27 – 113)	73 (42 – 150)
6 month review provider only		
(N=36)	7 (3 – 30.5)	8.5 (4 – 138.5)
Family and Carer Support Services		
(N=166)	3 (3 – 3)	3 (3 – 5)

^{*} Inter-Quartile Range

^{**} Post-acute inpatient services were not asked for waiting times

Early Supported Discharge (ESD) teams have a single day median delay between referral and triage assessment and treatment. The inter-quartile range (IQR) is reassuringly tight (1-2 days) demonstrating that the ESD teams participating in the audit are set up to be responsive and timely as intended. Assessment and treatment in the same clinical episode is also characteristic of ESD teams but not appropriate in other services.

The longest delays are seen in accessing psychological support — with a median of over 10 weeks delay from referral to treatment (a quarter of services have a waiting time of 150 days or more). Such referrals are made based on need and often in crisis and such delays are likely to be associated with considerable patient, family and carer morbidity. This scenario highlights the difference in access to physical health and mental or psychological healthcare treatment seen in other conditions and is an on-going area for service improvement within the NHS (http://www.centreformentalhealth.org.uk/parity-of-esteem).

Standard for waiting times

Early Supported Discharge (ESD) teams should triage and treat the next day or within 24 hours of hospital discharge. All other post- acute stroke services should be triaging referrals within 14 days of receipt and offering treatment within 90 days of referral depending on individual patient need.

Figures 2.5 – 2.10 show the national spread of waiting times to assessment/triage review and treatment within the three largest non-inpatient service types, Early Supported Discharge (ESD), community rehabilitation and family and carer support services. Waiting times which fall within the new standard have been highlighted in blue.

Figure 2.5 Early Supported Discharge (ESD) - Waiting times from discharge or referral to assessment/triage review (National spread)

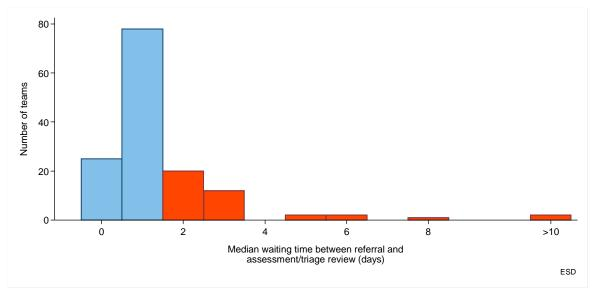


Figure 2.6 Early Supported Discharge (ESD) - Waiting times from discharge or referral to treatment (National spread)

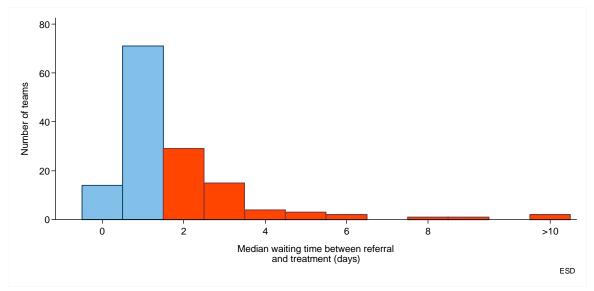


Figure 2.7 Community Rehabilitation Team (CRT) - Waiting times from discharge or referral to assessment/triage review (National spread)

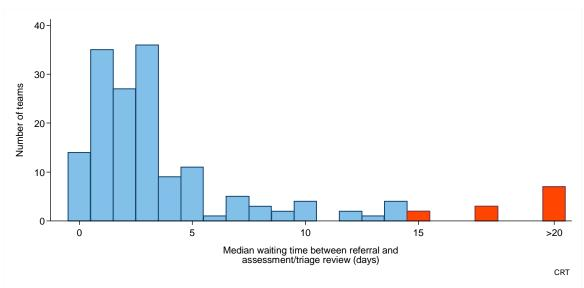


Figure 2.8 Community Rehabilitation Team (CRT) Waiting times from discharge or referral to treatment (National spread)

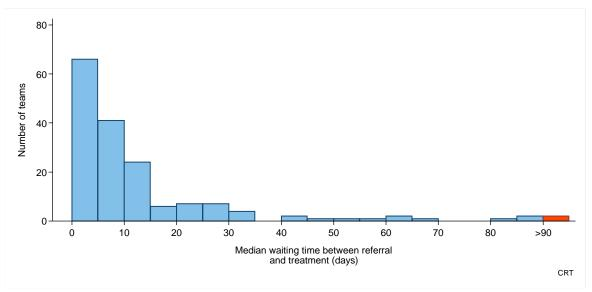


Figure 2.9 Family and Carer Support services - Waiting times from discharge or referral to assessment/triage review (National spread)

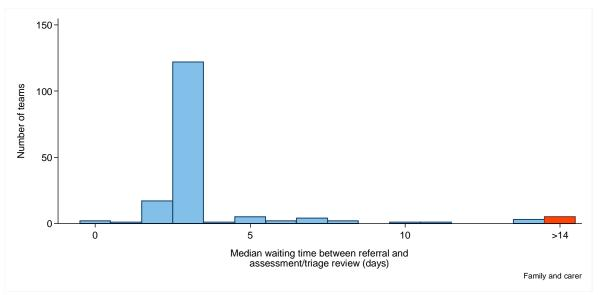


Figure 2.10 Family and Carer Support services - Waiting times from discharge or referral to treatment (National spread)

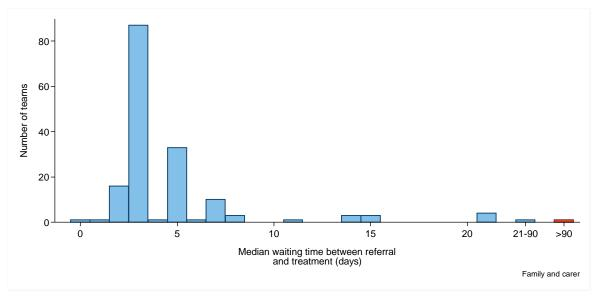
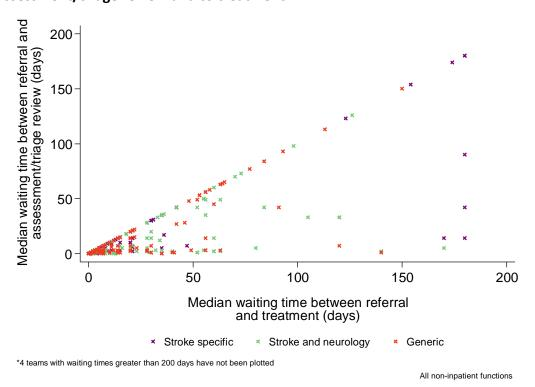


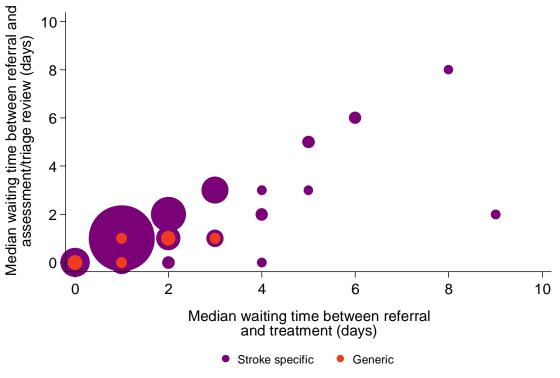
Figure 2.11 shows the relationship between waiting times for assessment/triage reviews and waiting times for treatment for all non-inpatient services.

Figure 2.11 Non-inpatient services (classified according to Stroke Specific, Stroke/Neurological Specific or Generic) – Relationship between waiting times to assessment/triage review and to treatment



Figures 2.12 and 2.13 shows the correlation of median waiting times between assessment/ triage reviews and treatment for Early Supported Discharge (ESD) and community rehabilitation teams (CRT). Because many ESD and community rehabilitation teams had the same waiting time for both assessment/triage review and treatment these been shown as frequency scattergraphs. The bigger the dot the more teams had the same combination of waiting times.

Figure 2.12 Early Supported Discharge (ESD) – Relationship between waiting times from discharge/referral to assessment/triage review and to treatment (classified according to Stroke Specific or Generic)



*2 teams with a median waiting times greater than 10 days have not been plotted

ESD

Figure 2.13 Community Rehabilitation Team (CRT) - Relationship between waiting times from discharge/referral to assessment/triage review and to treatment (classified according to Stroke Specific, Stroke/Neurological Specific or Generic)

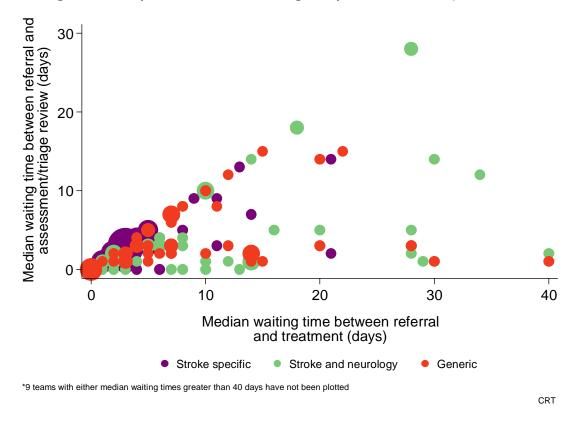


Figure 2.14 shows waiting times for all domiciliary services by service type. The bigger the dot the more of that service type has the same combination of waiting times. Figure 2.14 shows the relationship between waiting times for assessment/triage review and for treatment within outpatient, single discipline and other post-acute services.

Figure 2.14 All domiciliary services (by service type) - Relationship between waiting times from discharge/referral to assessment/triage review and to treatment

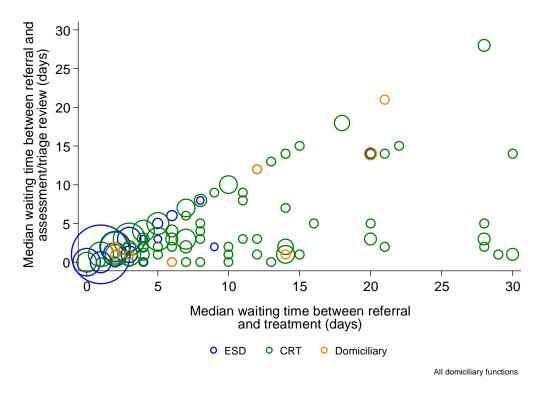
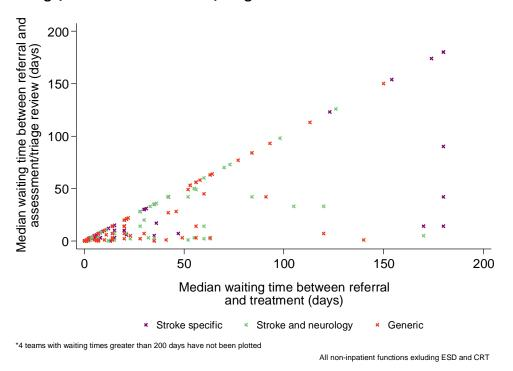


Figure 2.15 Outpatient, single discipline and other post-acute services (by Stroke Specific, Stroke/Neurological Specific or Generic) - Relationship between waiting times from discharge/referral to assessment/triage review and to treatment



45

Figure 2.16 presents the relationship between waiting times from discharge/referral to assessment/triage reviews and to treatment for all non-inpatient services, within a 30 day period in order to show in more detail the more frequent waiting times. The bigger the dot the more services had the same combination of waiting times.

Figure 2.16 All non-inpatient services (by Stroke Specific, Stroke/neurological specific or Generic) - Relationship between waiting times for assessment/triage review and for treatment with 30 days

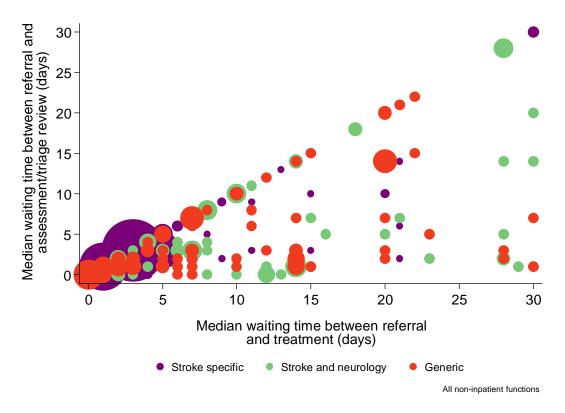


Figure 2.16 illustrates that broadly stroke specific services appear to have the shortest waiting time from referral to triage assessment and treatment – although there are clear variations. This can be largely explained by the number of stroke specific ESD teams in the audit.

2.2.3. 7-day working

With more healthcare services being required to cover more days in the week, all non-inpatient services were asked the number of days per week their service was accessible to stroke patients. The results show that 7 day working is still in the minority with only 16% of (109) services working 6 or 7 days a week. 541 (82%) services are available at least 5 days a week. It was assumed that post-acute inpatient care services would be available 7 days a week.

Table 2.5 Number of days per week service is available

Number of days open per week (Q1.4)	<5 days per	5 days per	6 days per	7 days per
N=662	week	week	week	week
Outpatient (clinic based) services				
(N=50)	16 (32.0%)	33 (66.0%)	0 (0.0%)	1 (2.0%)
Early Supported Discharge (ESD)				
(N=142)	2 (1.4%)	84 (59.2%)	15 (10.6%)	41 (28.9%)
Community Rehabilitation Team (CRT)				
(N=166)	5 (3.0%)	123 (74.1%)	4 (2.4%)	34 (20.5%)
Domiciliary (not ESD/CRT)				
(N=13)	0 (0.0%)	5 (38.5%)	1 (7.7%)	7 (53.8%)
Occupational therapy (Single discipline)				
(N=16)	1 (6.3%)	13 (81.3%)	0 (0.0%)	2 (12.5%)
Physiotherapy (Single discipline)				
(N=28)	5 (17.9%)	21 (75.0%)	0 (0.0%)	2 (7.1%)
Speech and Language Therapy (Single				
discipline) (N=32)	7 (21.9%)	25 (78.1%)	0 (0.0%)	0 (0.0%)
Psychological support (Single discipline)				
(N=13)	6 (46.2%)	7 (53.8%)	0 (0.0%)	0 (0.0%)
6 month review provider				
(N=36)	10 (27.8%)	24 (66.7%)	1 (2.8%)	1 (2.8%)
Family and Carer Support Services				
(N=166)	69 (41.6%)	97 (58.4%)	0 (0.0%)	0 (0.0%)

With the national agenda around 7 day services in the NHS, Early Supported Discharge (ESD) teams in particular need to increase the number of days they work. Given ESD teams are set up to reproduce hospital stroke unit care at home for eligible patients it is surprising that approximately 60% currently provide a service on 5 or less days a week. The 29% of ESD teams that do deliver a 7 day service reflect the equivalent service of inpatient services. 77% of community rehabilitation teams currently provide services on 5 or less days per week – compared to 61% of ESD – which may reflect capacity and respective team size. This reenforces the need to review service provision locally and appraise whether 'economies of scale' can be made for example by integrated ESD and community rehabilitation teams.

2.2.4 Staffing numbers

The multi-disciplinary team for stroke includes a wide variety of disciplines. In this audit we focussed on nurses, therapists, social workers and rehabilitation assistants and the median staffing levels for these disciplines are shown below.

Tables 2.6-2.11 summarises the Whole time equivalent (WTE) which staff disciplines to within each service type. Staffing levels have been given per 10 stroke beds within post-acute inpatient services and per 100 stroke patients (referred in the last 12 calendar months) within non-inpatient services to allow for more relevant interpretation and comparison with services of different sizes.

Table 2.6 Post-acute inpatient services WTE per 10 stroke beds

	Post-acute inpatient care staffing level (WTE) per 10 stroke beds							
Access to staff (WTE per 10 stroke beds) (Q1.7, 1.12.2, 1.13 & 1.16)	Registered nurse	Occupational Therapy	Physiotherapy	Speech & Language Therapy	Psychologist	Dietitian	Social Worker	Rehabilitation Assistant
WTE per 10 stroke beds Median (IQR)	7.1 (5.1-10.6)	1.3 (0.9-1.7)	1.5 (1.0-2.2)	0.5 (0.3-0.9)	0.3 (0.1-0.6)	0.2 (0.1-0.5)	0.5 (0.3-0.8)	1.4 (0.9-2.6)

This compares to the inpatient hospital care staffing Whole time equivalent (WTE) seen in the 2014 organisational audit:

Table 2.7 Acute organisational audit 2014 staffing levels (per 10 stroke beds)

Acute hospital stroke unit organisational audit 2014 staffing levels (WTE) per 10 stroke beds								
Staffing levels in acute hospital stroke units (WTE) per 10 stroke beds	Registered nurse (Weekdays)	Occupational Therapy	Physiotherapy	Speech and Language Therapy	Psychologist	Dietitian		
Median(IQR)	9.2 (7.6-10.9)	1.1 (0.8-1.5)	1.3 (1.1-1.6)	0.5 (0.3-0.8)	0.0 (0.0-0.2)	0.2 (0.1-0.3)		

The medical cover that was available to stroke patients can be found within the post-acute inpatient section 3 of this report.

Staffing levels for therapy are comparable between hospital acute stroke units and post-acute inpatient services which is reassuring. There are slightly more physiotherapy and occupational therapists allocated in the post-acute inpatient units reflecting their role in facilitating the rehabilitation process. There are more nurses on duty in acute hospitals however, which will reflect the acuity of patient care in the first few days after stroke.

There is more psychologist input in the post-acute inpatient beds compared to the acute hospital stroke unit beds – although this is still low at 0.3 WTE per 10 stroke beds compared to other allied health professions.

Table 2.8 Outpatient (clinic based) services

	Staffing levels (WTE) per 100 stroke patients (referred within the last 12 months)										
Access to staff	f (WTE per	Registered	Doctor	Occupational	Physiotherapy	Speech and	Psychologist	Dietitian	Social	Rehabilitation	Family and
100 stroke pat	tients)	nurse		Therapy		Language			Worker	Assistant	Carer Support
(Q1.10, Q1.7)						Therapy					Worker
Outpatient	Median	1.0	0.7	1.4	2.2	0.6	0.5	0.7	0.4	1.6	0.9
	IQR	(0.4 - 2.5)	(0.1-1.3)	(0.4 - 2.1)	(1.0 - 3.4)	(0.3 - 0.7)	(0.2 - 0.7)	(0.3 - 2.1)	(0.4 - 0.4)	(0.8 - 3.6)	(0.5 - 1.1)

Table 2.9 Domiciliary services

	Staffing levels (WTE) per 100 stroke patients (referred within the last 12 months)									
Access to staff (WTE per	Registered	Doctor	Occupational	Physiotherapy	Speech and	Psychologist	Dietitian	Social	Rehabilitation	Family and
100 stroke patients)	nurse		Therapy		Language			Worker	Assistant	Carer Support
(Q1.10, Q1.7)					Therapy					Worker
	Median	Median	Median	Median	Median	Median	Median	Median	Median	Median
	(IQR)	(IQR)	(IQR)	(IQR)	(IQR)	(IQR)	(IQR)	(IQR)	(IQR)	(IQR)
Early Supported	0.6	0.1	1.0	1.2	0.5	0.3	0.2	0.8	1.6	0.8
Discharge (ESD)	(0.3 - 0.9)	(0.0-0.2)	(0.7 - 1.7)	(0.8 - 1.7)	(0.3 - 0.9)	(0.2 - 0.7)	(0.1 - 0.4)	(0.5 - 1.0)	(1.0 - 2.5)	(0.5 - 1.1)
Community	0.7	0.5	1.3	1.6	0.7	0.3	0.3	0.5	1.6	0.5
Rehabilitation Team	(0.3 - 6.2)	(0.1- 1.3)	(0.7 - 3.4)	(0.8 - 4.9)	(0.4 - 1.6)	(0.1 - 0.7)	(0.1 - 0.8)	(0.3 - 1.9)	(1.0 - 3.7)	(0.4 - 0.8)
Domiciliary (not	0.9	0.4	4.8	3.4	0.7	0.2	0.6	1.9	3.7	0.9
ESD/CRT)	(0.9 - 2.6)	(0.1- 0.6)	(1.1 - 8.8)	(1.4 - 10.8)	(0.5 - 0.9)	(0.1 - 0.9)	(0.3 - 0.9)	(0.4 - 5.1)	(1.8 - 10.1)	(0.9 - 0.9)

Early Supported Discharge (ESD) teams describe poor access to medical and nursing expertise compared with the other domiciliary services. The low number of doctor WTE (sessions) associated with ESD is likely to be explained by the fact that entry into ESD requires hospital medical care and assessment of being fit for medical discharge. However, ESD teams do need, as well as usual GP care, prompt access to specialist medical review for patients who are still in the relatively acute stages of their stroke recovery.

Rehabilitation assistants (unregistered healthcare workers delivering care under supervision) are an important part of the post-acute stroke care team workforce and require not just supervision but training in stroke care.

Table 2.10 Staffing levels of Single discipline services

	Staffing levels (WTE) per 100 stroke patients (referred within the last 12 months)									
Access to staff (WTE per	Registered	Doctor	Occupational	Physiotherapy	Speech and	Psychologist	Dietitian	Social	Rehabilitation	Family and
100 stroke patients in	nurse		Therapy		Language			Worker	Assistant	Carer Support
last 12 calendar months)					Therapy					Worker
(Q1.10, Q1.7)	Median	Median	Median	Median	Median	Median	Median	Median	Median	Median
	(IQR)	(IQR)	(IQR)	(IQR)	(IQR)	(IQR)	(IQR)	(IQR)	(IQR)	(IQR)
Occupational therapy			1.4						1.0	
(Single Disc.)			(0.9 - 3.4)						(0.5 - 2.2)	
Physiotherapy				2.6					1.1	
(Single Disc.)				(1.2 - 7.1)					(0.5 - 3)	
Speech and Language					1.5				0.7	
Therapy (Single Disc.)					(0.9 - 2.7)				(0.3 - 1.1)	
Psychological support						1.4			1.1	
(Single Disc.)						(0.8 - 2.2)			(0.4 - 1.7)	

Table 2.11 Other post-acute services

	Staffing levels (WTE) per 100 stroke patients (referred within the last 12 months)									
Access to staff (WTE per	Registered	Doctor	Occupational	Physiotherapy	Speech and	Psychologist	Dietitian	Social	Rehabilitation	Family and
100 stroke patients in	nurse		Therapy		Language			Worker	Assistant	Carer Support
last 12 calendar months)					Therapy					Worker
(Q1.10, Q1.7)	Median	Median	Median	Median	Median	Median	Median	Median	Median	Median
	(IQR)	(IQR)	(IQR)	(IQR)	(IQR)	(IQR)	(IQR)	(IQR)	(IQR)	(IQR)
6 month review provider	0.3	0.4	0.3	0.2	0.2	0.2	0.5	0.4	0.7	0.5
only	(0.2 - 0.6)	(0.1- 0.8)	(0.1 - 0.5)	(0.1 - 0.6)	(0 - 0.8)	(0.1 - 0.4)	(0.4 - 1.4)	(0.3 - 2.6)	(0.3 - 0.8)	(0.3 - 0.9)
Family and Carer	0.3	0.4	0.3	0.2	0.2	0.2	0.5	0.4	0.7	0.5
Support Services	(0.2 - 0.6)	(0.1- 0.8)	(0.1 - 0.5)	(0.1 - 0.6)	(0 - 0.8)	(0.1 - 0.4)	(0.4 - 1.4)	(0.3 - 2.6)	(0.3 - 0.8)	(0.3 - 0.9)

A wide range of health care professionals are involved with 6 month review and family and carer support services, as well as non-clinical staff. This reflects the wide range of services that are currently providing both 6 month review, and family and carer support services.

2.2.5 Capacity and workload of services

Each type of service was asked the number of stroke patients treated in the previous 7 calendar days. To see the variation in workload services were also asked for the total number of patients referred between 1 April 2014- 31 March 2015 and include:

- (a) Referrals from all diagnostic groups and
- (b) Referrals for stroke patients only

This excludes patients referred more than once in the same year. This variation may depend on the size of the team and therefore comparisons of caseload and staffing levels are displayed graphically to illustrate the relationship between the two (figures 2.17-2.20).

Table 2.12 Capacity of service types

	Treatment		Referral	
The capacity of services (Q1.4, 1.5	Number of stroke	Number of <u>all</u>	Number of stroke	Median
& 1.6 Inpatient and Q1.6, 1.7 & 1.8	patients <u>treated</u>	patient referrals in	patient referrals in	percentage of
Other)	in last 7 calendar	last 12 calendar	last 12 calendar	total referrals
(N=778)	days	months	months	that were stroke
	Median (IQR*)	Median (IQR*)	Median (IQR*)	(%)
Post-acute inpatient care				
(N=116)	9 (4-16.5)	178.5 (86-315)	76 (37.7-145.5)	77.6%
Outpatient (clinic based) services				
(N=50)	10.5 (5 - 21)	357.5 (190 - 735)	86.5 (48 - 182)	24.8%
Early Supported Discharge (ESD)				
(N=142)	15 (7 - 27)	153.5 (95 - 291)	138.5 (85 - 220)	100.0%
Community Rehabilitation Team				
(CRT) (N=166)	20.5 (8 - 34)	438 (202 - 859)	138 (70 - 235)	42.6%
Domiciliary (not ESD/CRT)				
(N=13)	3 (3 - 6)	876 (346 - 1557)	59 (36 - 106)	14.0%
Occupational therapy				
(Single discipline) (N=16)	7.5 (1.5 - 11.5)	297.5 (151 - 383.5)	90.5 (42 - 111.5)	28.1%
Physiotherapy				
(Single discipline) (N=28)	8 (4 - 11.5)	301.5 (175.5 - 742.5)	58.5 (40.5 - 105.5)	24.7%
Speech and Language Therapy				
(Single discipline) (N=32)	7.5 (4 - 15)	416 (275.5 - 732)	130.5 (68 - 190.5)	28.1%
Psychological support				
(Single discipline) (N=13)	4 (2 - 6)	140 (90 - 360)	64 (36 - 122)	40.0%
6 month review provider				
(N=36)	7 (4.5 - 16)	274 (144.5 - 583)	268 (144.5 - 501)	100.0%
Family and Carer Support Services				
(N=166)	21.5 (10 - 49)	185.5 (90 - 364)	175 (90 - 356)	100.0%

^{*} Inter-Quartile Range

Stroke is the commonest cause of severe adult neurological disability and comprises a significant, but not exclusive, element of post-acute care services that participated in the post-acute provider audit. Within post-acute services that are not considered to be 'stroke-specific' (excluding Early Supported Discharge (ESD) teams, Family and Carer Support services and 6 month review providers only), post-acute inpatient care services have the highest stroke patient coverage at 78%.

2.2.5.1 Relationship between the total number of referrals and staffing numbers

The results in this section display the comparison of workload with the total number of staff for each type of service separately.

Figures 2.17 – 2.20 show the correlation between total patient referrals within the following service types, post-acute inpatient, Early Supported Discharge (ESD), community rehabilitation and family and carer support services and the total Whole time equivalent (WTE) of staff within each service.

Figure 2.17 Post-acute inpatient services - Relationship between total referrals and total WTE of staff

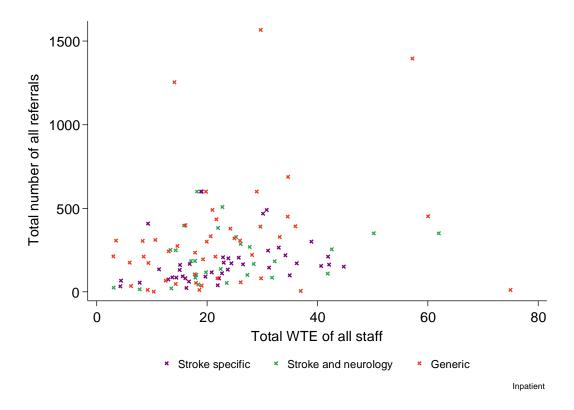


Figure 2.18 Early Supported Discharge (ESD) - Relationship between total referrals and total WTE of staff

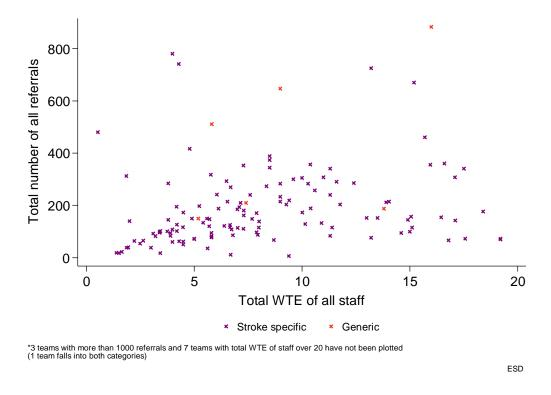
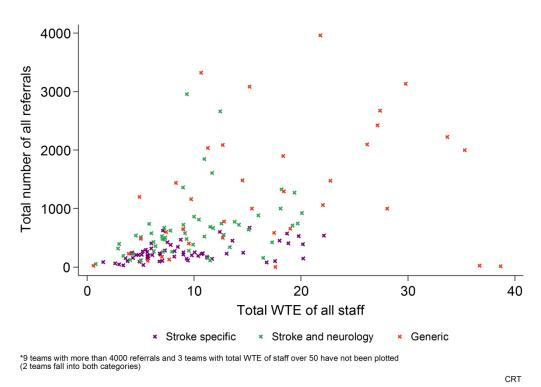
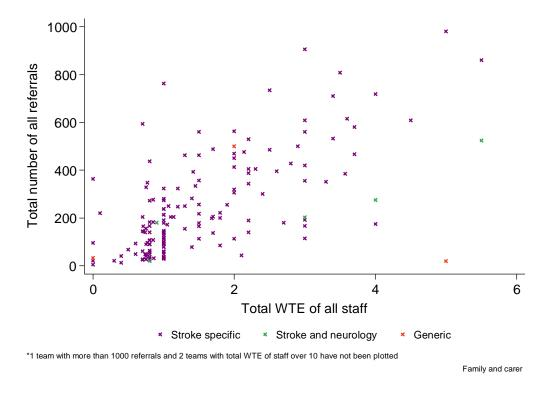


Figure 2.19 Community Rehabilitation Team (CRT) - Relationship between total referrals and total WTE of staff



54

Figure 2.20 Family and Carer Support services - Relationship between total referrals and total WTE of staff



There are many reasons why some services will see more patients than others. Reasons may include the complexity of the patients' needs that they are seeing or the staffing levels they have within the service enabling them to have a higher service capacity than other services.

Figures 2.21-2.24 show the national spread of number of patients treated in the 7 days preceding the audit date (1 April 2015). A ratio of this has been given by 100 stroke patient referrals in the last 12 calendar months to enable comparison of services of different sizes and capacity. These figures give an indication of turnover of patients throughout the year.

Figure 2.21 Post-acute inpatient services - National spread of patients treated in the last 7 days per 100 stroke patient referrals

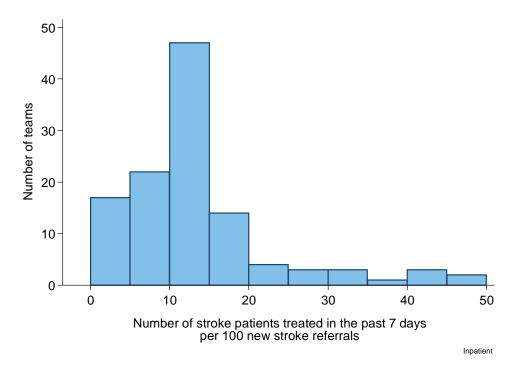


Figure 2.22 Early Supported Discharge (ESD) - National spread of patients treated in the last 7 days per 100 stroke patient referrals

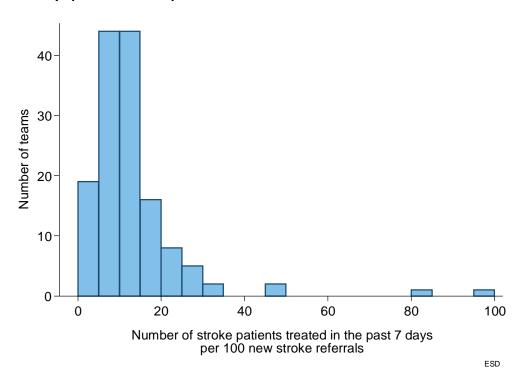


Figure 2.23 Community Rehabilitation Team (CRT) - National spread of patients treated in the last 7 days per 100 stroke patient referrals

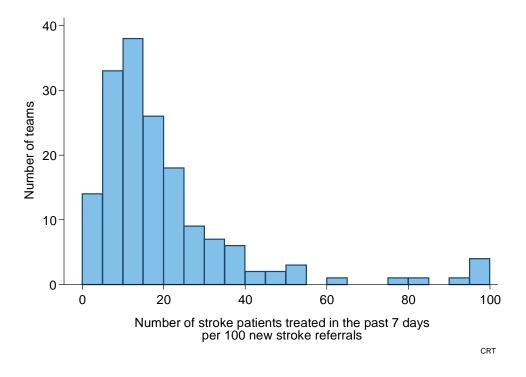
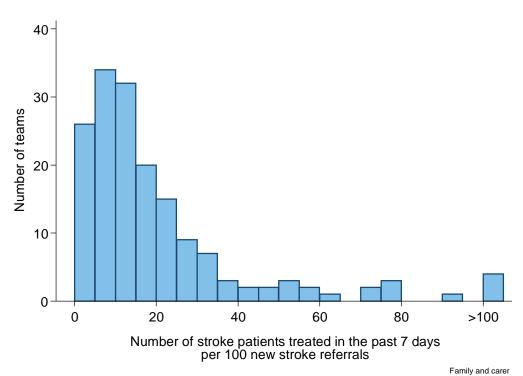


Figure 2.24 Family and Carer Support services - National spread of patients treated in the last 7 days per 100 stroke patient referrals



57

2.2.6 Staffing configurations

The 2014 Acute Organisational Audit SSNAP reported on the composite of disciplines within Early Supported Discharge (ESD) and Community Rehabilitation Teams (CRT). Ensuring that stroke patients have access to key staffing disciplines within a service can determine that service's ability to treat and support stroke patients as effectively as possible.

Tables 2.13, 2.14 and 2.15 give the staffing composite for post-acute inpatient, Early Supported Discharge and Community Rehabilitation teams. They show how many of each type of service has what is considered to be the 'core' staffing disciplines (Occupational Therapist, Physiotherapist and rehabilitation assistant) and then those core staff plus at least one of each of the additional staffing disciplines listed.

Nearly all three service types are able to give access to the core staffing disciplines, with the lowest being ESD services at 93%. The next most frequent combination of staff is the core staffing disciplines with a Speech and Language Therapist. Combinations for all other disciplines within post-acute inpatient service are consistently over 50%, with dietitian in the mid 80's. Whereas, within ESD and community rehabilitation teams combinations for all other disciplines are all below half.

Table 2.13 Post-acute inpatient service staffing configurations

Professional group included in post-acute inpatient staffing	Total number of services
access:	within this composite
	N= 116
Occupational therapist, Physiotherapist and rehabilitation	114 (98.3%)
assistant (core disciplines)	
Speech and Language therapist plus core	105 (90.5%)
a dietitian plus core	98 (84.5%)
a Social worker plus core	81 (69.8%)
any or all of orthotics, orthoptics and podiatry plus core	79 (68.1%)
a stroke doctor plus core	69 (59.5%)
a Psychologist plus core	59 (50.9%)

Table 2.14 Early Supported Discharge (ESD) service staffing configurations

Professional group included in Early Supported Discharge	Total number of services		
teams:	within this composite		
	N=142		
Occupational therapist, Physiotherapist and rehabilitation	132 (93.0%)		
assistant (core discipline)			
a Speech and Language therapist plus core	129 (90.8%)		
a Psychologist plus core	60 (42.3%)		
a dietitian plus core	43 (30.3%)		
a doctor plus core	26 (18.3%)		
any or all of orthotics, orthoptics and podiatry plus core	26 (18.3%)		
a Social worker plus core	15 (10.6%)		

Table 2.15 Community Rehabilitation (CRT) service staffing configurations

Professional group included in community rehabilitation	Total number of services	
teams:	within this composite	
	N= 166	
Occupational therapist, Physiotherapist and rehabilitation	157 (94.6%)	
assistant (core disciplines)		
a Speech and Language therapist plus core	118 (71.1%)	
a Psychologist plus core	73 (44.0%)	
a dietitian plus core	55 (33.1%)	
any or all of orthotics, orthoptics and podiatry plus core	25 (15.1%)	
a Social worker plus core	23 (13.9%)	
a doctor plus core	13 (7.8%)	

There is variation in how comprehensive multi-disciplinary services are organised across the different settings. The core multi-disciplinary team comprises occupational therapy, physiotherapy and rehabilitation assistants with stroke doctors being peripheral figures in non-inpatient services.

 $Social\ workers\ are\ particularly\ poorly\ represented\ in\ non-inpatient\ services.$

Patients using post-acute stroke services will require access to Occupational therapists, physiotherapists, speech and language therapist, rehabilitation assistants, dietitians, social workers, medical care and psychologists and this should be reviewed locally.

2.2.7 Time limits to services

It is common practice to specify the maximum duration for which treatment will continue and this may be appropriate. Overall, of the types of service asked, just under half (42%) had a time limit to their service. 93% of those which did measured this limit by duration (months). The remainder specified a limit by number of appointments.

Table 2.16 Time limits for services

Time limit to service types (Q1.16)	Is there a time	If time limited	If time limited
N=662*	limit to this	measured by	measured by
	service	duration (months)	appointments
	N=275	N=256	N=19
Outpatient (clinic based) services			
(N=50)	5 (10.0%)	3 (60.0%)	2 (40.0%)
Early Supported Discharge (ESD)			
(N=142)	117 (82.4%)	112 (95.7%)	5 (4.3%)
Community Rehabilitation Team (CRT)			
(N=166)	65 (39.2%)	61 (93.8%)	4 (6.2%)
Domiciliary (not ESD/CRT)			
(N=13)	8 (61.5%)	7 (87.5%)	1 (12.5%)
Occupational therapy (Single discipline)			
(N=16)	3 (18.8%)	3 (100.0%)	0 (0.0%)
Physiotherapy (Single discipline)			
(N=28)	3 (10.7%)	3 (100.0%)	0 (0.0%)
Speech and Language Therapy (Single discipline)			
(N=32)	4 (12.5%)	3 (75.0%)	1 (25.0%)
Psychological support (Single discipline)			
(N=13)	7 (53.8%)	2 (28.6%)	5 (71.4%)
6 month review provider only			
(N=36)	18 (50.0%)	17 (94.4%)	1 (5.6%)
Family and Carer Support Services			
(N=166)	45 (27.1%)	45 (100.0%)	0 (0.0%)

^{*}Only non-inpatient services were asked about time limits to services.

Information on the range of time periods which services measured their time limit by duration (months) can be found in table 2.17.1.

Table 2.16.1 Time limits to service by duration within service types

By duration (Q1.16) N =256	1-3 months	4-6 months	7-12 months	>12 months
Outpatient (N=3)	2 (66.7%)	1 (33.3%)	-	-
Early Supported Discharge (ESD) (N=112)	105 (93.8%)	4 (3.6%)	1 (0.9%)	2 (1.8%)
Community Rehabilitation Team (CRT) (N=61)	39 (63.9%)	13 (21.3%)	3 (4.9%)	6 (9.8%)
Domiciliary (not ESD/CRT) (N=7)	6 (85.7%)	1 (14.3%)	0 (0.0%)	0 (0.0%)

Of the single discipline teams with a time limit to their service (occupational therapy, physiotherapy, speech and language therapy and psychological support) all but two had a time limit of 1-3 months. The two single discipline services that had a time limit of more than 12 months were a physiotherapy service and psychological support service.

By duration (Q1.16) N =256	1-3 months	4-6 months	7-12 months	>12 months
6 month review provider only (N=17)	1 (5.9%)	3 (17.6%)	6 (35.3%)	7 (41.2%)
Family and Carer Support Services (N=45)	2 (4.4%)	1 (2.2%)	30 (66.7%)	12 (26.7%)

Only 19 services (7%) limited their service by number of appointments. For over half of these (58%) the limit was between 6-10 appointments.

Limits to on-going receipt of community services are common in clinical practice and implicit in some services such as Early Supported Discharge (ESD) which typically run for 2-6 weeks after discharge.

Many of the services are not in fact limited however and where they are, it is usually by time. Stroke recovery is however often unpredictable and services should have clear policies for rereferral for review of new rehabilitation goals or complex disability management.

2.2.8 Treatment of patients in care homes

Phase 1 of this audit published in June 2015, reported that only 33% of service types treated patients based within care homes. The results shown in table 2.18 from Phase 2 are reported to be a lot higher. We are unable to say whether this is due to a change in policy following the recommendations made within Phase 1 report or if the data submitted for Phase 1 of the audit was incorrect. However there still remain 14% of outpatient and domiciliary services still not treating patients in care homes.

Table 2.17 Types of services treating patients in care homes

Treatment of patients within care homes (Q1.12) N=662	National
Outpatient (clinic based) (N=50)	41 (82%)
Early Supported Discharge (ESD) (N=142)	129 (91%)
Community Rehabilitation Team (CRT) (N=166)	158 (95%)
Domiciliary (not ESD/CRT) (N=13)	11 (85%)
Occupational therapy (Single discipline) (N=16)	13 (81%)
Physiotherapy (Single discipline) (N=28)	20 (71%)
Speech and Language Therapy (Single discipline) (N=32)	28 (88%)
Psychological support (Single discipline) (N=13)	11 (85%)
6 month review only (N=36)	33 (92%)
Family and Carer Support Services (N=166)	123 (74%)

2.2.9 Staff education and information and training for stroke survivors and their carers

2.2.9.1 Staff education

The opportunity for staff to attend regular internal and external training allows them to maintain their knowledge on how best to treat and care for stroke patients. This is particularly important for nurses, therapists and rehabilitation assistants who will often be responsible for the care of stroke patients on a day to day basis within most types of service.

Table 2.18 presents how many post-acute service types provide their nurses, therapists and rehabilitation assistants with the training opportunities. Please note the denominator given is out of how many of that service type had access to at least one of that staffing discipline.

Information is provided on them median number of training sessions attended by each group within the service specific sections (3-7) of this report.

Table 2.18 Staff education

Staff education (Q1.22 Inpatient, Q1.20 Other)	Opportunity	Opportunity for	Opportunity for
N=778	for nurses to	therapists to attend	rehabilitation
	attend	training	assistants to
	training		attend training
Post-acute inpatient care	95/116	107/116	101/114
	(81.9%)	(92.2%)	(88.6%)
Outpatient (clinic based) services	12/16	36/39	24/28
	(75.0%)	(92.3%)	(85.7%)
Early Supported Discharge (ESD)	80/86	136/142	121/132
	(93.0%)	(95.8%)	(91.7%)
Community Rehabilitation Team (CRT)	72/87	158/165	149/158
	(82.8%)	(95.8%)	(94.3%)
Domiciliary (not ESD/CRT)	3/5	11/12	11/12
	(60.0%)	(91.7%)	(91.7%)
Occupational therapy (Single discipline) *		14/16	9/12
		(87.5%)	(75.0%)
Physiotherapy (Single discipline) *		25/28	18/22
		(89.3%)	(81.8%)
Speech and Language Therapy (Single discipline) *		29/32	15/17
		(90.6%)	(88.2%)
Psychological support (Single discipline) *		9/13	2/2
		(69.2%)	(100%)
6 month review provider only *		12/36	9/9
		(92.3%)	(100%)
Family and Carer Support Services *		5/7	3/4
		(71.4%)	75.0%)

^{*} Single discipline and other post—acute services were not asked about training for nurses

Rehabilitation assistants (unregistered healthcare workers delivering care under supervision) are an important part of the post-acute stroke care team workforce and require not just supervision but training in stroke care and this opportunity is available in 91% (462/510) of services who have at least one rehabilitation assistant.

2.2.9.2 Information and training for stroke survivors and their carers Information and training refers to literature that seeks to promote patients'/carers' understanding and enable shared decision-making when treatment options are involved.

Table 2.19 Training for stroke survivors and their carers

Hospital based services		
Self-management tools (Q1.21	Patients offered access to self-	Carers routinely offered
Inpatient, Q1.19 Other)	management tools and courses	training**
Post-acute inpatient care *		
(N=116)	68 (58.6%)	85 (73.3%)
Outpatient (clinical based) services		
(N=50)	32 (64.0%)	_
		-
Domiciliary services		
Early Supported Discharge (ESD)		
(N=142)	109 (76.8%)	_
Community Rehabilitation Team (CRT)		
(N=166)	115 (69.3%)	_
Domiciliary (not ESD/CRT)		-
N=13)	7 (53.8%)	-
Single disciplines		
Occupational Therapy		-
(N=16)	13 (81.3%)	
Physiotherapy		-
(N=28)	23 (82.1%)	
Speech and Language Therapy		-
(N=32)	25 (78.1%)	_
Psychological Therapy		-
(N=13)	10 (76.9%)	-
Other post-acute service providers		
6 month review providers only		-
(N=36)	29 (80 6%)	

Other post-acute service providers	
6 month review providers only	
(N=36)	29 (80.6%)
Family and Carer Support services	
(N=166)	132 (79.5%)

^{*}Q1.20 for the inpatient section only

^{**} Only post-acute inpatient care teams were asked if they offered routine training for carers, and Q1.21 for the inpatient section only

Table 2.20 Information available for stroke patients

Information which is made available to stroke patients (more than one option could be selected) (Q1.18)	Patient versions of national and local guidelines/ standards	Social Services local Community Care arrangements	The Department for Work and Pensions	Information on Stroke	Secondary prevention advice	Local and national patient organisations (eg Stroke Association)
Post-acute inpatient care N=116	66 (56.9%)	93 (80.2%)	63 (54.3%)	110 (94.8%)	102 (87.9%)	110 (94.8%)
Outpatient (clinic based) care N=50	22 (44.0%)	29 (58.0%)	24 (48.0%)	45 (90.0%)	41 (82.0%)	44 (88.0%)
Early Supported Discharge (ESD) N=142	64 (45.1%)	101 (71.1%)	84 (59.2%)	142 (100%)	139 (97.9%)	140 (98.6%)
Community Rehabilitation Team (CRT) N=166	70 (42.2%)	112 (67.5%)	95 (57.2%)	153 (92.2%)	141 (84.9%)	154 (92.8%)
Domiciliary only (not ESD/CRT) N=13	6 (46.2%)	10 (76.9%)	7 (53.8%)	9 (69.2%)	9 (69.2%)	9 (69.2%)
Occupational Therapy (Single discipline) N=16	10 (62.5%)	12 (75.0%)	13 (81.3%)	16 (100%)	14 (87.5%)	15 (93.8%)
Physiotherapy (Single discipline) N=28	10 (35.7%)	18 (64.3%)	14 (50.0%)	25 (89.3%)	21 (75.0%)	25 (89.3%)
Speech and Language Therapy (Single discipline) N=32	13 (40.6%)	13 (40.6%)	10 (31.3%)	31 (96.9%)	22 (68.8%)	31 (96.9%)
Psychological Support (Single discipline) N=13	7 (53.8%)	7 (53.8%)	6 (46.2%)	11 (84.6%)	6 (46.2%)	11 (84.6%)
6 month review provider only N=36	31 (86.1%)	35 (97.2%)	32 (88.9%)	36 (100%)	36 (100%)	36 (100%)
Family and Carer Support service N=166	143 (86.1%)	147 (88.6%)	146 (88.0%)	165 (99.4%)	162 (97.6%)	163 (98.2%)

Stroke survivors appear to be given information on stroke and local and national patient organisations (e.g. Stroke Association) in over 90% inpatient services. However information is not consistently being made available across the post-acute setting. Information relating to Department of Work and Pensions is being particularly poorly presented. Such information needs to be accessible and actively promoted.

2.2.10 Participation in the clinical component of SSNAP

The SSNAP clinical audit measures the care received by stroke patients from admission, through the acute care and into the post-acute care pathway, up to and including 6 month review and outcome. Any multi-disciplinary post-acute service which treats 10 or more stroke patients a year is eligible to participate in the clinical component of SSNAP.

423 'core' services in the post-acute audit that were identified as eligible to participate in the SSNAP clinical audit (post-acute inpatient, Early Supported Discharge (ESD), community rehabilitation (CRT) and Domiciliary only (not ESD or CRT)). This excludes services who are single discipline, and services who see less than 10 patients a year. Of this core group, 323 (76%) say they are registered on SSNAP clinical and 247 actually submitted records to SSNAP clinical in the year preceding the audit date (1 April 2014-31 March 2015).

The post-acute stroke service provider audit has identified a further 100 'core' services which are not currently registered on SSNAP but which are eligible to participate in the SSNAP clinical audit. This excludes single discipline services and services which have stated they see fewer than 10 stroke patients a year.

Over three quarters (76%) of 'core' services that took part in the post-acute stroke service provider audit, and are considered eligible to do so, are already registered with the SSNAP clinical audit. We hope that those services not yet registered will be encouraged to do so.

Table 2.21 presents the number of service types submitting patient records to the SSNAP Clinical Audit.

Table 2.21 Types of services submitting patient records to SSNAP

Participating service types submitting	Number of	Number of	Number of service types which
patient records to SSNAP	service types	service	submitted patient records to
N = 689	eligible to	types	SSNAP in the 12 calendar months
	participate**	registered	preceding the audit (1 April 2014
		on SSNAP	– 31 March 2015)
Inpatient			
(N=116)	108 (93.1%)	95 (88.0%)	80 (74.1%)
Outpatient (clinic based)			
(N=50)	50 (100.0%)	24 (48.0%)	17 (34.0%)
Early Supported Discharge (ESD)			
(N=142)	141 (99.3%)	120 (85.1%)	90 (63.8%)
Community Rehabilitation Team (CRT)			
(N=166)	161 (97.0%)	102 (63.4%)	73 (45.3%)
Domiciliary (not ESD/CRT)			
(N=13)	13 (100.0%)	6 (46.2%)	4 (30.8%)
6 month review provider			
(N=36)	36 (100.0%)	32 (88.9%)	28 (77.8%)
Family and Carer Support Services			
(N=166)*	165 (99.4%)	23 (13.9%)	11 (6.7%)

Where more than one service used the same SSNAP code, participation has been counted for each individual service.

Single discipline services have been removed from table 2.21 as they are not eligible to participate in the clinical component of SSNAP.

There remain 99 types of service which are registered on SSNAP and eligible to participate but have not submitted data in the 12 calendar months preceding the post-acute stroke service provider audit.

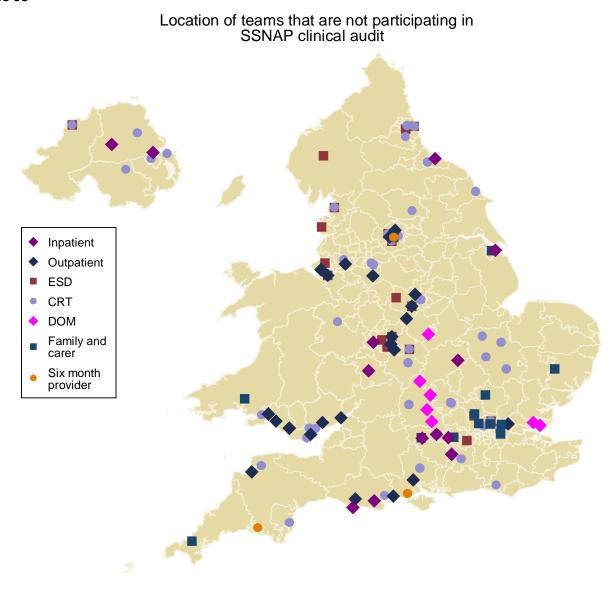
Across all service types there is potential for more involvement in SSNAP and we would encourage those services not currently registered and entering data on SSNAP to do so. It is essential for 6 month review providers to contribute to the national 6 month review follow-up dataset.

^{*} All family and carer support services who see 10 or more stroke patients a year are considered eligible to participate in SSNAP as many have the potential to carry out 6 month reviews

^{**} Multi-disciplinary services treating 10 or more stroke patients a year

Figure 2.25 shows the location of services that are considered eligible to participate in the clinical component of SSNAP, but are currently not doing so.

Figure 2.25 Location of services not participating in SSNAP clinical audit but are eligible to do so



2.2.11 Six month reviews

Six month reviews are an essential part of the stroke patient pathway, ensuring that patients' needs are met, their progress reviewed and future goals set if further support is needed. The National Stroke Strategy for England recommends that every stroke patient is reviewed at 6 months post stroke, in addition to 6 weeks, 3 months and 1 year. It is now also a measured indicator on the Clinical Commissioning Group Outcome Indicator Set (OIS).

As well as providing six month reviews it is also important that these services are effective. Below is a case study from Chester Stroke Association – 6 Month Assessment Provider who participate in SSNAP and ensure that patients receive their 6 month follow up.

The service for Western Cheshire CCG is provided by 4 part time coordinators and is commissioned by the acute trust to provide 6 month reviews.

The team link closely with the Stroke coordinators sharing information and contributing to changes for improvement as the service develops.

Regular meetings between the acute trust and the stroke association have been developed and this ensures that activity and progress with the delivery of 6 month reviews is discussed and any issues identified quickly.

Take up rate is excellent with 184 people having a review to date. Patients in Nursing Homes will be offered a review with input where required by care staff or family.

The administrative staff within the team input the information into SSNAP and produces regular reports to share with the acute trust.

A traffic light spread sheet is used in conjunction with the SSNAP information to ensure the coordinators plan the reviews in a timely way.

The teams are constantly identifying unmet needs and sign posting and referring as appropriate.

Chester Stroke Association – 6 Month Assessment Provider

The SSNAP clinical audit collects 6 month review and outcome data. Approximately 60,000 patients are eligible for 6 month reviews per year. In the latest annual report (April 2014 – March 2015) approximately 12,600 patients had their review information entered onto SSNAP clinical audit by both acute and post-acute teams.

Participating services were asked for information on whether that service type carried out 6 month reviews. 246 functions reported that at least one member of staff is carrying out six month reviews. Approximately 7400 reviews of the 12,600 reviews carried out and entered onto SSNAP clinical were completed by the SSNAP teams identified by the participating post-acute teams in this audit.

2. 2.11.1 Location of 6 month review providers

Figure 2.26 shows the areas of England, Wales and Northern Ireland (based on the CCG, LHB and LCG commissioning boundaries) which has at least one service carrying out six month reviews. Zoomed in versions of the Greater Manchester and London areas are also given.

Where a service was not commissioned by a Clinical Commissioning Group (CCG), Local Health Board (LHB) or Local Commissioning Group (LCG) their location post-code was used to place them within the appropriate boundary.

Figure 2.26 Areas where at least one member of staff is carrying out 6 month reviews

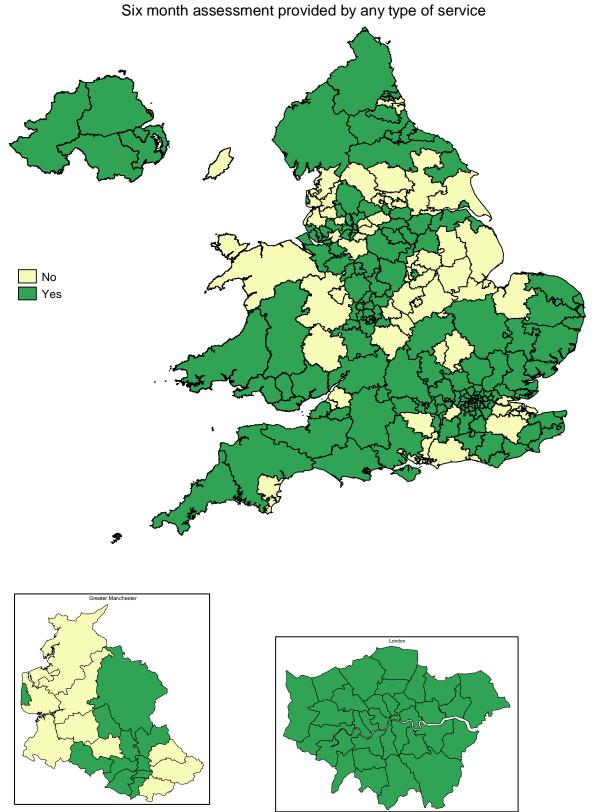
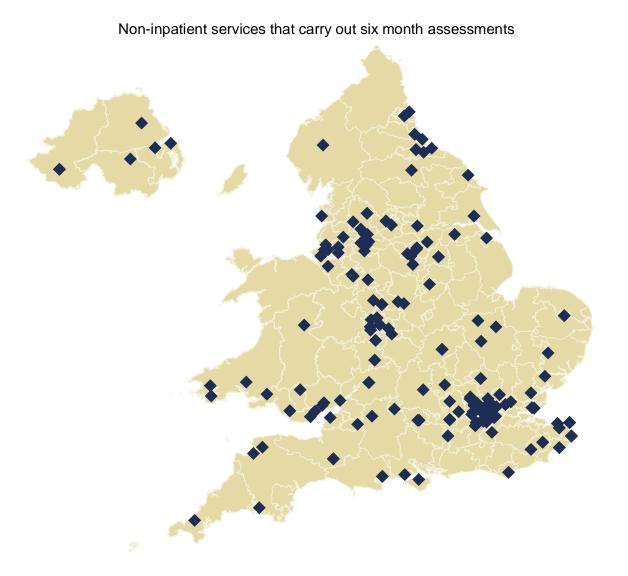


Figure 2.27 shows the location of non-inpatient services with at least one staffing discipline carrying out six month reviews.

Figure 2.27 Location of non-inpatient services with at least one staffing discipline carrying out six month reviews



There are still a number of areas - mainly in England, where 6 months reviews are not being performed. Without such outcome data it is difficult for services and their commissioners to judge clinical service improvements and patients are missing out on a vital review of their stroke secondary prevention, stroke recovery and disability management as well as any unmet clinical and social care needs.

2.2.11.2 Service types carrying out 6 month reviews

Table 2.22 shows the number of service types carrying out six month reviews and entering this information onto SSNAP clinical. The table is broken down by the number of services that have entered data onto the SSNAP clinical in the 12 months preceding the audit date (1 April 2015).

Of the 246 service who had at least one member of staff carrying out 6 month reviews, 194 (79%) say they are registered on the SSNAP clinical audit and 106 actually submitted six month data information to SSNAP clinical in the year preceding the audit date (April 2014-March 2015).

Table 2.22 Delivery of 6 month reviews within service types

Participating service types with at least	Participating service types with at least one discipline			
carrying out 6 month reviews		month review data onto SSNAP clinical in		
N = 778 (All services can potentially carry out 6 month		the 12 calendar months preceding the audit		
assessment reviews)		(1 April 2014 – 31 March 2015)		
Inpatient				
(N=116)	27 (23.3%)	12 (44.4%)		
Outpatient (clinic based)				
(N=50)	20 (40.0%)	5 (25.0%)		
Fault Composited Dischause (FCD)		T		
Early Supported Discharge (ESD)	CE (45 00()	20 (45 20)		
(N=142)	65 (45.8%)	30 (46.2%)		
Community Rehabilitation Team (CRT)				
(N=166)	64 (38.6%)	22 (34.4%)		
Domiciliary (not ESD/CRT)				
(N=13)	3 (23.1%)	0 (0%)		
Speech and Language Therapy				
(Single discipline) (N=32)	2 (6.3%)	0 (0%)		
6 month review provider		T		
(N=36)	36 (100%)	28 (77.8%)		
Family and Carer Support Services	, ,	, ,		
(N=166)	29 (17.5%)	9 (31.0%)		

Service types who did not have any disciplines carrying out 6 month reviews have not been listed.

6 month reviews are taking place in a number of different types of post-acute stroke service, reflecting a variation in commissioning arrangements.

However, only half of services carrying out these reviews are entering outcome data on SSNAP. There is wide variation in the extent to which services submit data on SSNAP (31% of family and carer support services compared with 78% of dedicated 6 month review services) suggesting that some services are finding this more difficult than others. Including 6 month outcome data on SSNAP is a fundamental part of the review in order to assess the success of stroke care in terms of changes in disability between hospital discharge and at 6 months after stroke. We would encourage Clinical Commissioning Groups (CCGs), Local Commissioning Groups (LCGs) and Local Health Boards (LHBs) to review this where they are funding 6 month reviews.

2.2.11.3 Commissioning of 6 month reviews

Phase 1 identified 120 commissioners who said that they commission 6 month reviews and 103 who said they did not.

Phase 2 has now confirmed that 156 commissioners have at least 1 team carrying out 6 month reviews, with 84 of these submitting this data to the SSNAP clinical audit.

Figure 2.28 presents the number of commissioners (both who said they commission 6 month reviews in Phase 1 and those that said they did not) who 1) have services in Phase 2 with at least one staffing discipline carrying out 6 month reviews, 2) have services in Phase 2 with at least one discipline carrying out 6 month reviews and entering this data onto SSNAP and 3) do not have any services carrying out 6 month reviews.

120 commissioners that confirmed they commission 6 month reviews in Phase 1 Phase 2: services confirmed that of these 120 commissioners: 44 had at least 1 team carrying out 60 had at least 1 team carrying out 6 month 6 month reviews but not submitted reviews and submitting data to SSNAP data to SSNAP 103 commissioners confirmed they do not commission 6 month reviews in Phase 1 Phase 2: services confirmed that of these 103 commissioners: 28 had at least 1 24 had at least 1 team carrying out 6 team carrying out 6 month reviews but 51 had no teams carrying out reviews month review and not submitted data submitting the data to SSNAP to SSNAP

Figure 2.28 Commissioners with services carrying out 6 month reviews

2.2.12 Service commissioning

Table 2.23 Commissioning of types of post-acute stroke services

Organisations in England,	CCG	LH	B LO	G	Local	Combinat	ions*	
Wales or Northern Ireland				,	Authority			
Post-acute inpatient care	101	9	4	4	1	2		
* CCG and NHS England								
Organisations in England,	CCG	LH	B LO	CG	Local	-		
Wales or Northern Ireland)				,	Authority			
Outpatient (clinic based) care	39	11	. ()	1	-		
Organisations in England, Wales	or	CCG	LH	B LC	G Loc	al T	rust	
Northern Ireland					Autho	ority		
Early Supported Discharge (ESD)		137	3	2	. 1		0	
Community Rehabilitation Team	(CRT)	153	6	6	1		1	
Domiciliary (not ESD/CRT)		13	0	C	1		0	
Organisations in England, Wales	or North	ern	CCG	LH	B LCG	Local		
Ireland						Authority		
Psychological support (Single disc	cipline)		13	0	0	1		
Physiotherapy (Single discipline)			21	7	0	1		
Occupational therapy (Single disc	ipline)		13	3	0	1		
Speech and Language Therapy (S	ingle disc	cipline)	28	4	0	1	_	
Organisations in CCG	LHB	LCG	Trust	Grant	Local	Social	Other*	С
England Wales or				T	A.,+basit,	Comicos		

Organisations in	CCG	LHB	LCG	Trust	Grant	Local	Social	Other*	Combinations
England, Wales or					Trust	Authority	Services		**
Northern Ireland									
6 month review provider	32	3	0	0	0	1	1	0	0
Family and Carer	137	6	0	3	2	15	0	1	3
Support Services									

^{*} Donations only

Two Clinical Commissioning Groups (CCGs) were not identified as a commissioner by any of the participating services.

^{*} CCG and Local Authority

Is your service included in this section: .

Next section on page 94.

Section 3. Post-acute inpatient care services

Post-acute inpatient services are defined as services which provide on-going care to stroke survivors who no longer require acute hospital care but continue to require medical support from consultants and access to nurses and are not yet able to return home. These services are often provided within places such as community hospitals and care homes and if within a care home the care being received is separate from the care home residents.

116 post-acute inpatient service types were identified in the audit, with this either being a stand-alone service (Community Hospital) or beds which are used as part of a domiciliary service such as Early Supported Discharge (ESD).

3.1. Participation

Figure 3.1 gives the location of participating post-acute inpatient services. 41 post-acute inpatient services were identified for the audit but did not provide any data. A zoomed in version of the London area is also given. Some post-acute inpatient services had multiple bases within the same area. Where this was the case we have given the first post-code submitted to create the point on this map.

Figure 3.1 Location of participating and non-participating post-acute inpatient care services

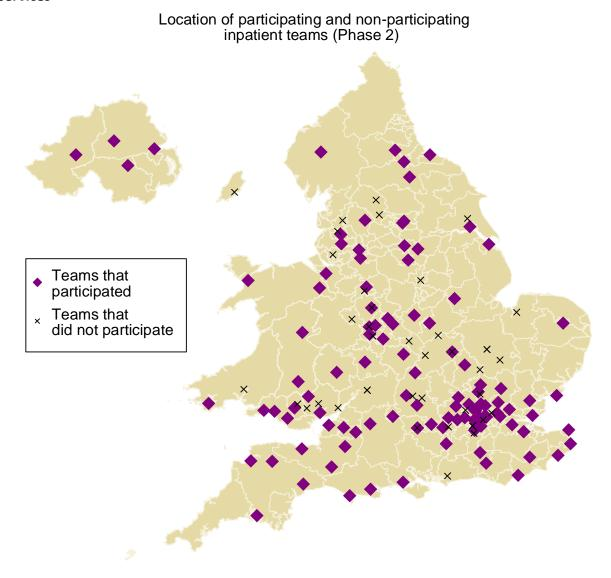
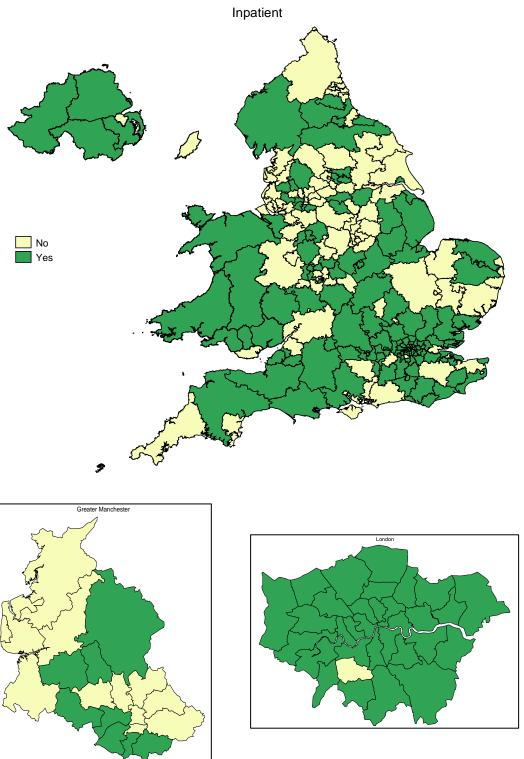


Figure 3.2 shows the areas of England, Wales and Northern Ireland with participating post-acute inpatient care services.

Figure 3.2 Areas with at least one participating post-acute inpatient care service

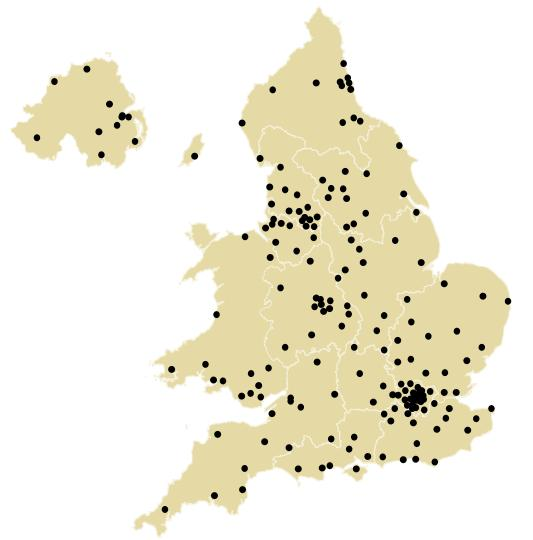


Zoomed in versions of the Greater Manchester and London areas have also be given.

There were also a number of rehabilitation (type 2 and type 3) inpatient beds identified in the 2014 Acute Organisational Audit. The location of these beds, which may also be used by stroke survivors during their post-acute rehabilitation period, has been mapped below. For the full organisational information for these rehabilitation beds please go to https://www.strokeaudit.org/results/Organisational/National-Organisational.aspx.

Figure 3.3 Location of type 2 beds identified within 2014 Acute Organisational Audit





Source: SSNAP Acute Organisational Audit 2014

We hope that those inpatient providers of post-acute services who did not participate in the audit this time will in the meanwhile register with the SSNAP clinical audit.

3.2 Post-acute inpatient service characteristics

3.2.1 Stroke Specific Services

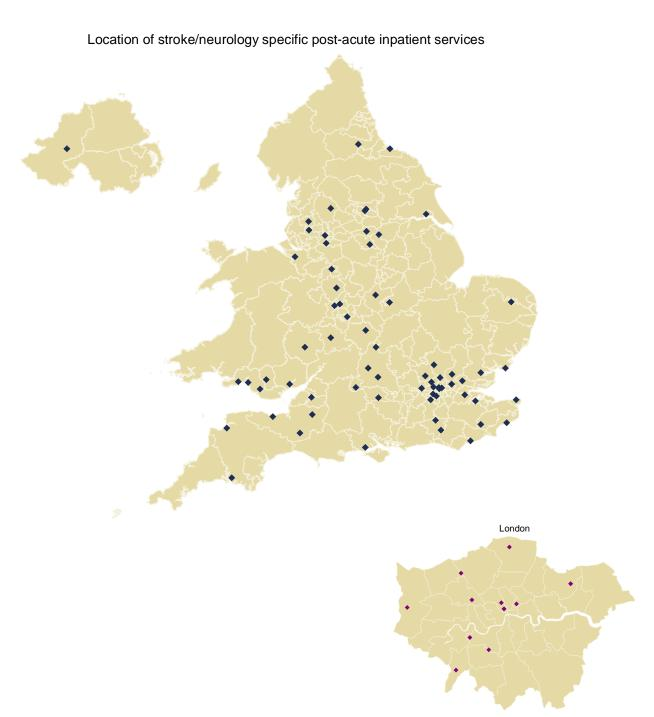
One third (36%) of the post-acute inpatient services are stroke specific, with another quarter (24%) being stroke/neurology specific. The remaining 40% are generic services, but of these 33% do have a dedicated stroke unit.

Table 3.1 Proportion of stroke specific services

Stroke specific services (Q1.2)	National	Your service
	N=116	
Stroke specific	42 (36.2%)	
Stroke and neurology	28 (24.1%)	_
Generic	46 (39.7%)	_
	National	Your service
	N = 46	
If Generic, service has a dedicated unit for stroke patients	15 (32.6%)	

Figure 3.4 gives the location of stroke/neurological specific post-acute inpatient services which participated in the audit.

Figure 3.4 Location of participating post-acute inpatient stroke/neurological specific services



A zoomed in version of the London area has also been given.

3.2.2 Location of service

Over half (62%) of post-acute inpatient service types are based within community hospitals, with just over a third (36%) based within acute hospital. However, this does not included those rehabilitation beds included in the 2014 Acute Organisational Audit.

Table 3.2 Location of post-acute inpatient services

Where stroke service is provided (Q1.17)	National	Your service
	N=116	
Acute hospital	39 (33.6%)	
Community hospital	68 (58.6%)	
Private sector provider	5 (4.3%)	
Acute and Community hospital	3 (2.6%)	
Community hospital and Private sector provider	1 (0.9%)	

Acute hospital inpatient facilities should be considered as stroke units. There is concern from the Intercollegiate Stroke Working Party (ICSWP) that 'step down' beds for stroke patients within hospital introduce an unnecessary transfer of care for the patients. There may be local operational rationale for this but such clinical practice is likely to create unnecessary clinical risk and is inefficient in terms of continuity of care. Stroke units should be geographically defined and ideally all stroke care beds within a hospital should be co-located.

3.2.3 Number of beds and consultant ward rounds

In 14% of services, there are no consultant ward rounds, and in a further 43% of services consultants are conducting ward rounds only once a week.

Table 3.3 Number of beds and consultant ward rounds

Number of beds for stroke patients and consultant led ward	National	Your service
rounds (Q1.7 & Q1.9)	Median (IQR)*	
Number of beds for use by stroke patients	16 (10-23)	
Number of days with a consultant led ward round for these beds	1 (1-2)	

^{*} Inter-Quartile Range

3.2.4 Staffing numbers

Staffing levels (excluding medical cover) have been given per 10 stroke beds to allow for more relevant interpretation and comparison with services of different sizes.

3.2.4.1 Medical cover

Stroke patients are accessing more stroke specialist doctors than any other medical discipline; however there are still one third of patients not receiving access to specialist medical input.

Table 3.4 Medical cover available for stroke patients

Medical cover for stroke patients (more than one	National	Your service
option could be selected) (Q1.8)	N = 116	
Stroke specialist doctor (Consultant level/Staff Grade)	70 (60.3%)	
Non-specialist doctor (Consultant level/Staff Grade)	47 (40.5%)	
Junior doctor	36 (31.0%)	
GP	40 (34.5%)	
Other*	20 (17.2%)	

^{*} Clinical Fellow, (Advanced) Nurse Practitioner (6), General Medical Team, Stroke Nurse, Neurology Rehabilitation Consultant, Consultant in Rehabilitation Medicine, CMT2, Specialist Doctor (2), GP (out of hours), Associate Specialist, Consultant Physician, Healthcare Assistant

3.2.4.2 Access to registered nurses

SSNAP has been collecting information on registered nurse staffing levels in the Acute Organisational Audit for many years now. The information we now have on nurse staffing levels within post-acute inpatient care service enables comparison of the two service types within the inpatient care pathway.

The nursing levels within post-acute inpatient care services are only just lower than those reported in the 2014 Acute Organisational audit for Type 2 (rehabilitation) beds, with a median of 3 nurses on duty at 10am and 2 at 10pm for stroke patients in post-acute inpatient beds. The 109 sites which had Type 2 beds (rehabilitation) in the Acute Organisational Audit had a median of 3 nurses on duty at 10am and 2 on at 10pm.

Table 3.5 Total number of registered nurses

•		
Registered nurses stroke patients have access to	National	Your service
(Q1.12)	Median (IQR)*	
Number of nurses stroke patients have access to	14 (10-20)	
WTE** of nurses stroke patients have access to	11.9 (7.7 – 16.4)	

^{*} Inter-Quartile Range

Table 3.6 Registered nurses on duty at 10AM and trained in swallow screening and stroke management

Registered nurses on duty at 10AM	National	Your service
(Q1.10)	Median (IQR)*	
Number of registered nurses on duty at 10AM	3 (2-4)	
Number of registered nurses on duty at 10AM per 10 beds	1.7 (1.3-2.2)	
Training in swallow screening and stroke management		
Of nurses on duty at 10AM how many are trained in:		
Swallow screening	0 (0-2)	
Swallow screening per 10 beds	0.0 (0.0-1.3)	
Stroke management	2 (0-3)	
Stroke management per 10 beds	1.3 (0.0-1.8)	

^{*} Inter-Quartile Range

^{**} Whole time equivalent

Whilst it is reassuring that there is a median number of stroke trained nurses on shift at 10AM of 3 this is inconsistent with the number of those trained in swallow screening (median 0). Swallow screening is a core competency of stroke nurse training and this raises concerns of quality of stroke training for nursing staff in the inpatient post-acute stroke services in the audit. This should be reviewed locally as a priority.

Table 3.7 Registered nurses on duty at 10PM

Registered nurses on duty at 10PM (Q1.11)	National	Your service
	Median (IQR)*	
Number of registered nurses on duty at 10PM	2 (1-2)	
Number of registered nurses on duty at 10PM per 10 beds	1.3 (0.9-1.7)	

^{*}Inter-Quartile Range

3.2.4.3 Access to therapy staff

All post-acute inpatient service types can provide access to Occupational Therapists and Physiotherapists, with 92% providing access to Speech and Language Therapists.

Table 3.8 Access to therapy staff

Therapy staff stroke		National	Your service
patients have access to		N=116	
(Q1.13)			
Occupational therapy	n (% YES)	116 (100.0%)	
	n (% access <5 days)	4 (3.4%)	
	n (% access 5 days)	97 (83.6%)	
	n (% access 7 days)	15 (12.9%)	
	Individuals (Median (IQR*))	3 (2-3)	
	WTE (M (IQR))	2.0 (1.2-2.8)	
	WTE per 10 beds (Median (IQR)	1.3 (0.9-1.7)	
Physiotherapy	n (% YES)	116 (100.0%)	
	n (% access <5 days)	2 (1.7%)	
	n (% access 5 days)	97 (83.6%)	
	n (% access 7 days)	17 (14.7%)	
	Individuals (Median (IQR*))	3 (2-4)	
	WTE (M (IQR))	2.0 (1.4-3.0)	
	WTE per 10 beds (Median (IQR*)	1.5 (1.0-2.2)	
Speech and Language	n (% YES)	107 (92.2%)	
Therapy	n (% access <5 days)	39 (36.4%)	
	n (% access 5 days)	67 (62.6%)	
	n (% access 7 days)	1 (0.9%)	
	Individuals (Median (IQR*))	2 (1-2)	
	WTE (M (IQR))	0.9 (0.4-1.2)	
	WTE per 10 beds (Median (IQR*)	0.5 (0.3-0.9)	

^{*} Inter-Quartile Range

3.2.4.4 Access to other staffing disciplines

Table 3.9 Access to other staffing disciplines

Other disciplines stroke		National	Your service
patient have access to		N=116	
(Q1.16)			
Clinical Psychology	n (% YES)	59 (50.9%)	
	n (% access within 5 days)	34 (57.6%)	
	n (% access within 6 or 7 days)	12 (20.3%)	-
	n (% access within >7 days)	13 (22.0%)	-
	Individuals (Median (IQR*))	1 (1-2)	
	WTE (Median (IQR*))	0.4 (0.2-1.0)	
	WTE per 10 beds (Median (IQR*)	0.3 (0.1-0.6)	
Social Worker	n (% YES)	82 (70.7%)	
	n (% access within 5 days)	56 (68.3%)	
	n (% access within 6 or 7 days)	15 (18.3%)	-
	n (% access within >7 days)	11 (13.4%)	-
	Individuals (Median (IQR*))	1 (1-2)	
	WTE (Median (IQR*))	1.0 (0.5-1.0)	
	WTE per 10 beds (Median (IQR*)	0.5 (0.3-0.8)	
Rehabilitation/Therapy	n (% YES)	114 (98.3%)	
Assistant	n (% access within 5 days)	114 (100.0%)	
	Individuals (Median (IQR*))	3 (2-4)	
	WTE (Median (IQR*))	2.0 (1.5-3.0)	
	WTE per 10 beds (Median (IQR*)	1.4 (0.9-2.6)	
Dietitian	n (% YES)	100 (86.2%)	
	n (% access within 5 days)	78 (78.0%)	
	n (% access within 6 or 7 days)	17 (17.0%)	-
	n (% access within >7 days)	5 (5.0%)	-
	Individuals (Median (IQR*))	1 (1-1)	
	WTE (Median (IQR*))	0.3 (0.2-0.7)	
	WTE per 10 beds (Median (IQR*)	0.2 (0.1-0.5)	
Access to rehabilitation as	sistants did not exceed 5 days.	(0.2 0.0)	
7.00000 (0.70100111001011100			
Orthotics	n (% YES)	67 (57.8%)	
	n (% access within 5 days)	23 (34.3%)	
	n (% access within 6 or 7 days)	9 (13.4%)	
	n (% access within >7 days)	35 (52.2%)	
Orthoptics	n (% YES)	66 (56.9%)	
Orthoptics	n (% access within 5 days)	19 (28.8%)	
	n (% access within 6 or 7 days)	14 (21.2%)	
	n (% access within >7 days)	33 (50.0%)	
Podiatry			
Podiatry	n (% YES)	69 (59.5%)	
	n (% access within 5 days)	12 (17.4%)	
	n (% access within 6 or 7 days)	17 (24.6%)	
	n (% access within >7 days)	40 (58.0%)	

Table 3.9 continued Access to other staffing disciplines

Other disciplines stroke patient have access to (Q1.16)		National N=116	Your service
Other**	n (% YES)	25 (21.6%)	
	n (% access within 5 days)	13 (52.0%)	
	n (% access within 6 or 7 days)	5 (20.0%)	
	n (% access within >7 days)	7 (28.0%)	

^{*} Inter-Quartile Range

Patients recovering from stroke require access to all the services audited here. Given that patients in inpatient post-acute care will have complex health and social care issues it is particularly striking that only 71% of services have access to social work support. This needs to be reviewed locally and service provider agreements reviewed accordingly.

3.2.5 Capacity and workload of services

Table 3.10 Number of patients referred and treated

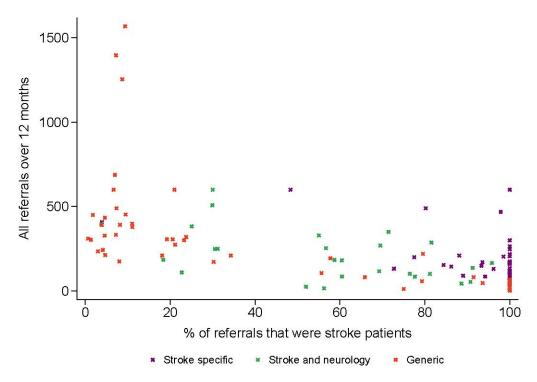
Number of patient referrals	National	Your service
(Q1.4, 1.5 & 1.6)	Median (IQR)*	
Number of stroke patients <u>treated</u> in last calendar 7 days	9 (4-17)	
Number of ALL patients referred in last 12 calendar months	179 (86-315)	
Number of stroke patients referred in last 12 calendar months	76 (38-146)	
Percentage of total referrals that were stroke	77.6% (21.9-100.0%)	

^{*}Inter-Quartile Range

Figure 3.5 provides visualisation of the correlation between the total number of referrals and the percentage of stroke patient referrals in the last 12 calendar months for all post-acute inpatient service types.

^{**} Psychiatry (3), Research Nurse, Stroke Co-ordinators (3), Continence CNS (2), Benefits officer, Vocational Rehabilitation OT, Nutrition Nurses (2), Spasticity Team, Pain Team, Radiology, Stroke Association (Peer) Support (3), Age UK (on discharge), Link Worker, Activity Volunteers, Stroke Support Services, Dental Services, Assistant Psychologist, Spiritual Support, Pharmacy, Stroke Specialist Nurse (3)

Figure 3.5 Post-acute inpatient services – Relationship between total referrals and percentage of stroke patients



Stroke patients are being transferred from hospital based stroke units to a number of different inpatient services. Where stroke care forms a minority of such services' caseloads the appropriateness of this pathway needs to be questioned – particularly with respect to the clinical expertise and on-going experience of stroke care within such units.

Figure 3.6 shows the correlation of total referrals to post-acute inpatient services within the 12 calendar months preceding the audit date (1 April 2015), against the total Whole time equivalent (WTE) of staff.

Figure 3.6 Post-inpatient services – Relationship between total referrals and total WTE of staff

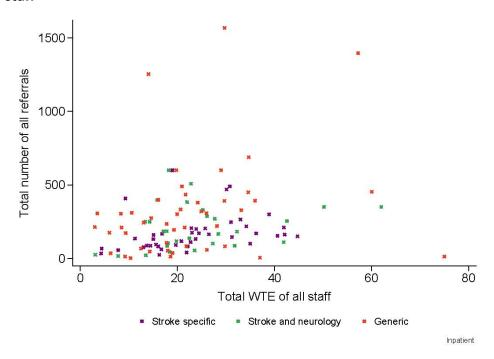
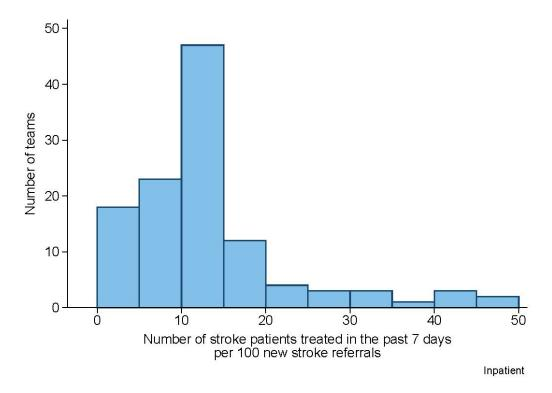


Figure 3.7 shows the national spread of number of patients treated in the last 7 days preceding the audit date (1 April 2015) per 100 stroke patient referrals and gives an indication of turnover of patients throughout the year.

Figure 3.7 Post-acute inpatient services - National spread of number of patients treated in the last 7 days per 100 stroke patient referrals



3.2.6 Staffing configurations

Nearly all post-acute inpatient services had staffing combinations which included the three core staffing disciplines (Occupational Therapists, Physiotherapists and rehabilitation assistants). 92% of post-acute inpatient services have the core plus a Speech and Language therapist and 86% have the core plus a dietitian. Although, all other combinations of the core plus one other staff member are above 50%.

Table 3.11 Post-acute inpatient service staffing configurations

•	• •	
Professional group included in post-acute	Total number of	Your service
inpatient staffing access:	services within this	
	composite	
	N= 116	
Occupational therapist, Physiotherapist and	114 (98.3%)	
rehabilitation assistant		
a Speech and Language therapist	105 (90.5%)	
a dietitian	98 (84.5%)	
a Social worker	81 (69.8%)	
any or all of orthotics, orthoptics and podiatry	79 (68.1%)	
a stroke doctor	69 (59.5%)	
a Psychologist	59 (50.9%)	

3.2.7 Staff education

Table 3.12 Training for nurses, therapists and rehabilitation assistants

Training for nurses, therapists and rehabilitation/therapy assistants	National	Your service
(Q1.22, 1.23 & 1.24)		
Opportunity for nurses to attend training	05 (91 00/)	
(N=116)	95 (81.9%)	
Median number of sessions attended in last 12 calendar months	6 (2-16)	
Opportunity for therapists to attend training	107 (92.2%)	
(N=116)		
Median number of sessions attended in last 12 calendar months	8 (3-22)	
Opportunity for rehabilitation/therapy assistants to attend training	101 (88.6%)	
(N=114)	101 (86.0%)	
Median number of sessions attended in last 12 calendar months	4 (2-10)	

3.2.7 Multi-disciplinary team (MDT) meetings

All post-acute inpatient services discuss their stroke patients at multi-disciplinary team meetings, with 100% of these taking place at least once a week.

Table 3.13 Multi-disciplinary team meetings – frequency and representation

Frequency and representation	on of MDT meetings	National	Your service
(1.25)		N=116	
Stroke patients discussed at a MDT meeting	Yes	116 (100.0%)	
If yes, how frequently do	Once a week	79 (68.1%)	
these meetings take place	Twice a week	18 (15.5%)	
	More than twice a week	19 (16.4%)	
Disciplines regularly attend t	hese meeting (more than one	National	
option could be selected):		N=116	
Clinical psyc	chologists	41 (35.3%)	
Dietitian		31 (26.7%)	
Occupation	al Therapist	113 (97.4%)	
Physiothera	pists	114 (98.3%)	
Social Work	er	74 (63.8%)	
Doctor		96 (82.8%)	
Nurse		113 (97.4%)	
Speech & La	anguage Therapy	81 (69.8%)	
Rehabilitati	on/Therapy assistant	33 (28.4%)	
Family/Care	er support worker	16 (13.8%)	
Orthoptics		2 (1.7%)	
Orthotics		2 (1.7%)	
Podiatry/fo	ot health	2 (1.7%)	
Other*		30 (25.9%)	

^{*} Discharge manager/Co-orindator (5), Pharmacist (3), Consultant Nurse (4), Service Lead, (Stroke) Consultant/Clinical Lead (2), Manager (2), (Community) Matron (3), ESD team representative (4), Care Home ICT manager, Link Worker, Age UK, Stroke Co-ordinator (2), (Stroke) Specialist Nurse (3), Complex Care team member, Consultant Therapist, District Nurse Lead

No post-acute inpatient care services held meetings less than once a week.

3.2.8 Information and training for stroke survivors and their carers

3.2.8.1 Joint care plan and access to written rehabilitation plan

Table 3.14 Access to joint care and written rehabilitation plans

Access to joint care plans and written rehabilitation plan	National	Your service
(Q1.14 & Q1.15)	N=116	
Patients are discharged with a joint care plan	99 (85.3%)	
Patients given access to their written rehabilitation plan	89 (76.7%)	

3.2.8.2 Information availability

NICE Quality Standard: Carers of people with stroke are provided with written information about the patient's diagnosis and management plan, and sufficient practical training to enable them to provide care.

Table 3.15 Information for stroke patients

Information which is made able to stroke patients (more than	National	Your service
one option could be selected) (Q1.18)	N=116	
Patient versions of national and/or local guidelines/standards	66 (56.9%)	
Social Services local Community Care arrangements	93 (80.2%)	
The Department for Work and Pensions	63 (54.3%)	
Information on stroke	110 (94.8%)	
Secondary prevention advice	102 (87.9%)	
Local and national patient organisations (Eg Stroke Association)	110 (94.8%)	

3.2.8.3 Training and self-management

Recommendation – Stroke Guidelines (Fourth Edition) Self-efficacy training

All patients should be offered training in self-management skills, to include active problemsolving and individual goal setting.

Nearly three quarters (73%) of post-acute inpatient services are routinely offering carers training and just over half (59%) offer stroke survivors' access to self-management tools and courses.

Table 3.16 Training for carers

Training for carers (Q1.20)	National	Your service
	N=116	
Carers routinely offered training	85 (73.3%)	

Table 3.17 Self-managements tools

Self-management tools (Q1.21)	N=116	Your service
Patients offered access to self-	68 (58.6%)	
management tools and courses	08 (38.0%)	

3.2.9 Participation in the clinical component of SSNAP

Of the 116 post-acute inpatient services who participated in the audit, 100 (86%) were already registered to participate in the SSNAP clinical audit describing their processes of care.

Your service is participating in SSNAP:

3.2.10 Six month reviews

Table 3.18 Disciplines carrying out 6 month reviews

Disciplines carrying out 6 month reviews (Q1.19)	National	Your service
	N = 116	
Service has at least one discipline carrying out 6 month reviews	27 (23.3%)	
If yes, discipline carrying out review (more than one option could be selected):		
Stroke specialist doctor (consultant level/Staff Grade)	10 (37.0%)	
Non-specialist doctor (consultant level/Staff Grade)	4 (14.8%)	
Junior doctor	2 (7.4%)	
Nurse	10 (37.0%)	
Occupational therapy	7 (25.9%)	
Physiotherapy	8 (29.6%)	
Speech and Language Therapy	5 (18.5%)	
Clinical Psychology	2 (7.4%)	
Social Worker	1 (3.7%)	
Dietitian	2 (7.4%)	
Orthotics	1 (3.7%)	
Orthoptics	1 (3.7%)	
Podiatry	1 (3.7%)	
Other*	7 (25.9%)	

^{*} Stroke Co-ordinators (3), Stroke Association, Community Nurses, Stroke Specialist Nurse (2) No General Practitioners (GPs) carried out six month reviews.

3.2.11 Service commissioning

Your service is commissioned by:

Is your service included in this section: . Next section on page 105

Section 4. Outpatient (clinic based) services

Outpatient services are healthcare services which provide patients who are not based within a bed based facility with a place to go for on-going therapy and access to specialists such as consultants and nurses if they need them. They are often based within a doctor's office, clinic or hospital outpatient department and appointments are normally necessary.

4.1 Participation

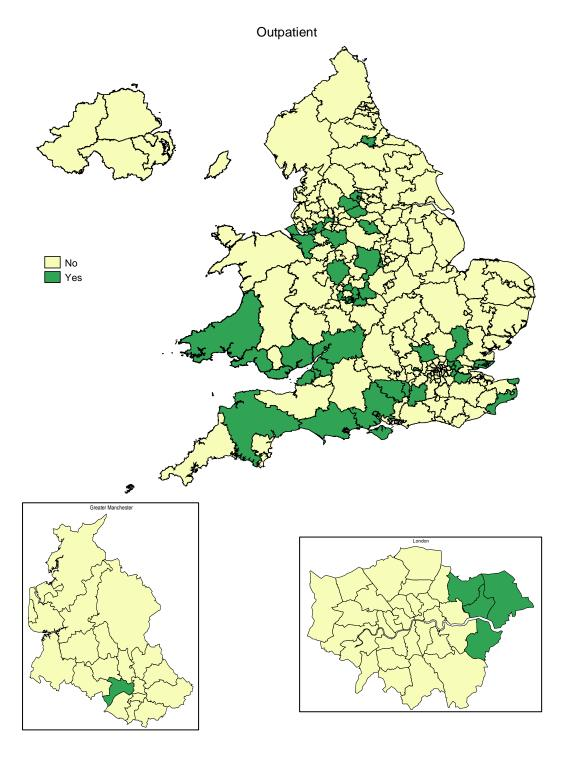
Figure 4.1 shows the location of participating outpatient services. 31 outpatient care services were identified for this audit which did not submit data, therefore the results for this section cannot be taken as a comprehensive overview of the outpatient (clinic based) services stroke patients have access to. The results below relate to 62% of outpatient services that participated in Phase 2.

Figure 4.1 Location of participating outpatient (clinic based) services



Figure 4.2 presents the areas of England, Wales and Northern Ireland which have no participating outpatient services. Where a service was not commissioned by a Clinical Commissioning Groups (CCG), Local Health Board (LHB) or Local Commissioning Group (LCG) their post-code was used to place them within the appropriate boundary.

Figure 4.2 Areas with at least one participating outpatient (clinic based) service



Zoomed in versions of the Greater Manchester and London areas have also been given

4.2 Outpatient service characteristics

4.2.1 Stroke Specific Services

Almost three quarters (74%) of the participating outpatient services were stroke and/or neurology specific representing the specialist nature of the outpatient services being provided.

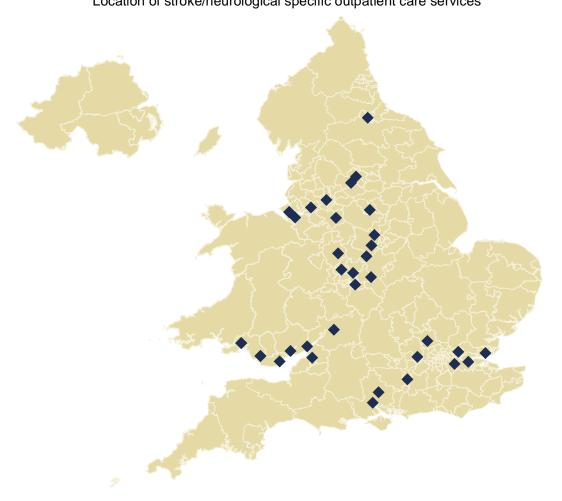
Table 4.1 Stroke specific services

Stroke specific services (Q 1.2 & 1.3)	National	Your service
	N=50	
Stroke Specific	15 (30%)	
Stroke and Neurology	22 (44%)	
Generic	13 (26%)	

Figure 4.3 shows the location of stroke/neurological specific outpatient service which participated in the audit.

Figure 4.3 Location of outpatient care stroke/neurological specific services

Location of stroke/neurological specific outpatient care services



4.2.2 Spasticity clinic

Table 4.2 Spasticity clinic

Spasticity clinic located within Outpatient	National	Your service
clinics (Q1.5)	N=50	
Yes	17 (34.0%)	
No	33 (66.0%)	

Complex spasticity management is an uncommon but extremely challenging condition. With the advent of more complex proven interventions in the management of spasticity after stroke such clinics are increasingly in demand as part of a portfolio of specialist outpatient stroke services.

4.2.3 Location of service

The majority of outpatient services were based within Acute and/or Community hospitals, no services were based within doctors' surgeries and very few within Health and/or Leisure Centres. Some services stated within the Other category that they also treated patients within their own homes.

Table 4.3 Location of outpatient services

•		
Where is this stroke service provided? (more than one	National	Your service
option could be selected) (Q1.17)	N=50	
Acute hospital	23 (46.0%)	
Community Hospital	23 (46.0%)	
Health centre	4 (8.0%)	
Leisure Centre/Gym facility	3 (6.0%)	
Other*	12 (24.0%)	

^{*}Community Centre, Patient's home (7), Care Home (3), Day Hospital, Health Centres, Community, (Neurological) Rehabilitation Unit

4.2.4 Waiting Times

Stroke patients have a median waiting time of 12 days from discharge/referral to a assessment/triage review within outpatient services and 28 days to treatment.

Table 4.4 Outpatient service median waiting times

Waiting times between discharge/referral and	National	Your service
assessment/triage review (in days) (Q1.11a)	Median (IQR*)	
Waiting time between discharge/referral and triage review	12 (2 – 42)	
Waiting times between discharge/referral and treatment (in	National	Your service
days) (Q1.11b)	Median (IQR*)	
Waiting time between discharge/referral and treatment	28 (10 – 46)	

^{*} Inter-Quartile Range

No services selected GP surgery

4.2.5. 7-day working

Nearly a third (32%) of participating outpatient services are only able to see patients less than 5 days a week, with only one accessible over the weekend.

Table 4.5 Availability of outpatient services

Number of days per week service is available	National	Your service
(Q1.4)	N=50	
Less than 5 days	16 (32.0%)	
5 days per week	33 (66.0%)	
7 days per week	1 (2.0%)	

No outpatient services held a service 6 days a week.

4.2.6 Staffing numbers

In order to enable staffing levels to be comparable across different sized services they have been additionally presented as ratios of staff per 100 stroke patient referrals in the last 12 calendar months.

Services were asked to provide details on what staffing disciplines their stroke patients had access to. This information includes the number of individuals for that discipline and their Whole time equivalent (WTE). Where service staff work over multiple service types, services were asked to split the WTE according to how much time disciplines were spending working within each type of service. Also, where SSNAP was informed that access was via formal arrangements with other services/organisations, audit leads were asked to provide the WTE for the time spent within their service alone.

4.2.6.1 Medical and nursing cover

Only approximately one third of participating outpatient services are able to give their stroke patients access to either doctors (34%) or nurses (32%). However, nearly 70% of the nurses within outpatient services are carrying out 6 month reviews.

Table 4.6 Medical and nurse access

Access to do	ctor and nursing staffing (Q1.10)	National	Your service
		N = 50	
Doctor	n (% YES)	17 (34.0%)	
	Number of individuals (Median (IQR*))	2 (2 – 5)	
	WTE (Median (IQR*))	0.4 (0.1 – 2.0)	
	WTE per 100 stroke patients (Median (IQR*)	0.7 (0.1 - 1.3)	
	Carries out 6 month reviews (n (% YES))	7 (41.2%)	
Nurse	n (% YES)	16 (32.0%)	
	Individuals (Median (IQR*))	2 (1 – 2.5)	
	WTE (Median (IQR*))	1.0 (0.9 – 2.2)	
	WTE per 100 stroke patients (Median (IQR*)	1.0 (0.4 - 2.5)	
	Carries out 6 month reviews	11 (68.8%)	

^{*} Inter-Quartile Range

4.2.6.2 Access to therapy staff

Therapy representation within outpatient services appears to be highest within the physiotherapy discipline with 70% of outpatient functions having at least one physiotherapist. Access to Occupational therapy and Speech and Language Therapy is lower at 44% and 36% respectively; with the number of Speech and Language Therapists Whole Time Equivalent (WTE) appearing to be much lower per 100 stroke patients. Access to clinical psychology was reported in only 24% of services.

Table 4.7 Access to therapy staff

taff	National	Your service
	N = 50	
n (% YES)	22 (44.0%)	
Individuals (Median (IQR*))	2 (1 - 3)	
WTE (Median (IQR*))	1.0 (0.5 - 2.2)	
WTE per 100 stroke patients (Median (IQR*)	1.4 (0.4 - 2.1)	
Carries out 6 month reviews	4 (18.2%)	
n (% YES)	35 (70.0%)	
Individuals (Median (IQR*))	3 (2 - 4)	
WTE (Median (IQR*))	1.8 (0.8 - 2.5)	
WTE per 100 stroke patients (Median (IQR*)	2.2 (1.0 - 3.4)	
Carries out 6 month reviews	7 (20.0%)	
n (% YES)	18 (36.0%)	
Individuals (Median (IQR*))	2 (1 - 2)	
WTE (Median (IQR*))	0.7 (0.5 - 1.0)	
WTE per 100 stroke patients (Median (IQR*)	0.6 (0.3 - 0.7)	
Carries out 6 month reviews	1 (5.6%)	
	n (% YES) Individuals (Median (IQR*)) WTE (Median (IQR*)) WTE per 100 stroke patients (Median (IQR*) Carries out 6 month reviews n (% YES) Individuals (Median (IQR*)) WTE (Median (IQR*)) WTE per 100 stroke patients (Median (IQR*) Carries out 6 month reviews n (% YES) Individuals (Median (IQR*)) WTE (Median (IQR*)) WTE (Median (IQR*))	N = 50 n (% YES) 22 (44.0%) Individuals (Median (IQR*)) 2 (1 - 3) WTE (Median (IQR*)) 1.0 (0.5 - 2.2) WTE per 100 stroke patients (Median (IQR*) 1.4 (0.4 - 2.1) Carries out 6 month reviews 4 (18.2%) n (% YES) 35 (70.0%) Individuals (Median (IQR*)) 3 (2 - 4) WTE (Median (IQR*)) 1.8 (0.8 - 2.5) WTE per 100 stroke patients (Median (IQR*) 2.2 (1.0 - 3.4) Carries out 6 month reviews 7 (20.0%) n (% YES) 18 (36.0%) Individuals (Median (IQR*)) 2 (1 - 2) WTE (Median (IQR*)) 0.7 (0.5 - 1.0) WTE per 100 stroke patients (Median (IQR*) 0.6 (0.3 - 0.7)

^{*} Inter-Quartile Range

4.2.6.3 Access to other disciplines

Table 4.8 Access to other staffing disciplines

Access to other		National	Your service
disciplines (Q1.10)			
Clinical Psychologist	n (% YES)	12 (24.0%)	
	Individuals (Median (IQR*))	1 (1 - 2)	
	WTE (Median (IQR*))	0.6 (0.3 - 1.0)	
	WTE per 100 stroke patients (Median (IQR*)	0.5 (0.2 - 0.7)	
Rehabilitation/Therapy	n (% YES)	28 (56.0%)	
Assistant	Individuals (Median (IQR*))	2 (1.5 - 4)	
	WTE (Median (IQR*))	1.5 (0.5 - 2.5)	
	WTE per 100 stroke patients (Median (IQR*)	1.6 (0.8 - 3.6)	
Dietitian	n (% YES)	7 (14.0%)	
	Individuals (Median (IQR*))	1 (1 - 2)	
	WTE (Median (IQR*))	0.8 (0.3 – 2.0)	
	WTE per 100 stroke patients (Median (IQR*)	0.7 (0.3 - 2.1)	
Family and Carer	n (% YES)	8 (16.0%)	
Support Worker	Individuals (Median (IQR*))	1.5 (1 – 2)	
	WTE (Median (IQR*))	1.0 (0.9 – 1.4)	
	WTE per 100 stroke patients (Median (IQR*)	0.9 (0.5 - 1.1)	
	Carries out 6 month reviews	2 (25.0%)	
Orthotics	n (% YES)	10 (20.0%)	
Orthoptics	n (% YES)	8 (16.0%)	
Podiatry	n (% YES)	7 (14.0%)	
Other**	n (% YES)	1 (2.0%)	
*			

^{*} Inter-Quartile Range

Six month reviews were not carried out by Clinical psychologists, rehabilitation assistants, Dietitians, Orthotics, Orthoptics, Podiatry or Other disciplines.

Only one outpatient service reported being able to give their stroke patients access to a social worker. You are this service:

^{**} Rehabilitation Consultant

4.2.7 Capacity and workload of services

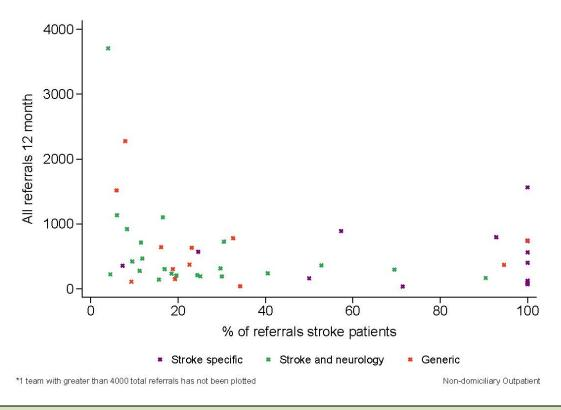
Table 4.9 Number of patients referred and treated

Number of patient referrals	National	Your service
(Q1.6, 1.7 & 1.8)	Median (IQR*)	
Number of stroke patients <u>treated</u> in last 7 days	10.5 (5 - 21)	
Number of ALL patients referred in last 12 calendar months	357.5 (190 - 735)	
Number of stroke patients referred in last 12 calendar months	86.5 (48 - 182)	
Percentage of total referrals that were stroke	24.8%	
	(11.8% - 90.4%)	

^{*}Inter-Quartile Range

Figure 4.4 shows the relationship between the total number of referrals received by outpatient services and the percentage of those that were stroke.

Figure 4.4 Outpatient care - Relationship between total referrals and percentage of stroke referrals



Stroke patients make up a variable proportion of total numbers of referrals in the different services described – even in some 'stroke specific' services.

4.2.8 Staff education

Percentages within this section are given out of those services which had at least one nurse, therapist and rehabilitation assistant.

Table 4.10 Training for nurses, therapists and rehabilitation assistants

Training for nurses, therapists and rehabilitation/therapy	National	Your service
assistants		
(Q1.20, 1.21 & 1.22)		
Opportunity for nurses to attend training (N=16)	12 (75.0%)	
Median number of sessions	2 (1.5 – 4)	
Opportunity for therapists to attend training (N=39)	36 (92.3%)	
Median number of sessions	5.5 (3 – 11)	
Opportunity for rehabilitation/therapy assistants to attend	24 (85.7%)	
training (N=28)	24 (65.7%)	
Median number of sessions	2.5 (2 – 4)	

4.2.9 Multi-disciplinary team (MDT) meetings

Under half (40%) of outpatient service functions are discussing their patients at formal multi-disciplinary team meetings. This is likely to reflect the uni-disciplinary nature of such services – with physiotherapy as a single discipline being predominant.

Table 4.11 Multi-disciplinary team meetings – frequency and representation

Frequency and representation	on of MDT meeting (Q1.23)	National	Your service
		N = 50	
Patients discussed at a MDT	Yes	20 (40.0%)	
meeting	No	30 (60.0%)	
If yes, how frequently do	Less than once a week	5 (25.0%)	
these meetings take place	Once a week	13 (65.0%)	
	Twice a week	2 (10.0%)	
Disciplines which regularly at	tend these meetings (more	National	Your service
than one option could be sele	ected):	N = 20	
Clinical	osychologists	5 (25.0%)	
Dietitiar	1	2 (10.0%)	
Occupat	ional Therapist	15 (75.0%)	
Physioth	nerapists	16 (80.0%)	
Social W	orker/	1 (5.0%)	
Doctor		6 (30.0%)	
Nurse		9 (45.0%)	
Speech	& Language Therapy	6 (30.0%)	
Rehabili	tation/Therapy assistant	12 (60.0%)	
Family/0	Carer support worker	3 (15.0%)	
Other*		2 (10.0%)	

^{*} Neuroradiologist and Stroke Specialist Nurse

No outpatient services held multi-disciplinary team meetings more than twice a week.

Orthotics, Orthoptics and Podiatry disciplines did not attend multi-disciplinary meetings within Outpatient services.

4.2.10 Time limits to service

Only five (10%) of the outpatient services stated a time limit to their service, with 3 of these being measured by duration (between 1-6 months) and 2 by number of appointments. This reflects the nature of specialist outpatient services managing long term conditions which continue to follow patients on the basis of clinical need.

Table 4.12 Time limits to outpatient services

Time limits to service (Q1.16)	National	Your service
	N=50	
Outpatient functions with a time limit to their service	5 (10.0%)	
If time limited is measured by duration (months):	3 (60.0%)	
1-3 Months	2 (66.7%)	
4-6 Months	1 (33.3%)	
If time limit is measured by number of appointments:	2 (40.0%)	
6-10 Sessions	2 (100.0%)	

Time limits (by duration and appointments) which were not selected by any outpatient services have not been shown in this table.

4.2.11 Treatment of patients in care homes

Many (82%) outpatient services are treating stroke patients residing within care homes.

Table 4.13 Outpatient service in-reaching into care homes

Treatment of patients within care homes	National	Your service
(Q1.12)	N=50	
Yes	41 (82.0%)	
No	9 (18.0%)	-

4.2.12 Information and training for stroke survivors and their carers

4.2.12.1 Joint care plan and access to written rehabilitation plan

Table 4.14 Access to joint care and written rehabilitation plans

Access to discharge plan and written rehabilitation plan	National	Your service
(Q1.14 & 1.15)	N = 50	
Patients discharged with a joint care plan	19 (38.0%)	
Patients given access to their written rehabilitation plan	34 (68.0%)	

4.2.12.2 Information availability

NICE Quality Standard: Carers of people with stroke are provided with written information about the patient's diagnosis and management plan, and sufficient practical training to enable them to provide care.

Table 4.15 Information for stroke patients

Information which is made able to patients	National	Your service
(more than one option could be selected) (Q1.18)	N = 50	
Patient versions of national and/or local guidelines/standards	22 (44.0%)	
Social Services local Community Care arrangements	29 (58.0%)	
The Department for Work and Pensions	24 (48.0%)	
Information on stroke	45 (90.0%)	
Secondary prevention advice	41 (82.0%)	
Local and national patient organisations (eg Stroke Association)	44 (88.0%)	

The outpatient environment is an ideal opportunity for patients to access patient related information and given the widely available nature of such written materials it is a 'lost opportunity' that such information is not provided in all outpatient settings. This is a priority for services to review locally.

4.2.12.3 Self-management and training

Recommendation – Stroke Guidelines (Fourth Edition) Self-efficacy training

All patients should be offered training in self-management skills, to include active problemsolving and individual goal setting.

Within outpatient services over half (64%) are offering their stroke patients access to self-management tools and courses.

Table 4.16 Access to self-management tools

Access to self-management tools and courses	National	Your service
(Q1.19)	N = 50	
Patients offered access to self-management	32 (64.0%)	
tools and courses		

4.2.13 Participation in the clinical component of SSNAP

Of the 50 outpatient services who participated in the audit, 24 (48%) were already registered and/or submitting data to the SSNAP clinical audit.

Your service is participating in SSNAP:

4.2.14 Service Commissioning

Your service is commissioned by:

Is your service included in this section:

Next section on page 136.

Section 5. Domiciliary services

Early Supported Discharge, Community Rehabilitation Team and Domiciliary only service data

Recommendation – Stroke Guidelines (Fourth Edition)

Early Supported Discharge (ESD) services

Transfers of care – discharge from hospital

3.8, 3.8.1 - E

Provide early supported discharge to patients who are able to transfer independently or with the assistance of one person. Early supported discharge should be considered a specialist stroke service and consist of the same intensity and skill mix as available in hospital, without delay in delivery.

Domiciliary services are multi-disciplinary services which treat stroke survivors within their own homes or the home of their family/carer. They are often divided into three distinct groups – Early Supported Discharge (ESD), longer term Community Rehabilitation Teams (CRT) and domiciliary only (not ESD/CRT) services. The services they provide should be designed around the needs of each individual stroke survivor and their family and be appropriate for all ages.

Early Supported Discharge (ESD)

ESD services treat patients immediately after discharge from inpatient care and offer therapy at the same level of intensity as inpatient care (45 minutes, every working day). They should be stroke specific and delivered by a multi-disciplinary team with specialist stroke skills.

Community Rehabilitation Teams (CRT)

Community Rehabilitation Teams are often considered a step down from ESD, although where a patient does not require that higher level of therapy intensity they can be referred straight to a community rehabilitation team from inpatient care. They provide access to a variety of disciplines for longer term rehabilitation.

Domiciliary only (not ESD/CRT)

Domiciliary only teams are more generic intermediate care and reablement services who often have no stroke or neurology specific inclusion criteria.

Domiciliary service results

Case studies

It is important to encourage active participation of ESD teams in the clinical component of SSNAP. For those that do, SSNAP provides an array of bespoke reporting outputs on the care patients are receiving by these services and all participating services are benchmarked nationally in order to facilitate continuous service improvement.

Below are two case studies from ESD teams that participate in the SSNAP clinical audit outlining processes they follow to ensure an effective service.

Case Study 1

The Stroke ESD Team at Royal Bournemouth Hospital was established in 2011. Since its launch, the team has consistently supported over 40% of all stroke discharges, leading to a reduction in overall length of stay (from an average of 21 down to 13 days) and contributing to the closure of 20 inpatient beds. The team believe that their effectiveness is the result of many factors. However, key to this is that the team composition broadly follows CLAHRC1 recommendations in terms of both specialism and whole time equivalents. A relatively high proportion of qualified staff allows for a very interdisciplinary, responsive and flexible approach to patient care, which is facilitated by the use of the Goal Attainment Scale2. In addition, staff members are part of a wider stroke and neurology rotation, which builds understanding of the whole pathway and breaks down barriers relating to earlier discharge from hospital.

Although ESD is a dedicated and defined team, they are also fully integrated within the inpatient service. They attend daily ward meetings, and are present on the stroke unit to support with identifying and planning discharge for eligible patients. Crucially, the service works towards a 2 week length of stay; this focusses resources to the immediate post discharge period. The team can therefore provide rehabilitation in the home that truly mimics the intensity that would be provided on a stroke unit, before ensuring a seamless transition into longer term community based rehabilitation and support, for those who need it. In the most recent patient satisfaction survey, 92% of patients were extremely satisfied, and the remaining 8% were satisfied, with the ESD service at Royal Bournemouth Hospital!

1. Fisher, RJ., Gaynor, C., Kerr, M. et al (2011) A Consensus on Stroke – Early Supported Discharge. Stroke, 42, 1392-1397.

2. Turner-Stroke, L (2009) Goal attainment scaling (GAS) in rehabilitation: a practical guide. Clinical Rehabilitation, 23 (4), 362-370

Royal Bournemouth Hospital Early Supported Discharge Team

Domiciliary service results

Case Study 2

Gloucestershire Care Services NHS Trust Early Supported Discharge Team have been participating in the SSNAP post-acute audit process for almost 2 years now. We have been very pleased with our results, which have been useful in demonstrating how we are meeting our key performance indicators. This has been particularly useful as we have changed to a new paperless records system and are working on ways to pull the data efficiently from that. The reports have been pulled from the SSNAP website which we have used at team meetings to feedback to all staff which has provided to be very positive.

We have a dedicated discharge planner who facilitates discharges from the acute wards to ESD and does the planning and timetabling for the team. This frees up a huge amount of clinical time for both the therapists and rehabilitation assistants, and allows us to spend longer visiting our patients. We have also commenced mobile working, so each team member has a laptop and can do all necessary paperwork 'out in the field' – be that in the patient's home, the car, a community hospital or their own home. Everyone comes back to base for weekly team meetings and for supervision etc but this has increased the efficiency, especially considering the large distances covered in our rural patch.

We input all of our SSNAP data as we discharge the patients from the ESD service, where they will have had up to 6 weeks of input. In the patients home packs we keep a record sheet for staff to complete on each visit with how long they were with the patient and a brief description of the activities completed. This allows our administration staff to input the data on to SSNAP with precisely how many sessions and how many minutes of each therapy the patient received. On our electronic records we record the Rankin score when we discharge the patient so that is also easily accessible.

We have found SSNAP to be a useful audit to participate in and it adds to our data production.

Gloucestershire Care services NHS Trust Early Supported Discharge Team

5.1 Participation and location of services

Figure 5.1 shows the location of participating domiciliary services. 20 Early Supported Discharge (ESD) services, 43 community rehabilitation teams and 16 domiciliary only services were identified for the post-acute provider audit but did not submit data. Some domiciliary services (ESD and Community Rehabilitation Teams) had multiple bases within the same area. Where this was the case we have given the first post-code submitted to create the point on this map. Zoomed in versions of the Greater Manchester and London areas have also be given.

Figure 5.1 Location of participating domiciliary services Location of participating domiciliary services ESD CRT DOM Greater Manchester London

5.2 Domiciliary service characteristics

5.2.1 Stroke Specific Services

The National Stroke Guidelines published in 2012 recommend that all ESD services should be stroke specific. Of those that participated 8 (6%) are currently offering a generic service. However, it was reported by commissioners in Phase 1 of the post-acute organisational audit that 16% of ESD services were generic, so this is an improvement.

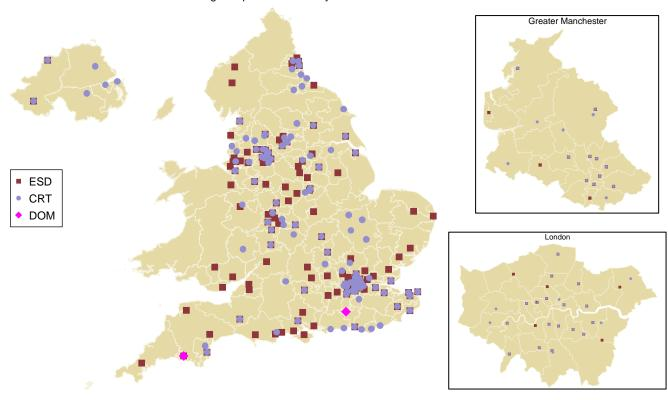
Just under three quarters (71%) of community rehabilitation teams are stroke and/or neurological specific, and domiciliary only services are predominately generic (85%). Figure 5.2 shows the location of participating stroke specific services.

Table 5.1 Stroke specific services

Stroke specific services (Q 1.2 & 1.3)		National	Your service(s)
Early Supported	Stroke Specific	134 (94.4%)	
Discharge N=142	Generic	8 (5.6%)	
Community	Stroke Specific	63 (38.0%)	
Rehabilitation N=166	Stroke and Neurology	55 (33.1%)	
	Generic	48 (28.9%)	
Domiciliary only N=13	Stroke Specific	1 (7.7%)	
	Stroke and Neurology	1 (7.7%)	
	Generic	11 (84.6%)	

Figure 5.2 Location of stroke/neurological specific domiciliary services.

Location of stroke/neurological specific domiciliary services



Figures 5.3, 5.4 and 5.5 show the areas of England, Wales and Northern Ireland which have at least one participating ESD, community rehabilitation or domiciliary only services. The area boundaries are based on commissioner boundaries. For those services not commissioned by a Clinical Commissioning Group (CCG), Local Health Board (LHB) or Local Commissioning Groups (LCG), the service's post-code was used to place them within a boundary.

Figure 5.3 Areas with at least one participating ESD services

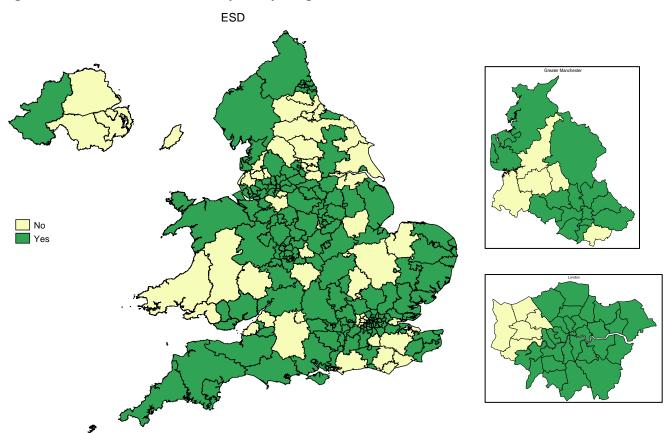


Figure 5.4 Areas with at least one participating Community Rehabilitation Teams

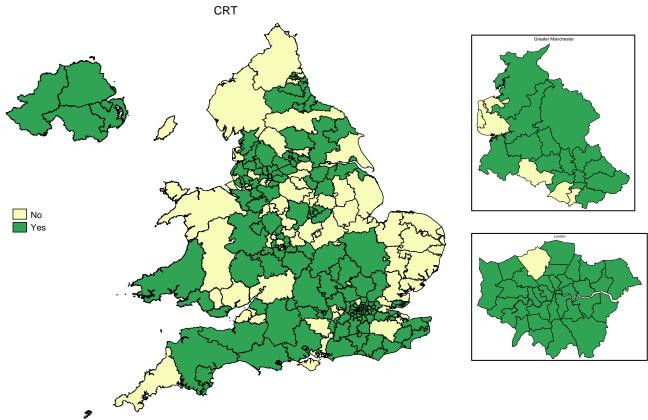
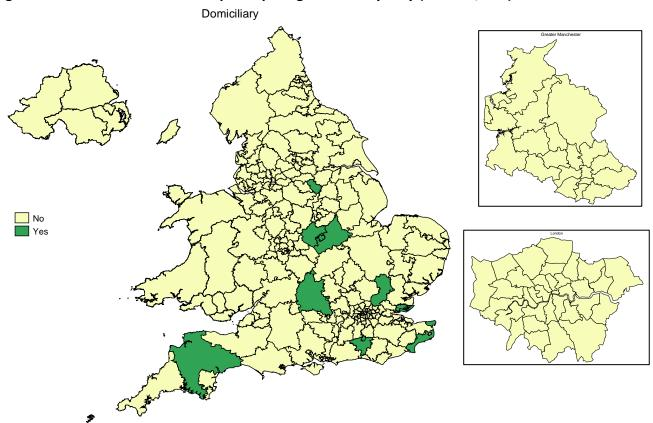


Figure 5.5 Areas with at least one participating Domiciliary only (not ESD/CRT) services



5.2.2 Waiting Times

Domiciliary only services have the longest median waiting time for both assessment/triage review and treatment following discharge/referral from other services. Median waiting times for both are three or four times longer than those for ESD and community rehabilitation, who are reviewing and treating their stroke patients very quickly.

Table 5.2 Domiciliary service median waiting times

Waiting times between discharge/referral and triage review	National	Your service(s)
(in days) (Q1.11)	Median	
	(IQR*)	
Early Supported Discharge (ESD) N=142	1 (1 – 2)	
Community Rehabilitation Team (CRT) N=166	3 (1 – 5)	
Domiciliary only N=13	12 (1 – 21)	
Waiting times between discharge/referral and treatment (in	National	Your service(s)
days) (Q1.11)	Median	
	(IQR*)	
Early Supported Discharge (ESD) N=142	1 (1 – 2)	
Community Rehabilitation Team (CRT) N=166	6 (3 – 14)	
Domiciliary only N=13	20 (6 – 56)	
·		

^{*} Inter-Quartile Range

Standard for waiting times

Early Supported Discharge (ESD) teams should triage and treat the next day or within 24 hours of hospital discharge. All other post- acute stroke services should be triaging referrals within 14 days of receipt and offering treatment within 90 days of referral depending on individual patient need.

Figures 5.6 - 5.9 show the national spread of waiting times to assessment/triage review and treatment for ESD and community rehabilitation services. Waiting times which fall within the new standard have been highlighted in blue in each of these figures. The dashed line indicates your service.

Figure 5.6 Early Supported Discharge (ESD) – National spread of waiting times to assessment/triage review

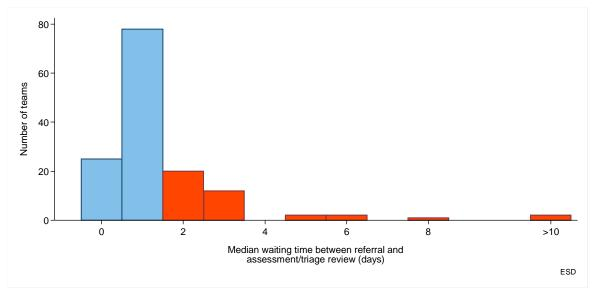


Figure 5.7 Early Supported Discharge (ESD) - National spread of waiting times to treatment

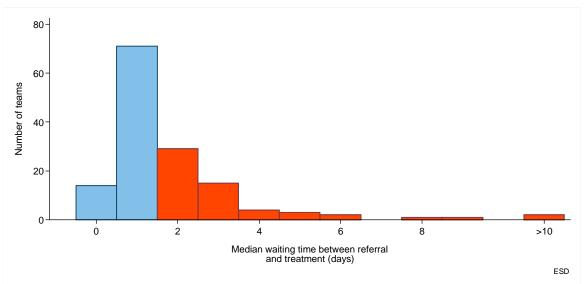


Figure 5.8 Community Rehabilitation Team (CRT) - National spread of waiting times to assessment/triage review

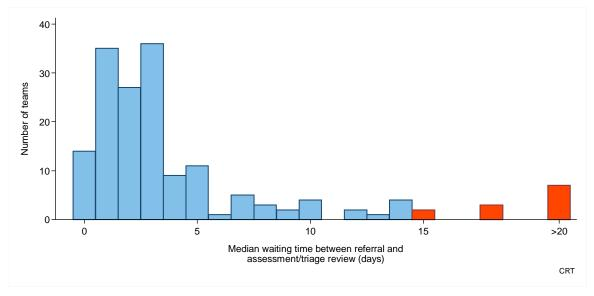


Figure 5.9 Community Rehabilitation Team (CRT) - National spread of waiting times to treatment

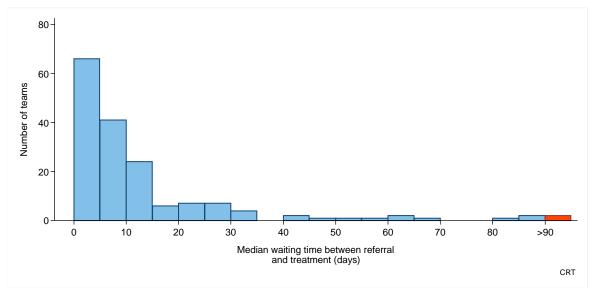
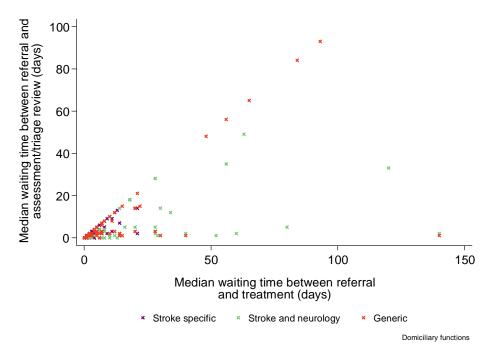


Figure 5.10 shows the correlation between waiting times to assessment/triage review and to treatment for all domiciliary services.

Figure 5.10 All domiciliary services - Relationship between waiting times for assessment/triage review and for treatment



The frequency scattergraphs in figures 5.11 and 5.12 show the correlation between waiting times to assessment/triage review and to treatment specifically for ESD and community rehabilitation teams. The bigger the dot the more teams have the same combinations of waiting times.

Figure 5.11 Early Supported Discharge (ESD) – Relationship between waiting times to assessment/triage review and to treatment

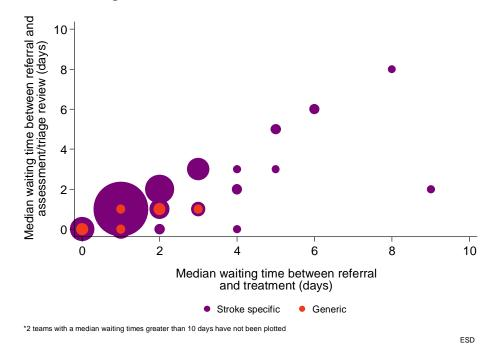
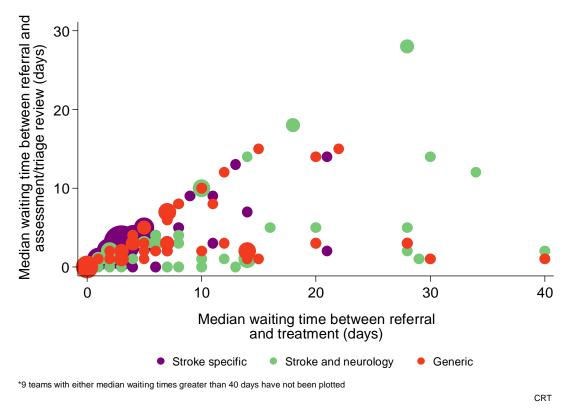


Figure 5.12 Community Rehabilitation Team (CRT) - Relationship of waiting times to assessment/triage review and to treatment



Median waiting time between discharge/referral and assessment/triage review (and treatment in many ESDs) appear to match the results coming through from the SSNAP clinical audit and the number of days between discharge from inpatient care to first direct contact with domiciliary teams. The results from the SSNAP clinical audit for October 2014 to March 2015 show a median waiting time for patients of 1 day (0-3 Inter-Quartile Range).

5.2.3. 7-day working

Nearly all domiciliary services identified in the audit offer a service to their stroke patients 5 or more days a week.

Table 5.3 Availability of domiciliary services

Number of days per week service i	National	Your service(s)	
Early Supported Discharge (ESD)	Less than 5 days	2 (1.4%)	
N=142	5 days per week	84 (59.2%)	
	6 days per week	15 (10.6%)	
	7 days per week	41 (28.9%)	
Community Rehabilitation Team	Less than 5 days	5 (3.0%)	
(CRT)	5 days per week	123 (74.1%)	
N=166	6 days per week	4 (2.4%)	
	7 days per week	34 (20.5%)	
Domiciliary only	5 days per week	5 (38.5%)	
N=13	6 days per week	1 (7.7%)	
	7 days per week	7 (53.8%)	

No domiciliary only services offered a service on less than 5 days per week.

5.2.4 Staffing numbers

Services reported on the range and availability of staffing disciplines their stroke patients had access to. This information includes the number of individuals for that discipline and their Whole Time Equivalent (WTE). Where staff cover multiple service types, services were asked to split the WTE according to how much time disciplines were spending working within each function. Where access was by formal arrangement with other services/organisations audit leads were asked to provide the WTE for the time that discipline spent working as part of their service alone.

In order to enable staffing levels to be comparable across different sized services they have been additionally presented as ratios of staff per 100 stroke patient referrals in the last 12 calendar months.

5.2.4.1 Access to medical and nursing cover

Only a few domiciliary services were able to provide their stroke patients with access to doctors and around half with access to nurses.

Table 5.4: Access to medical and nursing cover

Access to me	edical and nursing cover (Q1.10)	Early Supported	Your service	Community	Your service	Domiciliary only	Your service
		Discharge (ESD)		Rehabilitation		N=13	
		N=142)		N=166			
Doctor	n (% YES)	27 (19.0%)		14 (8.4%)		2 (15.4%)	
	Individuals (Median (IQR*))	1 (1 – 2)		1 (1 – 1)		1 (1 – 1)	
	WTE (Median (IQR*))	0.1 (0.1 – 0.2)		0.2 (0.1 – 0.6)		0.1 (0.1 – 0.1)	
	WTE per 100 stroke						
	patients	0.1 (0.0 - 0.2)		0.5 (0.1 - 1.3)		0.4 (0.1 - 0.6)	
	Median (IQR*)						
	Carries out 6 month reviews	2 (7.4%)		1 (7.1%)		0 (0.0%)	
Nurse	n (% YES)	86 (60.6%)		87 (52.4%)		5 (38.5%)	
	Individuals (Median (IQR*))	1 (1 – 2)		2 (1 – 3)		1 (1 – 1)	
	WTE (Median (IQR*))	1.0 (0.5 – 1.4)		1.0 (0.6 – 2.6)		1.0 (1.0 – 1.0)	
	WTE per 100 stroke						
	patients	0.6 (0.3 - 0.9)		0.7 (0.3 - 6.2)		0.9 (0.9 - 2.6)	
	Median (IQR*)						
	Carries out 6 month reviews	40 (46.5%)		35 (40.2%)		2 (40.0%)	

5.2.4.2 Access to therapy staff

Again, access to Speech and Language therapists is lower than access to Occupational Therapy and Physiotherapy, more significantly in the domiciliary only services. Per 100 stroke patients, WTE for speech and language therapy appears to be around half that of Occupational Therapy and Physiotherapy, or less.

Table 5.5: Access to therapy staff

Access to therapy	staff (Q1.10)	Early Supported Your service	Community Your service	Domiciliary only Your service
		Discharge (ESD)	Rehabilitation	N=13
		N=142)	N=166	
Occupational	n (% YES)	142 (100.0%)	164 (98.8%)	12 (92.3%)
Therapists	Individuals (Median (IQR*))	2 (1 – 3)	3 (2 – 4)	3.5 (2 - 5)
	WTE (Median (IQR*))	1.6 (1.0 – 2.2)	2.0 (1.1 – 3.0)	3.0 (1.5 - 3.8)
	WTE per 100 stroke patients (Median (IQR*))	1.0 (0.7 - 1.7)	1.3 (0.7 - 3.4)	4.8 (1.1 - 8.8)
	Carries out 6 month reviews	20 (14.1%)	24 (14.6%)	1 (8.3%)
Physiotherapists	n (% YES)	142 (100.0%)	165 (99.4%)	12 (92.3%)
	Individuals (Median (IQR*))	2 (2 – 3)	3 (2 – 6)	3.5 (2 - 5.5)
	WTE (Median (IQR*))	1.8 (1.0 – 2.4)	2.4 (1.4 – 4.0)	2.7 (2.0 - 4.6)
	WTE per 100 stroke patients (Median (IQR*)	1.2 (0.8 - 1.7)	1.6 (0.8 - 4.9)	3.4 (1.4 - 10.8)
	Carries out 6 month reviews	20 (14.1%)	23 (13.9%)	1 (8.3%)
Speech and	n (% YES)	138 (97.2%)	124 (74.7%)	3 (23.1%)
Language Therapists	Individuals (Median (IQR*))	1 (1 – 2)	2 (1 – 3)	2 (1 - 2)
	WTE (Median (IQR*))	1.0 (0.5 – 1.0)	1.0 (0.6 – 1.8)	1.0 (0.5 - 1.5)
	WTE per 100 stroke patients (Median (IQR*)	0.5 (0.3 - 0.9)	0.7 (0.4 - 1.6)	0.7 (0.5 - 0.9)
	Carries out 6 month reviews	16 (11.6%)	19 (15.3%)	1 (33.3%)

^{*} Inter-Quartile Range

5.2.4.3 Access to other staffing disciplines

Table 5.6: Access to other staffing disciplines

Access to other staffin	ng disciplines	Early Supported	Your service	Community	Your service	Domiciliary only	Your service
(Q1.10)		Discharge (ESD)		Rehabilitation		N=13	
		N=142		N=166			
Clinical Psychology	n (% YES)	64 (45.1%)		74 (44.6%)		3 (23.1%)	
	Individuals (Median (IQR*))	1 (1 - 2)		1 (1 - 2)		1 (1 - 1)	
	WTE (Median (IQR*))	0.5 (0.2 - 0.7)		0.5 (0.3 – 1.0)		0.6 (0.1 – 1.0)	
	WTE per 100 stroke patients (Median (IQR*)	0.3 (0.2 - 0.7)		0.3 (0.1 - 0.7)		0.2 (0.1 - 0.9)	
	Carries out 6 month reviews	6 (9.4%)		6 (8.1%)		0 (0.0%)	
Social Worker	n (% YES)	17 (12.0%)		24 (14.5%)		4 (30.8%)	
	Individuals (Median (IQR*))	1 (1 - 2)		1 (1 - 2)		1.5 (1 - 3.5)	
	WTE (Median (IQR*))	0.8 (0.5 – 1.0)		1.0 (0.5 - 1.3)		1.5 (0.7 – 3.0)	
	WTE per 100 stroke patients (Median (IQR*)	0.8 (0.5 - 1.0)		0.5 (0.3 - 1.9)		1.9 (0.4 - 5.1)	
	Carries out 6 month reviews	1 (5.9%)		2 (8.3%)		0 (0.0%)	

Table 5.6 continued: Access to other staffing disciplines

Access to other sta	ffing disciplines	Early Supported Your service	Community Your service	Domiciliary only Your service
(Q1.10)		Discharge (ESD)	Rehabilitation	N=13
		N=142	N=166	
Rehabilitation/	n (% YES)	132 (93.0%)	158 (95.2%)	12 (92.3%)
Therapy Assistant	Individuals (Median (IQR*))	3 (2 - 5)	3 (2 - 5)	2 (2 - 12)
	WTE (Median (IQR*))	2.0 (1.5 - 3.9)	2.6 (1.5 – 4.0)	2.0 (1.7 - 10.1)
	WTE per 100 stroke patients (Median (IQR*)	1.6 (1.0 - 2.5)	1.6 (1.0 - 3.7)	3.7 (1.8 - 10.1)
	Carries out 6 month reviews	17 (12.9%)	15 (9.5%)	0 (0.0%)
Dietitian	n (% YES)	47 (33.1%)	58 (34.9%)	2 (15.4%)
	Individuals (Median (IQR*))	1 (1 - 1)	1 (1 - 1)	1 (1 - 1)
	WTE (Median (IQR*))	0.3 (0.2 - 0.6)	0.5 (0.2 – 1.0)	1.0 (1.0 – 1.0)
	WTE per 100 stroke patients (Median (IQR*)	0.2 (0.1 - 0.4)	0.3 (0.1 - 0.8)	0.6 (0.3 - 0.9)
	Carries out 6 month reviews	1 (2.1%)	3 (5.2%)	0 (0.0%)
Family and Carer	n (% YES)	35 (24.6%)	33 (19.9%)	1 (7.7%)
Support Worker	Individuals (Median (IQR*))	1 (1 – 2)	1 (1 – 2)	1 (1 – 1)
	WTE (Median (IQR*))	1.0 (0.8 – 1.0)	1.0 (0.8 – 1.0)	1.0 (1.0 – 1.0)
	WTE per 100 stroke patients (Median (IQR*)	0.8 (0.5 - 1.1)	0.5 (0.4 - 0.8)	0.9 (0.9 - 0.9)
	Carries out 6 month reviews	8 (22.9%)	4 (12.1%)	0 (0.0%)

Table 5.6 continued: Access to other staffing disciplines

Access to other st	affing disciplines	Early Supported	Your service	Community	Your service	Domiciliary only	Your service
(Q1.10)		Discharge (ESD)		Rehabilitation		N=13	
		N=142		N=166			
Orthotics	n (% YES)	24 (16.9%)		23 (13.9%)		0 (0.0%)	
Orthoptics	n (% YES)	23 (16.2%)		13 (7.8%)		0 (0.0%)	
Podiatry	n (% YES)	16 (11.3%)		16 (9.6%)		0 (0.0%)	
Other	n (% YES)	25 (17.6%)*		29 (17.5%)**		3 (23.1%)***	
	Carries out 6 month reviews	9 (36.0%)		11 (37.9%)		1 (33.3%)	

^{*} Spasticity clinic, CBT, Counsellor (2), Psychological therapist (2), Outreach team, Stroke Association (4), Peer Supporters, Locum Staff (2), 6 month assessment review team, Stroke Coordinator, Stroke Navigator, Social Services, District Nurse, Continence Advisor, Complex Case Management, Clinical Team Leader and Administrator, Re-referral Co-ordinator, Stroke Specialist Nurse (3), Specialist Mental Health Nurse, Consultant, Healthcare Assistant

Orthotics, Orthoptics and Podiatry disciplines did not carry out 6 month reviews in any of the domiciliary services.

Access to a full multi-disciplinary team is generally lacking in all three types of domiciliary service. Strikingly there is very poor access to nursing as part of Early Supported Discharge teams. Nursing expertise plays a key role in rehabilitation after stroke and especially in the management of common co-morbidities such as incontinence, medicine and pain management. Social work access is also poor. Introduction of joint health and social care budgets may be useful in trying to address this.

^{**} CBT, Red Cross, Stroke Co-ordinator (3), Clinical Support Workers, Carers, (Stroke) 6 month reviewer (2), Mental Health professionals (3), Stroke Association (3), Counsellor (2), Stroke Navigator, Social Services, Community Matron, GP with specialist interest, Rehabilitation Consultant, Administrator (2), Continence Advisor, Complex Case Manager, Clinical Team leader, Age Connects (2), Work Placement Consultant, Stroke Specialist Nurse (2), Secretary, Assistant Psychologist

^{***} Assistant practitioner (2), Social Service Officer

5.2.5 Capacity and workload of services

Table 5.7 Number of patients referred and treated

Number of pat	ient referrals (Q1.6, 1.7 & 1.8)	National M (IQR)	Your service(s)
Early Supported	Number of stroke patients <u>treated</u> in last 7 calendar days	15 (7 - 27)	
Discharge (ESD)	Number of <u>ALL patients referred</u> in last 12 calendar months	153.5 (95 - 291)	
N=142	Number of <u>stroke patients referred</u> in last 12 calendar months	138.5 (85 - 220)	
	Percentage of total referrals that were stroke	100.0%	
		(98.8%-100%)	
Community Rehabilitation	Number of stroke patients <u>treated</u> in last 7 calendar days	20.5 (8 - 34)	
Team (CRT) N=166	Number of <u>ALL patients referred</u> in last 12 calendar months	438 (202 - 859)	
	Number of <u>stroke patients referred</u> in last 12 calendar months	138 (70 - 235)	
	Percentage of total referrals that were stroke	42.6%	
		(10.2%-100%)	
Domiciliary only	Number of stroke patients <u>treated</u> in last 7 calendar days	3 (3 - 6)	
N=13	Number of <u>ALL patients referred</u> in last 12 calendar months	876 (346 - 1557)	
	Number of <u>stroke patients referred</u> in last 12 calendar months	59 (36 - 106)	
	Percentage of total referrals that were stroke	14.0%	
		(4.1%-30.6%)	

Figures 5.13 and 5.14 below show the correlation between the total number of patient referrals and the percentage of stroke patients referred in the last 12 months for ESD and community rehabilitation services.

Figure 5.13 Early Supported Discharge (ESD) - Relationship between total referrals and percentage of stroke patients

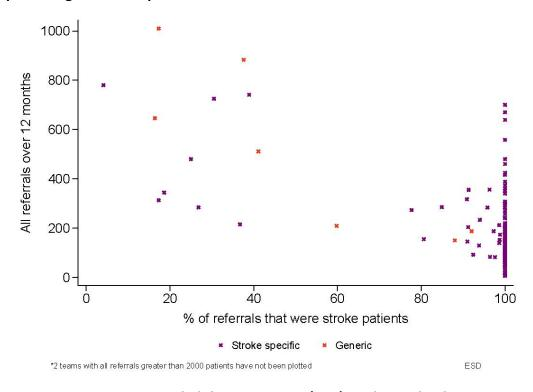
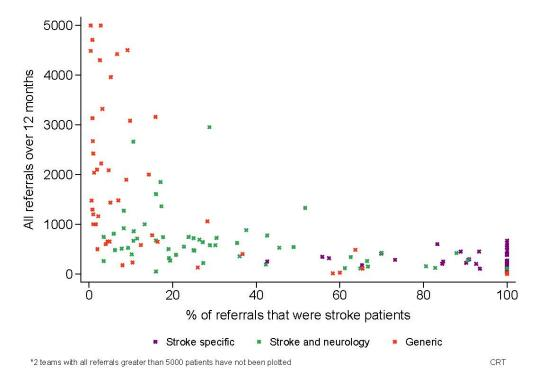


Figure 5.14 Community Rehabilitation Teams (CRT) - Relationship between total referrals and percentage of stroke patients



Figures 5.15 and 5.16 show the relationship between total patient referrals (in the 12 calendar months preceding the audit day of 1 April 2015) to ESD and community rehabilitation teams against total Whole Time Equivalent (WTE) staff.

Figure 5.15 Early Supported Discharge (ESD) - Relationship between total referrals and total WTE of staff

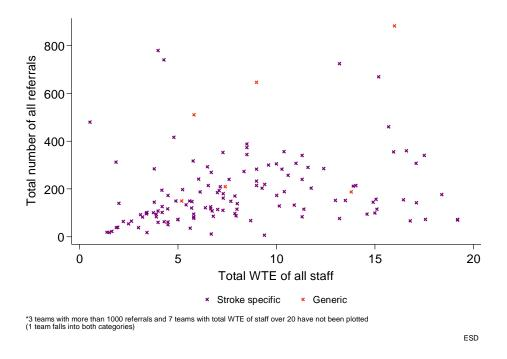
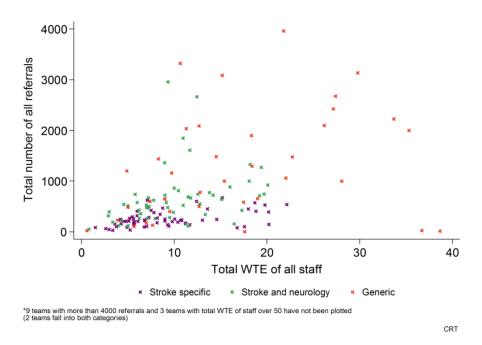


Figure 5.16 Community Rehabilitation Team (CRT) – Relationship between total referrals and total WTE of staff



Figures 5.17 and 5.18 show the national spread of number of patients treated in the 7 days preceding the audit date (1 April 2015). A ratio of this has been given by 100 stroke patient referrals in the last 12 calendar months to enable comparison of services of different sizes and capacity. These figures give an indication of turnover of patients throughout the year.

Figure 5.17 Early Supported Discharge (ESD) - National range of patients treated in the last 7 days per 100 stroke patient referrals

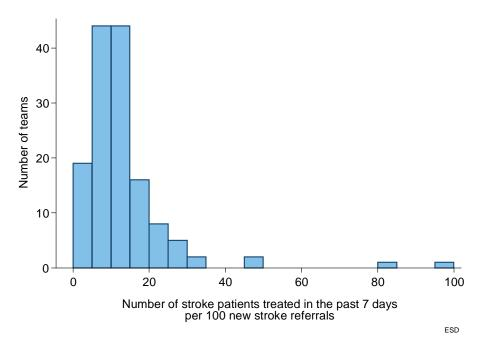
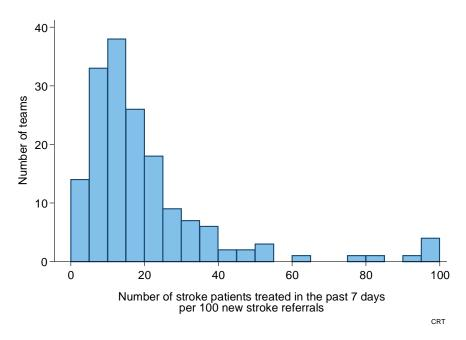


Figure 5.18 Community Rehabilitation Team (CRT) - National range of patients treated in the last 7 days per 100 stroke patient referrals



If you have an ESD and/or community rehabilitation service, the vertical black line shows your service's location within the national range in each of the figures above.

5.2.6 Staffing configurations

Early Supported Discharge (ESD) and community rehabilitation (CRT) services have 93% and 95% with access to what is considered to be the core staffing disciplines (Occupational Therapists, Physiotherapists and rehabilitation assistants). For both types of service a high proportion have the core staff plus a Speech and Language Therapist. Combinations which include the core staff and other staffing disciplines are under 50% for all.

Table 5.8 shows what staffing combinations are found with Early Supported Discharge services. Table 5.9 shows that of community rehabilitation teams.

Table 5.8 Early Supported Discharge (ESD) service staffing combinations

Professional group included in Early Supported Discharge staffing access:	Total number of services within this composite N=142	Your service(s)
Occupational therapist, Physiotherapist and rehabilitation assistant	132 (93.0%)	
+ a Speech and Language therapist	129 (90.8%)	
+ a Psychologist	60 (42.3%)	
+ a dietitian	43 (30.3%)	
+ a doctor	26 (18.3%)	
+ any or all of orthotics, orthoptics and podiatry	26 (18.3%)	
+ a Social worker	15 (10.6%)	

Table 5.9 Community Rehabilitation (CRT) service staffing combinations

Professional group included in community rehabilitation staffing access:	Total number of services within this composite N= 166	Your service(s)
Occupational therapist, Physiotherapist and rehabilitation assistant	157 (94.6%)	
+ a Speech and Language therapist	118 (71.1%)	
+ a Psychologist	73 (44.0%)	
+ a dietitian	55 (33.1%)	
+ any or all of orthotics, orthoptics and podiatry	25 (15.1%)	
+ a Social worker	23 (13.9%)	
+ a doctor	13 (7.8%)	

5.2.7 Staff education

Over 80% of Early Supported Discharge (ESD) and Community Rehabilitation Teams (CRT) are offering their nurses access to training, with the median number of sessions being attended also lower than that of therapists and rehabilitation assistants.

The denominator used in table 5.10 is the total number of each service type which had at least one nurse, therapist and rehabilitation assistant.

Table 5.10 Training for nurses, therapists and rehabilitation assistants

Training for nurses, th	erapists and rehabilitation/therapy	National	Your service(s)
assistants in the last 1	2 calendar months (Q1.20, 1.21 & 1.22)		
Early Supported Discharge (ESD)	Opportunity for nurses to attend training (N=86)	80 (93.0%)	
	Median number of sessions	4 (2 – 8)	
	Opportunity for therapists to attend training (N=142)	136 (95.8%)	
	Median number of sessions	13.5 (6 – 30)	
	Opportunity for rehabilitation/therapy assistants to attend training (N=132)	121 (91.7%)	
	Median number of sessions	6 (3 – 16)	
Community Rehabilitation Team	Opportunity for nurses to attend training (N=87)	72 (82.8%)	
(CRT)	Median number of sessions	2 (1 – 6)	
	Opportunity for therapists to attend training (N= 165)	158 (95.8%)	
	Median number of sessions	10 (4 – 22)	
	Opportunity for rehabilitation/therapy assistants to attend training (N= 158)	149 (94.3%)	
	Median number of sessions	4 (2 – 8)	
Domiciliary only	Opportunity for nurses to attend training (N= 5)	3 (60.0%)	
	Median number of sessions	1 (1 – 2)	
	Opportunity for therapists to attend training (N= 12)	11 (91.7%)	
	Median number of sessions	5 (1 – 14)	
	Opportunity for rehabilitation/therapy assistants to attend training (N= 12)	11 (91.7%)	
	Median number of sessions	2 (1 – 10)	

5.2.8 Multidisciplinary team (MDT) meetings

Nearly all Early Supported Discharge (ESD) services (98%) discuss their stroke patients at MDT meetings, with 95% of these taking place at least once a week. Representatives from 73% of ESD teams also attend MDT meetings within acute hospitals in order to discuss patients who will be referred to their service.

82% of Community Rehabilitation Teams (CRT) are holding MDT meetings, with 82% taking place at least once a week. Less than half (46%) of domiciliary only services are holding MDT meetings, however where they do, they are taking place at least once or twice a week.

Table 5.11 Early Supported Discharge (ESD) multi-disciplinary team meetings

Frequency and representation of MDT meetings (Q1.23)		National	Your service(s)
		N = 142	
Patients discussed at a MDT	Yes	139 (97.9%)	
meetings	No	3 (2.1%)	
If yes, how frequently do	Less than once a week	7 (5.0%)	
these meetings take place	Once a week	118 (84.9%)	
	Twice a week	10 (7.2%)	
	More than twice a week	4 (2.9%)	
Disciplines regularly attendin	g these meetings (more than	National	Your service(s)
one option could be selected)	:	N = 139	
Clinical psychol	ogists	50 (36.0%)	
Dietitian		23 (16.5%)	
Occupational TI	nerapist	137 (98.6%)	
Physiotherapist	S	138 (99.3%)	
Social Worker		20 (14.4%)	
Doctor		22 (15.8%)	
Nurse		75 (54.0%)	
Speech & Language Therapy		126 (90.6%)	
Rehabilitation/	Therapy assistant	106 (76.3%)	
Family/Carer su	pport worker	24 (17.3%)	
Other*		24 (17.3%)	

^{*} Stroke Association (4), ESD Manager, Stroke Information Manager, Nurse Consultant, Stroke Co-ordinator, Stroke Navigator, Complex Case Manager, Clinical Team Leader, Stroke Specialist Nurse, Specialist Mental Health Nurse, Community Care, Psychotherapist

Table 5.12 Community rehabilitation (CRT) multi-disciplinary team meetings

•	• •	• •	•
Frequency and representation of MDT meetings (Q1.23)		National	Your service(s)
		N = 166	
Patients discussed at a MDT	Yes	136 (81.9%)	
meeting	No	30 (18.1%)	
If yes, how frequently do	Less than once a week	24 (17.6%)	
these meetings take place	Once a week	102 (75.0%)	
	Twice a week	8 (5.9%)	
	More than twice a week	2 (1.5%)	
Disciplines regularly attending	these meetings (more than	National	Your service(s)
one option could be selected):	•	N = 136	
Clinical psycholo	ogists	57 (41.9%)	
Dietitian		24 (17.6%)	
Occupational Th	erapist	133 (97.8%)	
Physiotherapists	5	136 (100.0%)	
Social Worker		29 (21.3%)	
Doctor		8 (5.9%)	
Nurse		68 (50.0%)	
Speech & Langu	age Therapy	105 (77.2%)	
Rehabilitation/T	herapy assistant	113 (83.1%)	
Family/Carer su	pport worker	22 (16.2%)	
Other*		25 (18.4%)	

^{*}Social Services/Worker (2), Home Care Organiser, Team Leader/Manager (3), Secretary (2), Administrator (2), Stroke Coordinator (2), Mental Health Nurse, Stroke Association (2), Stroke Navigator (2), Community Stroke Team member (2), Complex Case Manager, Rehabilitation Team manager, CPN, Work Placement Consultant, Stroke Specialist Nurse (2), Mental Health professional, Matron, Health trainer, Assistant Psychologist

Table 5.13 Domiciliary only teams multi-disciplinary team meetings

Frequency and representation of MDT meetings (Q1.23)		National	Your service(s)
		N = 13	
Patients discussed at a MDT	Yes	6 (46.2%)	
meeting	No	7 (53.8%)	
If yes, how frequently do	Once a week	4 (66.7%)	
these meetings take place	Twice a week	2 (33.3%)	
Disciplines regularly attending	g these meetings (more than	National	Your service(s)
one option could be selected).	:	N = 6	
Clinical psycholo	ogists	1 (16.7%)	
Dietitian		1 (16.7%)	
Occupational Th	erapist	4 (66.7%)	
Physiotherapists	S	6 (100.0%)	
Social Worker		4 (66.7%)	
Nurse		4 (66.7%)	
Speech & Langu	age Therapy	1 (16.7%)	
Rehabilitation/T	herapy assistant	4 (66.7%)	
Other*		1 (16.7%)	

^{*} Social Services Officer, CPN, Mental Health Occupational Therapist

Doctors and Family and carer support workers did not attend meetings with domiciliary only services. Orthotics, Orthoptics and Podiatry disciplines did not attend meetings within any domiciliary services.

Table 5.14 Early Supported Discharge (ESD) representation at acute hospital MDT meetings

ESD representatives attending	National	Your service(s)
acute hospital MDT meetings	N = 142	
(Q1.13)		
Early Supported Discharge	103 (72.5%)	

5.2.9 Time limits to services

Many (82%) Early Supported Discharge services do have a time limit for their service, in the majority (90%) with this being between 1-3 months.

Table 5.15 Time limited to domiciliary services

Time limits to service (Q	1.16)	National	Your service(s)
Early Supported Discharge (ESD)	ESD services with a time limit to their service	117 (82.4%)	
N=142	If by duration:	112 (95.7%)	
	1-3 Months	105 (93.8%)	
	4-6 Months	4 (3.6%)	
	7-12 Months	1 (0.9%)	
	>12 Months	2 (1.8%)	
	If by appointments	5 (4.3%)	
	6-10 Sessions	2 (40.0%)	
	>15 Sessions	3 (60.0%)	
Community Rehabilitation Team	CRT services with a time limit to their service	65 (39.2%)	
(CRT)	If by duration:	61 (93.8%)	
N-166	1-3 Months	39 (63.9%)	
	4-6 Months	13 (21.3%)	
	7-12 Months	3 (4.9%)	
	>12 Months	6 (9.8%)	
	If by appointments	4 (6.2%)	
	6-10 Sessions	3 (75.0%)	
	>15 Sessions	1 (25.0%)	
Domiciliary only N=13	Domiciliary only services with a time limit to their service	8 (61.5%)	
	If by duration:	7 (87.5%)	
	1-3 Months	6 (85.7%)	
	4-6 Months	1 (14.3%)	
	If by appointments	1 (12.5%)	
	6-10 Sessions	1 (100.0%)	

Time limit options which were not selected by any services have not been shown within this table.

5.2.10 Re-referral

Table 5.16 Re-referral to domiciliary services

Referral to services (C	(1.9)	National	Your service(s)
Early Supported	Can patient be re-referred?	78 (54.9%)	
Discharge (ESD)	If yes this can be done by (more than		
N=142	one option could be selected):		
	Self-referral	31 (39.7%)	
	Hospital	72 (92.3%)	
	GP	43 (55.1%)	
	Other*	36 (46.2%)	
Community	Can patient be re-referred?	152 (91.6%)	
Rehabilitation Team	If yes this can be done by more than		
(CRT)	one option could be selected):		
N=166	Self-referral	99 (65.1%)	
	Hospital	140 (92.1%)	
	GP	145 (95.4%)	
	Other**	118 (77.6%)	
Domiciliary only	Can patient be re-referred?	12 (92.3%)	
N=13	If yes this can be done by (more than		
	one option could be selected		
	Self-referral	5 (41.7%)	
	Hospital	11 (91.7%)	
	GP	12 (100.0%)	
	Other***	11 (91.7%)	

^{*} New Strokes only (1), Other Acute Hospital (2), Stroke Association (4), Clinical Nurse Specialist (2), (Stroke) Consultant (2), Stroke Nurse (2), Therapist (2), (Stroke) Clinic and Community Teams (3), Integrated Care Team, Allied Healthcare Staff (5), Social Services/Worker (6), Stroke Navigator, Community Stroke Specialists, Inpatient MDT members, Anyone (given permission by patient) (3), Any Healthcare professional, Hyper-Acute Stroke Unit, First Response Team, Care home, District Nurse, Re-ablement Team, A&E, Bed Managers

The ability and ease of re-accessing community services is important after stroke as neurological deficits and disabilities may change (e.g. slow recovery of safe swallow, improvements in aphasia or functional motor recovery – as well as deteriorations such as worsening spasticity). Whilst it may only be appropriate for re-referral to Early Supported Discharge (ESD) service in the context of a new stroke episode, access to community rehabilitation and domiciliary teams is key to management of such clinical changes.

^{**}Multi-disciplinary team (3), Community Services (3), Stroke Specialist Nurse (7), Social Services/Worker (25), Stroke Coordinator (2), Stroke Association (9), Voluntary Sector (6), other Health or Social Care professional (39), Allied Health Professional (13), Therapists (6), (Community) Nurses (9), Care Home (5), Anyone (with patient consent (6), (Outpatient) Clinics (4), Wheelchair (2), Stroke Navigator (2), Community Care Team (8), Consultant, Chest, Heart and Stroke, Family Liaison, Intensive Care Team, District Nurses (3), 6 month assessment review team (3), Council, Neurological Service, Spasticity Clinic, Open access, Carers, Other services

^{***} Stroke Nurse Co-ordinator, any Health or Social Care professional (7), Therapist, Neurological Nurse Specialist, Community Stroke Team, Voluntary sector

5.2.11 Treatment of patients in care homes

The number of domiciliary services in-reaching into care homes is much higher than reported in the SSNAP post-acute stroke service commissioning report (Phase 1), with the majority doing so.

Table 5.17 Domiciliary services treating patients within care homes

Treatment of patients within care homes (Q1.12)	National	Your service(s)
Early Supported Discharge (ESD) N=142	129 (90.8%)	
Community Rehabilitation Team (CRT) N=166	158 (95.2%)	
Domiciliary only N=13	11 (84.6%)	

5.2.12 Information and training for stroke survivors and their carers

5.2.13.1 Joint care plan and access to written rehabilitation plan

Table 5.18 Access to discharge and written rehabilitation plans

Access to discharge plan	n and Written Rehabilitation plan (Q1.14 & 1.15)	National	Your service(s)
Patients discharge	Early Supported Discharge (ESD) N= 142	87 (61.3%)	
with a joint care plan	Community Rehabilitation Team (CRT) N= 166	65 (39.2%)	
	Domiciliary only N=13	7 (53.8%)	
Patients given access	Early Supported Discharge (ESD) N= 142	116 (81.7%)	
to written	Community Rehabilitation Team (CRT) N= 166	123 (74.1%)	
rehabilitation plan	Domiciliary only N=13	12 (92.3%)	

5.2.13.2 Information availability

NICE Quality Standard: Carers of people with stroke are provided with written information about the patient's diagnosis and management plan, and sufficient practical training to enable them to provide care.

Table 5.19 Information available to stroke patients

Information which is ma	de able to patients (more than one option could	National	Your service(s)
be selected) (Q1.18)			
Patient versions of	Early Supported Discharge (ESD) N=142	64 (45.1%)	
national and/or local	Community Rehabilitation Team (CRT) N=166	70 (42.2%)	
guidelines/standards	Domiciliary only N=13	6 (46.2%)	
Social Services local	Early Supported Discharge (ESD) N=142	101 (71.1%)	
Community Care	Community Rehabilitation Team (CRT) N= 166	112 (67.5%)	
arrangements	Domiciliary only N=13	10 (76.9%)	
The Department for	Early Supported Discharge (ESD) N=142	84 (59.2%)	
Work and Pensions	Community Rehabilitation Team(CRT) N=166	95 (57.2%)	
	Domiciliary only N=13	7 (53.8%)	
Information on stroke	Early Supported Discharge (ESD) N=142	142 (100.0%)	
	Community Rehabilitation Team (CRT) N=166	153 (92.2%)	
	Domiciliary only N=13	9 (69.2%)	
Secondary prevention	Early Supported Discharge (ESD) N=142	139 (97.9%)	
advice	Community Rehabilitation Team (CRT) N=166	141 (84.9%)	
	Domiciliary only N=13	9 (69.2%)	
Local and national	Early Supported Discharge (ESD) N=142	140 (98.6%)	
patient organisations	Community Rehabilitation Team (CRT) N=166	154 (92.8%)	
(eg Stroke Association)	Domiciliary only N=13	9 (69.2%)	

5.2.13.3 Self-management and training

Recommendation – Stroke Guidelines (Fourth Edition) Self-efficacy training

All patients should be offered training in self-management skills, to include active problem-solving and individual goal setting.

Three quarters of ESD services currently offer their stroke patients access to self-management tools and courses, with 69% of Community Rehabilitation Teams (CRT) doing the same and 54% of domiciliary only teams.

Table 5.20 Access to self-management tools

Patients offered access to self-management	National	Your service(s)
tools and courses (Q1.19)		
Early Supported Discharge (ESD)	100 (76.9%)	
N=142	109 (76.8%)	
Community Rehabilitation Team (CRT)	115 (50 20)	
N=166	115 (69.3%)	
Domiciliary only	7 (52 00/)	
N=13	7 (53.8%)	

5.2.14 Participation in the clinical component of SSNAP

There are currently 261 active domiciliary services registered on SSNAP and participating in the clinical audit. Of these 86 submitted a sufficient number of patients records (20 per quarter) to be included in the last round of SSNAP reporting (October 2014 – March 2015). 14,328 patients were reported in SSNAP as being discharged with a stroke specific domiciliary team, but only 8,280 of these were transferred electronically on SSNAP. Of those 5,507 records were fully completed by a participating domiciliary team.

Table 5.21 Domiciliary service participation in SSNAP clinical audit

Participation in SSNAP (Q1.1)	National	Your service(s)
Early Supported Discharge	121 (05 20/)	
N=142	121 (85.2%)	
Community Rehabilitation	105 (63.3%)	
N=166		
Domiciliary only	6 (46.2%)	
N=13		

Nearly three quarters (72%) of domiciliary services which submitted data are registered on SSNAP. All multi-disciplinary domiciliary services that treat 10 or more stroke patients a year are considered eligible to participate in the SSNAP clinical audit, 315 (98%) of the participants meet this criteria according to the information submitted. 87 (28%) domiciliary services are currently not registered on SSNAP but have 10 or more stroke patient referrals a year and we hope will be encouraged to participate in the near future.

5.2.15 Service commissioning

Your service is commissioned by:

Early Supported Discharge services -

Community Rehabilitation services -

Domiciliary only services -

Is your service included in this section:

Next section on page 159.

Section 6. Single discipline services

Physiotherapy, Occupational Therapy, Speech and Language Therapy and Psychology Therapy service data

Recommendations - Stroke Guidelines (Fourth Edition)

7.1 Further rehabilitation

Many patients wish to have rehabilitation therapy in the long term, either continuously or intermittently. Therapy should be continued for as long as there are gains being made.

Recommendations - Stroke Guidelines (Fourth Edition)

6.34 Psychological care

6.34.1 A - Services should adopt a comprehensive approach to the delivery of psychological care after stroke, which should be delivered by using a 'stepped care' model from the acute stage to long-term management.

Single discipline services are teams which provide treatment and support in one area only.

Therapy services offer one type of therapy to stroke survivors who require longer term rehabilitation. This can be Physiotherapy, Occupational Therapy or Speech and Language Therapy.

Psychological support services provide treatment and support specifically around the cognitive and behavioural effects of stroke and help to treat conditions such as depression and cognitive impairment.

These services are not currently eligible to participate in the SSNAP clinical audit and enter patient level data.

6.1 Participation

Figure 6.1 shows the location of participating single discipline. 28 Occupational Therapy, 33 Physiotherapy, 30 Speech and Language Therapy and 20 Psychological services were identified for the post-acute provider audit but did not submit data and therefore the results for this section cannot be taken as a comprehensive overview of the individual therapies stroke patients have access to other than inpatient and domiciliary services. A zoomed in version of the London area has also been given. Some Speech and Language Therapy services had multiple bases within the same area. Where this was the case we have given the first post-code submitted to create the point on this map.

Location of participating single discipline services OT PT SALT **PSY** London

Figure 6.1 Location of participating single discipline teams

Figures, 6.2, 6.3, 6.4 and 6.5 shows the areas of England, Wales and Northern Ireland which had at least one participating single discipline service. The boundaries used in these maps are based on commissioning areas. Where services were not commissioned by a Clinical Commissioning Group (CCG), Local Health Board (LHB) or Local Commissioning Group (LCG), each service's post-code has been used to place them with the appropriate area.

Figure 6.2 Areas with at least one participating Occupational Therapy services

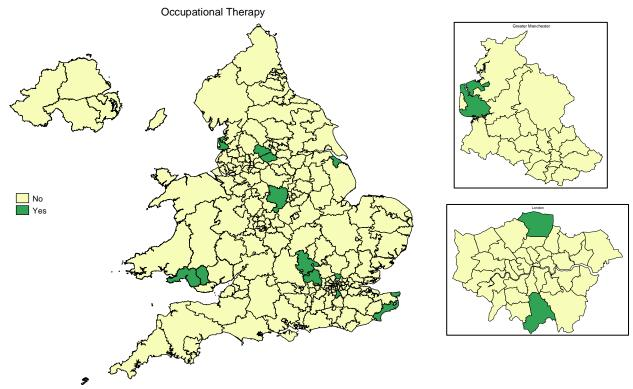


Figure 6.3 Areas with at least one participating Physiotherapy services

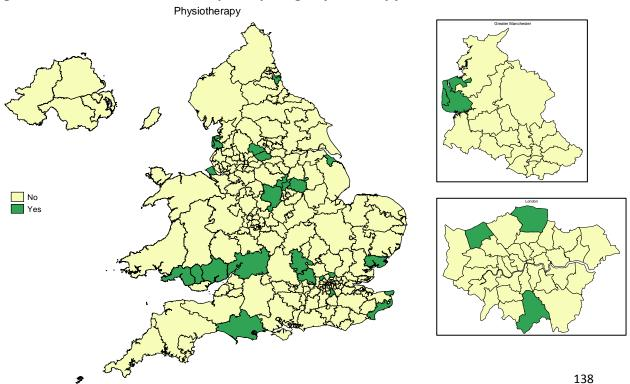


Figure 6.4 Areas with at least one participating Speech and Language therapy services

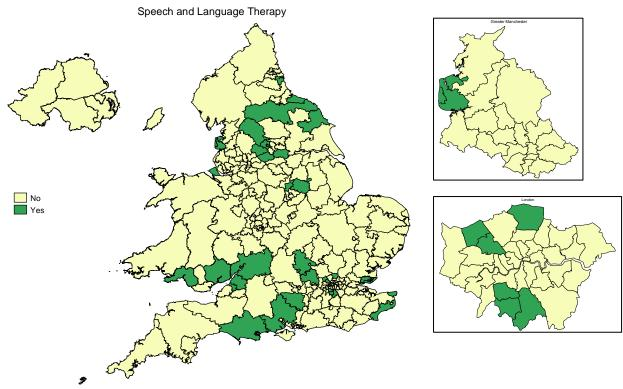
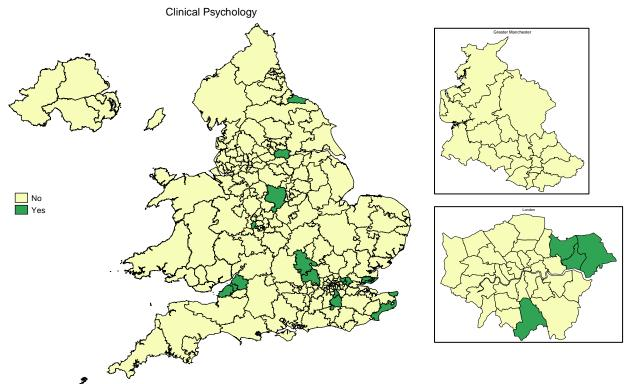


Figure 6.5 Areas with at least one participating Clinical Psychology services



6.2 Single discipline service characteristics

6.2.1 Stroke Specific Services

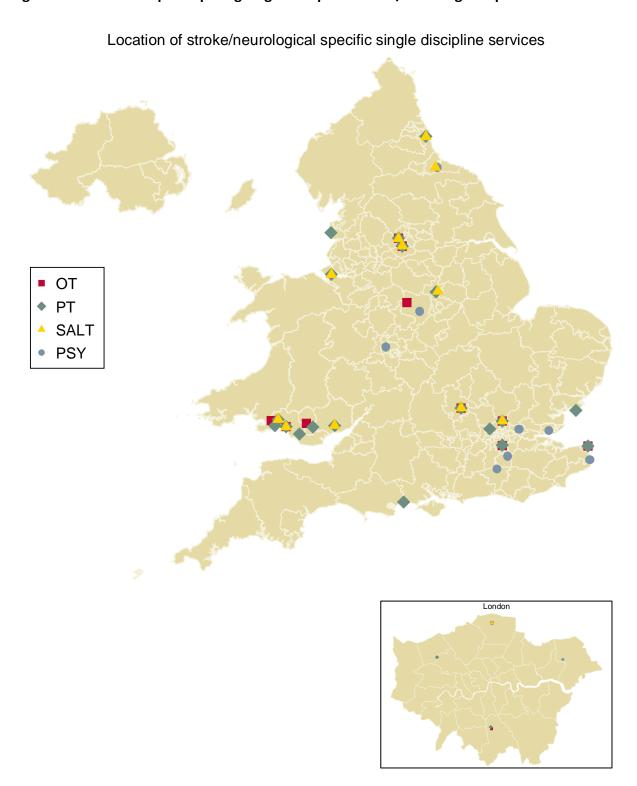
Many of the single discipline services which participated in the audit were stroke and/or neurological specific, with the exception of Speech and Language Therapy services where more than half (20) are generic.

Table 6.1 Stroke Specific services

Stroke specific services ((Q 1.2 & 1.3)	National	Your service(s)
Occupational Therapy	Stroke Specific	4 (25.0%)	
N=16	Stroke and Neurology	7 (43.8%)	
	Generic	5 (31.3%)	
Physiotherapy	Stroke Specific	4 (14.3%)	
N=28	Stroke and Neurology	17 (60.7%)	
	Generic	7 (25.0%)	
Speech and Language	Stroke Specific	4 (12.5%)	
Therapy	Stroke and Neurology	8 (25.0%)	
N=32	Generic	20 (62.5%)	
Psychological Support	Stroke Specific	4 (30.8%)	
N=13	Stroke and Neurology	6 (46.2%)	
	Generic	3 (23.1%)	

Figure 6.6 shows the location of stroke/neurological specific domiciliary services which participated in the audit. A zoomed in version of the London area has also been given.

Figure 6.6 Location of participating single discipline stroke/neurological specific services



6.2.2 Location of service

Table 6.2 Location of services

Where stroke service is p	rovided (more than one option	National	Your service(s)
could be selected) (Q1.17	')		
Occupational Therapy	Acute hospital	2 (12.5%)	
team	Community Hospital	5 (31.3%)	
N=16	Health centre	4 (25.0%)	
	Leisure Centre/Gym facility	4 (25.0%)	
	Patient/carer/family home	13 (81.3%)	
	Care home	11 (68.8%)	
	Other*	6 (37.5%)	
Physiotherapy team	Acute hospital	11 (39.3%)	
N=28	Community Hospital	8 (28.6%)	
	Health centre	5 (17.9%)	
	Leisure Centre/Gym facility	8 (28.6%)	
	Patient/carer/family home	15 (53.6%)	
	Care home	14 (50.0%)	
	Other**	6 (21.4%)	
Speech and Language	Acute hospital	13 (40.6%)	
Therapy team	Community Hospital	16 (50.0%)	
N=32	Doctors surgery	2 (6.3%)	
	Health centre	10 (31.3%)	
	Leisure Centre/Gym facility	2 (6.3%)	
	Patient/carer/family home	24 (75.0%)	
	Care home	21 (65.6%)	
	Other***	6 (18.8%)	
Psychological support	Acute hospital	7 (53.8%)	
team N=13	Community Hospital	6 (46.2%)	
	Health centre	1 (7.7%)	
	Patient/carer/family home	8 (61.5%)	
	Care home	5 (38.5%)	
	Other***	2 (15.4%)	

^{*} Community (2), Workplace (2), Outpatient, Therapy Led

No Occupational therapy, Physiotherapy and Psychological support services treated their patients at a Doctors Surgery; Psychological support additionally did not treat patients within a Leisure Centre/Gym facility setting.

^{**} NHS Outpatient clinic, Therapy Led Unit, Specialist Stroke Service, (Community) Rehabilitation Unit (2)

^{***} Intermediate care, Day Centre (2), Hospice, Social Care building, Community Rehabilitation Unit, Community Centre, Open Access

^{****} Community base, Community Rehabilitation Unit

6.2.3 Waiting Times

Waiting times for both assessment/triage review and treatment by psychological support services are much higher than those for therapy services, with patients waiting eight times as long for a review and three times as long for treatment.

Table 6.3 Single discipline service median waiting times

Waiting times between discharge/referral and	National	Your service(s)
assessment/triage review (in days) (Q1.11)	Median (IQR*)	
Occupational Therapy N= 16	3 (1 – 17)	
Physiotherapy N= 28	3 (1 – 14)	
Speech and Language Therapy N= 32	7 (1 – 47)	
Psychological Support N= 13	56 (27 – 113)	

^{*} Inter-Quartile Range

Waiting times between discharge/referral and treatment	National	Your service(s)
(in days) (Q1.11)	Median (IQR8)	
Occupational Therapy N= 16	10.5 (1 – 29)	
Physiotherapy N= 28	14 (7 – 35.5)	
Speech and Language Therapy N= 32	22.5 (8.5 – 55.5)	
Psychological Support N= 13	73 (42 – 150)	

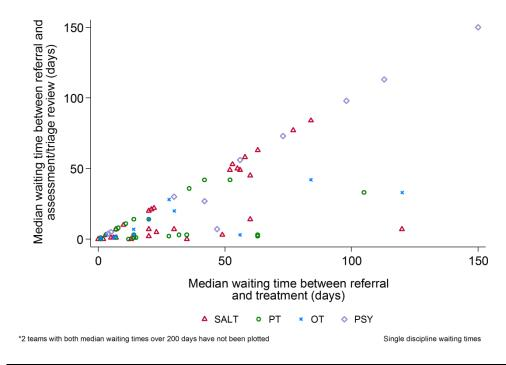
^{*} Inter-Quartile Range

Figure 6.10 shows the correlation between waiting times for a assessment/triage review in single discipline services and treatment.

Standard for waiting times

Early Supported Discharge (ESD) teams should triage and treat the next day or within 24 hours of hospital discharge. All other post- acute stroke services should be triaging referrals within 14 days of receipt and offering treatment within 90 days of referral depending on individual patient need.

Figure 6.10 All single discipline services - Relationship between waiting times to assessment/triage review and to treatment



There is a clear difference between access to single discipline support for a physical health need compared to a psychological one, with waiting times for psychological support being much longer than those for occupational therapy, physiotherapy and speech and language therapy. This situation is not unique to stroke care but stroke is associated with a high incidence of major mood disturbance, depression and cognitive deficits.

6.2.4. 7-day working

More than half of all single discipline services work or provide cover/treatment at least five days a week.

Table 6.4 Availability of single discipline services

Number of days per week s	ervice is available (Q1.4)	National	Your service(s)
Occupational Therapy	Less than 5 days	1 (6.3%)	
N=16	5 days per week	13 (81.3%)	
	7 days per week	2 (12.5%)	
Physiotherapy	Less than 5 days	5 (17.9%)	
N=28	5 days per week	21 (75.0%)	
	7 days per week	2 (7.1%)	
Speech and Language	Less than 5 days	7 (21.9%)	
Therapy	5 days per week	25 (78.1%)	
N=32			
Psychological Support	Less than 5 days	6 (46.2%)	
N=13	5 days per week	7 (53.8%)	

No single discipline services were available 6 days per week

6.2.5 Staffing numbers

In order to enable staffing levels to be comparable across different sized teams they have been additionally presented as ratios of staff per 100 stroke patient referrals in the last 12 calendar months.

6.2.5.1 Access to therapy staff

Table 6.5 Access to therapy staff

Access to therapy staff		National	Your service(s)
(Q1.10)			
Occupational Therapy	N (% YES)	16 (100.0%)	
N=16	Individuals (Median (IQR*))	2 (1 - 3)	
	WTE (Median (IQR*))	1.1 (0.9 - 2.1)	
	WTE per 100 stroke referrals	1.4 (0.9 - 3.4)	
	(M (IQR)	1.4 (0.9 - 3.4)	
Physiotherapy	N (% YES)	28 (100.0%)	
N=28	Individuals (Median (IQR*))	2 (1 - 4)	
	WTE (Median (IQR*))	1.5 (1.0 - 3.5)	
	WTE per 100 stroke referrals	2.6 (1.2 - 7.1)	
	(Median (IQR*)	2.0 (1.2 - 7.1)	
Speech and Language	N (% YES)	32 (100.0%)	
Therapy	Individuals (Median (IQR*))	4 (3 - 5.5)	
N=32	WTE (Median (IQR*))	2.0 (0.9 - 3.6)	
	WTE per 100 stroke referrals	1.5 (0.9 - 2.7)	
	(Median (IQR*)	1.3 (0.9 - 2.7)	
	Carries out 6 month reviews	2 (6.3%)	
Psychological Support	N (% YES)	13 (100.0%)	
N=13	Individuals (Median (IQR*))	2 (1 - 3)	
	WTE (Median (IQR*))	1.0 (0.8 – 2.0)	
	WTE per 100 stroke referrals	1 4 (0 9 2 2)	
	(Median (IQR*)	1.4 (0.8 - 2.2)	

^{*} Inter-Quartile Range

6.2.5.2 Access to rehabilitation assistants

Table 6.6 Access to rehabilitation assistants

Access to rehabilitation assi	stants staff (Q1.10)	National	Your service(s)
Occupational Therapy	N (% YES)	12 (75.0%)	
services	Individuals (Median (IQR*))	2 (1 - 2)	
N=16	WTE (Median (IQR*))	1.7 (0.7 – 2.0)	
	WTE per 100 stroke referrals	1.0 (0.5 – 2.1)	
	(Median (IQR*)	1.0 (0.5 – 2.1)	
Physiotherapy services	N (% YES)	22 (78.6%)	
N=28	Individuals (Median (IQR*))	1.5 (1 - 2)	
	WTE (Median (IQR*))	1.0 (0.5 - 1.8)	
	WTE per 100 stroke referrals	1.1 (0.5 – 3.0)	
	(Median (IQR*)	1.1 (0.5 – 5.0)	
Speech and Language	N (% YES)	17 (53.1%)	
Therapy services	Individuals (Median (IQR*))	2 (1 - 2)	
N=32	WTE (M (IQR))	1.0 (0.5 - 1.7)	
	WTE per 100 stroke referrals	0.7 (0.3 - 1.1)	
	(Median (IQR*)		
	Carries out 6 month reviews	1 (5.9%)	
Psychological Support	N (% YES)	2 (15.4%)	
services	Individuals (Median (IQR*))	2.5 (1 - 4)	
N=13	WTE (Median (IQR*))	0.6 (0.5 - 0.6)	
	WTE per 100 stroke referrals	1.0 (0.4 - 1.7)	
	(Median (IQR*)	1.0 (0.4 - 1.7)	

^{*} Inter-Quartile Range

No disciplines with Occupational therapy, Physiotherapy or Psychological support services carried out 6 month reviews.

Rehabilitation assistants are being used across all the main single therapies – including clinical psychology. They are a clearly a vital part of the work force delivering post-acute stroke care.

6.2.6 Capacity and workload of services

Speech and Language Therapy teams are seeing more patients (both stroke and non-stroke) than other single discipline services.

Table 6.7 Number of patients referred and treated

Number of pati	ent referrals (Q1.6, 1.7 & 1.8)	National	Your service(s)
		Median (IQR*)	
Occupational	Number of stroke patients <u>treated</u> in last 7 days	7.5 (1.5 - 11.5)	
Therapy N=16	Number of <u>ALL patients referred</u> in last 12 calendar months	297.5 (151 - 383.5)	
	Number of <u>stroke patients referred</u> in last 12 calendar months	90.5 (42 - 111.5)	
	Percentage of total referrals that are stroke	28.1%	
		(12.3%-66.3%)	
Physiotherapy	Number of stroke patients <u>treated</u> in last 7 days	8 (4 - 11.5)	
N=28	Number of <u>ALL patients referred</u> in last 12 calendar months	301.5 (175.5 - 742.5)	
	Number of <u>stroke patients referred</u> in last 12 calendar months	58.5 (40.5 - 105.5)	
	Percentage of total referrals that are stroke	24.7%	
		(8.1%-32.6%)	
Speech and	Number of stroke patients <u>treated</u> in last 7 days	7.5 (4 - 15)	
Language Therapy	Number of <u>ALL patients referred</u> in last 12 calendar months	416 (275.5 - 732)	
N=32	Number of <u>stroke patients referred</u> in last 12 calendar months	130.5 (68 - 190.5)	
	Percentage of total referrals that are stroke	28.1%	
		(16.9%-37.2%)	
Psychological	Number of stroke patients <u>treated</u> in last 7 days	4 (2 - 6)	
Support N=13	Number of <u>ALL patients referred</u> in last 12 calendar months	140 (90 - 360)	
	Number of <u>stroke patients referred</u> in last 12 calendar months	64 (36 - 122)	
	Percentage of total referrals that are stroke	40.0%	
		(20.9%-100%)	

^{*} Inter-Quartile Range

Figures 6.7, 6.8 and 6.9 below show the correlation between total number of patient referrals and stroke patient referrals in the last 12 calendar months for Occupational Therapy, Physiotherapy and Speech and Language Therapy services.

Figure 6.7 Occupational Therapy – Relationship between total referrals and percentage of stroke patients

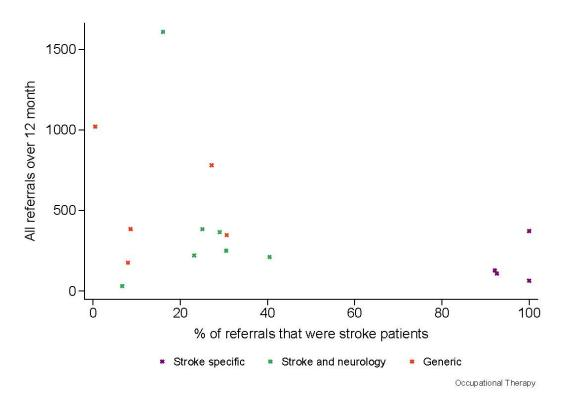


Figure 6.8 Physiotherapy – Relationship between total referrals and percentage of stroke patients

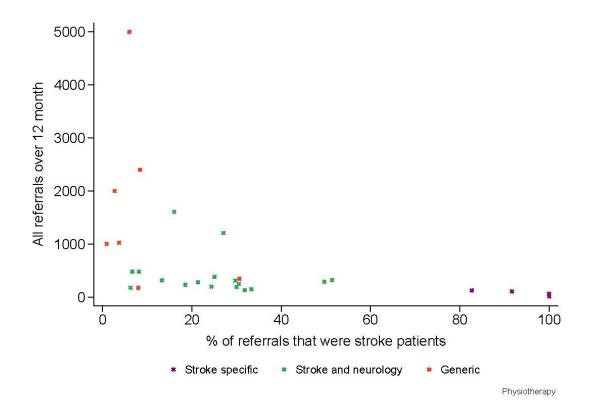


Figure 6.9 Speech and Language Therapy – Relationship between total referrals and percentage of stroke patients

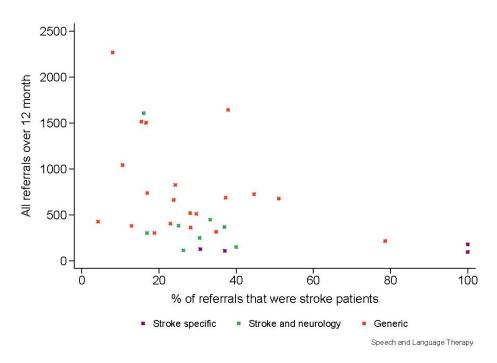


Figure 6.10 Psychological Support - Relationship between total referrals and percentage of stroke patients

6.2.7 Staff education

Around 90% of single discipline services offer training to their therapists, with the exception of psychological support services, where it is less than 70%.

The denominator used in table 6.8 is the total number of each service type which had at least one therapist and rehabilitation assistant.

Table 6.8 Training for therapists and rehabilitation assistants

	apists and rehabilitation/therapy assistants in	National	Your service(s)
the last 12 calen			
(Q1.20, 1.21 & 1			
Occupational	Opportunity for therapists to attend	14 (87.5%)	
Therapy	training		
N=16	Median number of sessions (Median (IQR*))	Number of sessions	
		2 (1 - 5)	
	Opportunity for rehabilitation/therapy	9 (75.0%)	
	assistants to attend training (N=12)	3 (73.070)	
	Median number of sessions (Median (IQR*))	Number of sessions	
		3 (2 - 8)	
Physiotherapy	Opportunity for therapists to attend	25 (20 20)	
N=28	training	25 (89.3%)	
	Median number of sessions (Median (IQR*))	Number of sessions	
		3 (2 - 8)	
	Opportunity for rehabilitation/therapy		
	assistants to attend training (N=22)	18 (81.8%)	
	Median number of sessions (Median (IQR*))	Number of sessions	
		2 (1 - 6)	
Speech and	Opportunity for therapists to attend	/ //	
Language	training	29 (90.6%)	
Therapy	Median number of sessions (Median (IQR*))	Number of sessions	
N=32	, , , , , , , , , , , , , , , , , , ,	4 (2 - 6)	
	Opportunity for rehabilitation/therapy		
	assistants to attend training (N=17)	15 (88.2%)	
	Median number of sessions (Median (IQR*))	Number of sessions	
		3 (1 - 4)	
Psychological	Opportunity for psychologists to attend		
Support	training	9 (69.2%)	
N=13	Median number of sessions (Median (IQR*))	Number of sessions	
		3 (2 - 4)	
	Opportunity for rehabilitation/therapy	- (<u>-</u> '/	
	assistants to attend training (N=2)	2 (100.0%)	
	Median number of sessions (Median (IQR*))	Number of sessions	
	Median number of sessions (Median (IQN))	5.5 (1 - 10)	
* Inter Quartile		2.2 (T - TO)	

^{*} Inter-Quartile Range

6.2.8 Team meetings

6.2.8.1 Multi-disciplinary team (MDT) meetings

Table 6.9 Occupational Therapy service multi-disciplinary team meetings

Frequency and representation	of MDT teams	National	Your service
(Q1.23)		N = 16	
Patients discussed at a MDT	Yes	9 (56.3%)	
meeting	No	7 (43.8%)	
If yes, how frequently do	Once a week	6 (66.7%)	
these meetings take place	Twice a week	2 (22.2%)	
	More than twice a week	1 (11.1%)	
Disciplines which regularly att	end these meetings (more	National	Your service
than one option could be selec	cted):	N = 9	
Clinica	al psychologists	2 (22.2%)	
Оссир	oational Therapist	7 (77.8%)	
Physic	otherapists	9 (100.0%)	
Social	Worker	2 (22.2%)	
Docto	r	3 (33.3%)	
Nurse		8 (88.9%)	
Speed	h & Language Therapy	6 (66.7%)	
Rehat	pilitation/Therapy assistant	3 (33.3%)	
Family	y/Carer support worker	1 (11.1%)	
Other	*	2 (22.2%)	

^{*}Discharge co-ordinator, Stroke co-ordinator

Table 6.10 Physiotherapy service multi-disciplinary team meetings

Frequency and representation of MDT teams		National	Your service
(Q1.23)		N = 28	
Patients discussed at a MDT	Yes	8 (28.6%)	
meeting	No	20 (71.4%)	
If yes, how frequently do	Once a week	5 (62.5%)	
these meetings take place?	Twice a week	2 (25.0%)	
	More than twice a week	1 (12.5%)	
Disciplines which regularly at	tend these meetings (more	National	Your service
than one option could be sele	cted):	N = 8	
Clinic	al psychologists	1 (12.5%)	
Occu	pational Therapist	6 (75.0%)	
Physi	otherapists	8 (100.0%)	
Socia	l Worker	2 (25.0%)	
Docto	or	2 (25.0%)	
Nurse	9	7 (87.5%)	
Speed	ch & Language Therapy	5 (62.5%)	
Reha	bilitation/Therapy assistant	3 (37.5%)	
Famil	y/Carer support worker	1 (12.5%)	
Othe	r*	2 (25.0%)	

^{*} Discharge Co-ordinator, Stroke Co-ordinator

Table 6.11 Speech and Language Therapy service multi-disciplinary team meetings

N = 32 11 (34.4%) 21 (65.6%) 8 (72.7%)
21 (65.6%) 8 (72.7%)
8 (72.7%)
, ,
2 /40 20/\
2 (18.2%)
1 (9.1%)
National Your service
N = 11
1 (9.1%)
2 (18.2%)
9 (81.8%)
11 (100.0%)
1 (9.1%)
5 (45.5%)
10 (90.9%)
7 (63.6%)
3 (27.3%)
2 (18.2%)
1 N N 1 1 1 7 3

^{*}Discharge co-ordinator, Stroke co-ordinator

Table 6.12 Psychological Support service multidisciplinary team meetings

Frequency and representation	n of MDT teams	National	Your service
(Q1.23)		N = 13	
Patients discussed at a MDT	Yes	9 (69.2%)	
meeting	No	4 (30.8%)	
If yes, how frequently do	Less than once a week	2 (22.2%)	
these meetings take place?	Once a week	4 (44.4%)	
	Twice a week	3 (33.3%)	
Disciplines which regularly at	tend these meetings (more	National	Your service
than one option could be sele	cted):	N = 9	
Clinic	al psychologists	7 (77.8%)	
Occu	pational Therapist	7 (77.8%)	
Physi	otherapists	8 (88.9%)	
Socia	l Worker	3 (33.3%)	
Docto	or	5 (55.6%)	
Nurse		6 (66.7%)	
Speed	ch & Language Therapy	6 (66.7%)	
Reha	bilitation/Therapy assistant	3 (33.3%)	
Othe	r*	1 (11.1%)	

^{*} Stroke Co-ordinator

Orthotics, Orthoptics and Podiatry did not attend multi-disciplinary meeting for any of the single discipline services; and additionally to this Family and carer support workers did not attend them within Speech and Language Therapy and Psychological support services and dietitians with Psychological support services alone.

6.2.8.2 Single discipline team meetings

6.13 Occupational Therapy service single discipline team meetings

Frequency and representation	n of single discipline team	National	Your service(s)
meetings (Q1.24)		N = 16	
Patients discussed at single	Yes	5 (31.3%)	
discipline meetings	No	11 (68.8%)	
If yes, how frequently do	Once a week	2 (40.0%)	
these meetings take place	Twice a week	2 (40.0%)	
	More than twice a week	1 (20.0%)	

No services held meeting less than once a week.

6.14 Physiotherapy service single discipline team meetings

Frequency and representation	n of single discipline team	National	Your service(s)
meetings (Q1.24)		N = 28	
Patients discussed at single	Yes	8 (28.6%)	
discipline meetings	No	20 (71.4%)	
If yes, how frequently do	Less than once a week	2 (25.0%)	
these meetings take place?	Once a week	2 (25.0%)	
	Twice a week	2 (25.0%)	
	More than twice a week	2 (25.0%)	

6.15 Speech and Language Therapy service single discipline team meetings

Frequency and representation meetings (Q1.24)	n of single discipline team	National N = 32	Your service(s)
Patients discussed at single	Yes	8 (25.0%)	
discipline meetings	No	24 (75.0%)	
If yes, how frequently do	Less than once a week	1 (12.5%)	
these meetings take place?	Once a week	4 (50.0%)	
	Twice a week	2 (25.0%)	
	More than twice a week	1 (12.5%)	

6.16 Psychological Support service single discipline team meetings

Frequency and representation	n of single discipline team	National	Your service(s)
meetings (Q1.24)		N = 13	
Patients discussed at single	Yes	9 (69.2%)	
discipline meetings	No	4 (30.8%)	
If yes, how frequently do	Less than once a week	4 (44.4%)	
these meetings take place?	Once a week	3 (33.3%)	
	Twice a week	2 (22.2%)	

No services held meetings more than twice a week.

6.2.9 Time limits service

Only a few of the therapy services identified in the audit had fixed time limits to their services, and where these did exist they were almost exclusively by duration (months), only one by number of appointments. However, over half of psychological support services had a time limit to their service with over 70% of these being by number of appointments.

Table 6.17 Time limits to single discipline services

Time limits to service (C	21.16)	National	Your service(s)
Occupational Therapy	Occupation therapy services with time	3 (18.8%)	
N=16	limits to their service	3 (10.0%)	
	If time limit is by duration (months):	3 (100.0%)	
	1-3 Months	3 (100.0%)	
Physiotherapy	Physiotherapy services with time limits to	2 (10 70/)	
N=28	their service	3 (10.7%)	
	If time limit is by duration (months):	3 (100.0%)	
	1-3 Months	2 (66.7%)	
	>12 Months	1 (33.3%)	
Speech and Language	Speech and Language Therapy services with	4 (12 50/)	
Therapy	time limit to their service	4 (12.5%)	
N=32	If time limit is by duration (months):	3 (75.0%)	
	1-3 Months	3 (100.0%)	
	If time limit is by number of appointments	1 (25.0%)	
	6-10 Sessions	1 (100.0%)	
Psychological Support	Psychological services with time limits to	7 (53.8%)	
N=13	their service	7 (33.870)	
	If time limit is by duration (months):	2 (28.6%)	
	1-3 Months	1 (50.0%)	
	>12 Months	1 (50.0%)	
	If time limit is by number of appointments	5 (71.4%)	
	6-10 Sessions	2 (40.0%)	
	11-15 Sessions	3 (60.0%)	

It appears as well as being the most difficult to access, in terms of waiting times; psychological support is the most limited – with 54% services have a maximum time during which stroke patients can access their service – mainly by arbitrary number of appointments. This needs more evaluation.

6.2.10 Re-referral

Table 6.18 Re-referral to single discipline services

Referral to services (Q1.9)	National	Your service(s)
Occupational	Can patient be re-referred?	15 (93.8%)	
Therapy	If yes this can be done by (more than		
N=16	one option could be selected):	5 (33.3%)	
	Self-referral		
	Hospital	15 (100.0%)	
	GP	9 (60.0%)	
	Other*	9 (60.0%)	
Physiotherapy	Can patient be re-referred?	27 (96.4%)	
N=28	If yes this can be done by (more than		
	one option could be selected):	11 (40.7%)	
	Self-referral		
	Hospital	26 (96.3%)	
	GP	23 (85.2%)	
	Other**	19 (70.4%)	
Speech and	Can patient be re-referred?	31 (96.9%)	
Language Therapy	If yes this can be done by (more than		
N=32	one option could be selected):	20 (64.5%)	
	Self-referral		
	Hospital	30 (96.8%)	
	GP	27 (87.1%)	
	Other***	21 (67.7%)	
Psychological	Can patient be re-referred?	13 (100.0%)	
Support	If yes this can be done by (more than		
N=13	one option could be selected):	6 (46.2%)	
	Self-referral		
	Hospital	10 (76.9%)	
	GP	10 (76.9%)	
	Other***	8 (61.5%)	

^{*} Health or social care professional (2), other team member, therapist, Care Home, Social Services (3), Stroke Association, Community Services, Allied Health Professional, District Nurse, Open Access

^{**} any Health and Social care professionals (7), Social Services/Worker (3), Care Homes, Therapists (3), Neurological Physiotherapist, Specialist Stroke Services, Allied Health Professional (3), Specialist Nurse, Other stroke teams, Multi-disciplinary team, Community Services, Open Access

^{***} Stroke Co-ordinator (3), Stroke Association, Allied Health Professionals (7), Intermediate care, (Specialist) nurse (2), Care home (2), Therapists (3), Social Services (4), Stroke Clinic, Community Services (2), any Health or Social Care professional (3), Open access

^{****} any Health or Social care professional, Community Neuro-Rehabilitation Team (4), Stroke Co-ordinator, Allied Healthcare Professional (1), Multi-disciplinary team, Neurology or Stroke Consultant

Single discipline post-acute stroke services appear reassuringly open to re-referral.

6.2.11 Treatment of patients in care homes

71% of Physiotherapy services go into care homes to treat stroke patients and over 80% of Occupational Therapy, Speech and Language Therapy and Psychological support services.

Table 6.19 Single discipline treatment of patients in care homes

Treatment of patients within care	National	Your service(s)
homes (Q1.12)		
Occupational Therapy N= 16	13 (81.3%)	
Physiotherapy N= 28	20 (71.4%)	
Speech and Language Therapy N= 32	28 (87.5%)	
Psychological Support N= 13	11 (84.6%)	

6.2.12 Information and training for stroke survivors

6.2.12.1 Joint care plan and access to written rehabilitation plan

Table 6.20 Access to joint care and written rehabilitation plans

Access to joint care plan and written rehabilitation plan		National	Your service(s)
(Q1.14 & 1.15)			
Patients discharged with a	Occupational Therapy N= 16	6 (37.5%)	
joint care plan	Physiotherapy N= 28	6 (21.4%)	
	Speech and Language Therapy N= 32	9 (28.1%)	
	Psychological Support N= 13	4 (30.8%)	
Patients given access to	Occupational Therapy N= 16	10 (62.5%)	
their written rehabilitation	Physiotherapy N= 28	16 (57.1%)	
plan	Speech and Language Therapy N= 32	24 (75.0%)	
	Psychological Support N= 13	7 (53.8%)	

6.2.12.2 Information availability

NICE Quality Standard: Carers of people with stroke are provided with written information about the patient's diagnosis and management plan, and sufficient practical training to enable them to provide care.

Table 6.21 Information for stroke patients

Information which is made al	ble to patients (tick all that apply)	National	Your service(s)
(Q1.18)			
Patient versions of national	Occupational Therapy N=16	10 (62.5%)	
and/or local	Physiotherapy N=28	10 (35.7%)	
guidelines/standards	Speech and Language Therapy N=32	13 (40.6%)	
	Psychological Support N=13	7 (53.8%)	
Social Services local	Occupational Therapy N=16	12 (75.0%)	
Community Care	Physiotherapy N=28	18 (64.3%)	
arrangements	Speech and Language Therapy N=32	13 (40.6%)	
	Psychological Support N=13	7 (53.8%)	
The Department for Work	Occupational Therapy N=16	13 (81.3%)	
and Pensions	Physiotherapy N=28	14 (50.0%)	
	Speech and Language Therapy N=32	10 (31.3%)	
	Psychological Support N=13	6 (46.2%)	
Information on stroke	Occupational Therapy N=16	16 (100.0%)	
	Physiotherapy N=28	25 (89.3%)	
	Speech and Language Therapy N=32	31 (96.9%)	
	Psychological Support N=13	11 (84.6%)	
Secondary prevention	Occupational Therapy N=16	14 (87.5%)	
advice	Physiotherapy N=28	21 (75.0%)	
	Speech and Language Therapy N=32	22 (68.8%)	
	Psychological Support N=13	6 (46.2%)	
Local and national patient	Occupational Therapy N=16	15 (93.8%)	
organisations (eg Stroke	Physiotherapy N=28	25 (89.3%)	
Association)	Speech and Language Therapy N=32	31 (96.9%)	
	Psychological Support N=13	11 (84.6%)	

6.2.12.3 Self-management and training

Recommendation – Stroke Guidelines (Fourth Edition) Self-efficacy training

All patients should be offered training in self-management skills, to include active problemsolving and individual goal setting.

Three quarters or more of single discipline services are offering their stroke patients access to self-management tools and courses.

Table 6.22 Access to self-management tools

Patients offered access to self-management	National	Your service(s)
tools and courses (Q1.19)		
Occupational Therapy N=16	13 (81.3%)	
Physiotherapy N=28	23 (82.1%)	
Speech and Language Therapy N=32	25 (78.1%)	
Psychological Support N=13	10 (76.9%)	

6.2.13 Service commissioning

Your service is commissioned by:

Occupational Therapy services -

Physiotherapy services -

Speech and Lagnuage Therapy service -

Psyhcological support services -

Is your team included in this section:

Next section on page 181.

Section 7. Other post-acute services

Six month review providers and Family and Carer Support services

Recommendation – Stroke Guidelines (Fourth Edition)

Support services

7.3 Community integration and participation

The goal of healthcare is to help a person integrate back into the community in the way that they want. Most healthcare focuses on improving a person's capacity to undertake activities. The wider task of achieving community integration also depends upon additional factors such as availability of suitable and accessible social settings, and appropriate training for community providers of leisure and social activities. Stroke specialist voluntary sector services and peer support groups can play an important role in aiding community integration. Lack of suitable and accessible transport is often a significant barrier to participation for disabled people.

7.3.1 Recommendation

A - The rehabilitation service should establish with each patient specific social and leisure activities that they would like to undertake in the community and:

- advise the person with stroke on the potential for undertaking an activity
- identify any barriers to success (for example low self-confidence), give advice and work with the patient on how to overcome those barriers
- where appropriate refer the person with stroke on to community organisations (statutory and non-statutory) that can support the patient in fulfilling their wanted roles.

Family and carer support services include organisations such as the Stroke Association, Connect and Age UK. They offer support and advice to stroke survivors and their families and carers and often organise regular social activities in order to help with reintegration into social groups and society. Some of these organisations also routinely carry out 6 month reviews.

7.1 Participation

Recommendation - Stroke Guidelines (Fourth Edition)

Six month review providers

- 7.1 Further rehabilitation
- 7.1.1 C Any patient with residual impairment after the end of initial rehabilitation should be offered a formal review at least every 6 months, to consider whether further interventions are warranted, and should be referred for specialist assessment if:
 - new problems, not present when last seen by the specialist service, are present
 - the patient's physical state or social environment has changed.

The National Stroke Strategy recommends that all stroke survivors are offered reviews at 6 months post stroke. These reviews form an essential part of the stroke care pathway, ensuring that patients' needs have been met, their progress reviewed and future goals set if further support is needed. They are also now a measured indicator within the CCG Outcome Indicator Set (OIS) placing the need for them and their monitoring at the forefront of commissioners' minds.

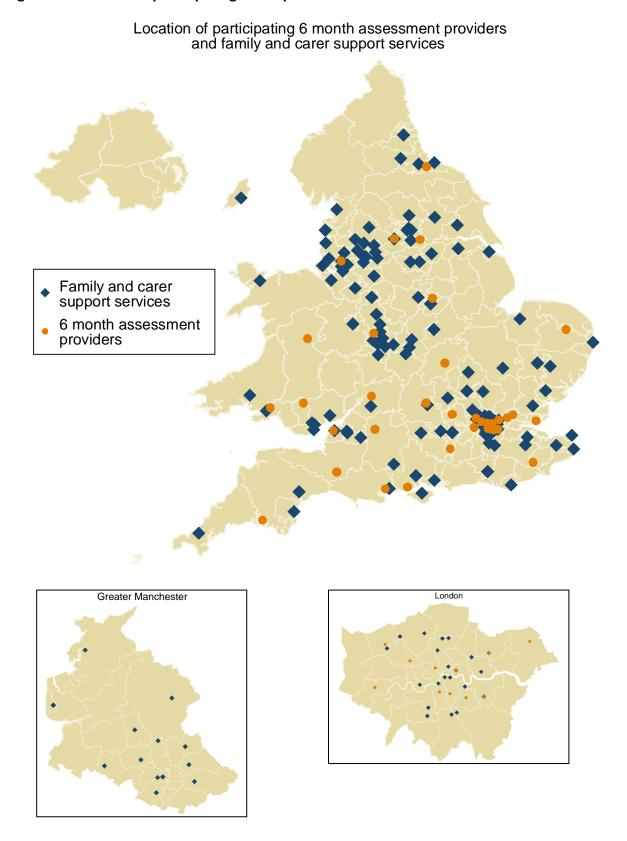
We understand that Family and Carer support services support stroke survivors, rather than treat them. However, for the purposes of consistency of language throughout this report, where we say treat in this section when talking about Family and Carer Support service we mean support.

7.1.2 Location of participating services

Figure 7.1 shows the location of all participating other post-acute services.

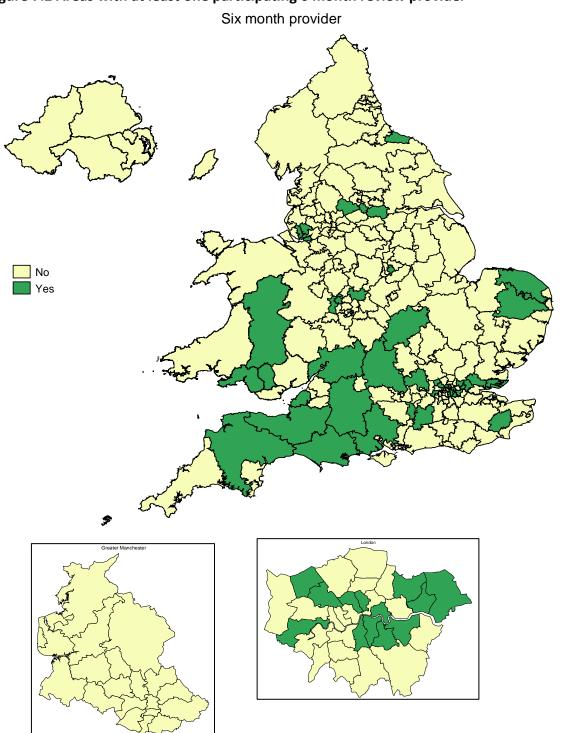
There were eleven 6 month review and 37 family and carer services identified for the post-acute provider audit which did not participate. Zoomed in versions of London and the Greater Manchester area have also been given.

Figure 7.1 Location of participating Other post-acute services



Figures 7.2 and 7.3 the areas of England, Wales and Northern with no participating other post-acute services. The boundaries used are commissioning areas. Where services were not commissioned by a Clinical commissioning Group (CCG), Local Health Board (LHB) or Local Health Board (LCG), the service's post-code was used to place them within the appropriate area. Zoomed in versions of the London and the Greater Manchester areas have also been given.

Figure 7.2 Areas with at least one participating 6 month review provider



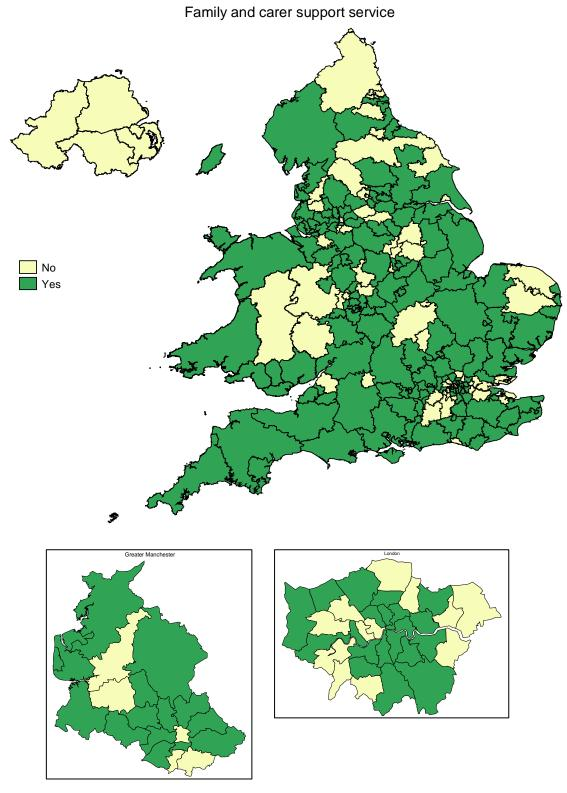


Figure 7.3 Areas with at least one participating Family and carer support service

7.2 Other post-acute service characteristics

7.2.1 Service type

Table 7.1 Other post-acute service types

Service Type (based on registration information)	National	Your service(s)
6 month review provider only	36	
Family and Carer Support Service only	166	
If a Family and Carer Support service, the service also carries out 6 month reviews	29	

7.2.2 Stroke Specific Services

Nearly 95% of both services that provide 6 month reviews only and Family and Carer support services were stroke specific; very few of the services who participated in the audit define themselves as generic (3% in both 6 month review providers and Family and carer support services).

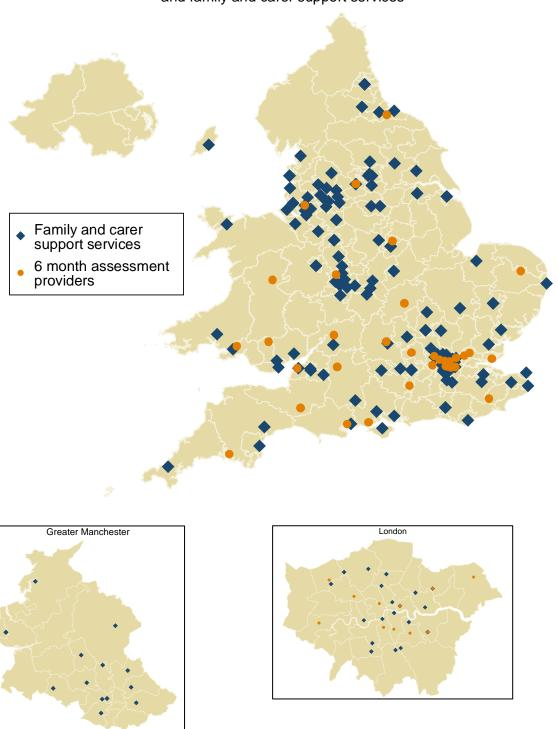
Table 7.2 Stroke specific services

Stroke specific services (Q 1.2 & 1.3)	National	Your service(s)
6 month reviews provider only	Stroke Specific	34 (94.0%)	
N=36	Stroke and Neurology	1 (2.8%)	
	Generic	1 (2.8%)	
Family and Carer Support Service	Stroke Specific	156 (94.5%)	
N=166	Stroke and Neurology	5 (3.0%)	
	Generic	5 (3.0%)	

Figure 7.4 shows the location of stroke/neurological specific other post-acute services.

Figure 7.4 Location of other post-acute stroke/neurological specific services

Location of stroke/neurological specific 6 month assessment providers and family and carer support services



7.2.3 Location of service

Table 7.3 Location of services

Where this stroke servi	ce is provided <i>(more than one</i>	National	Your service(s)
option could be selected)			
(Q1.17)			
6 month assessment	Acute hospital	6 (16.7%)	
review only	Community Hospital	18 (50.0%)	
N=36	Doctors surgery	2 (5.6%)	
	Health centre	5 (13.9%)	
	Leisure Centre/Gym facility	1 (2.8%)	
	Patient/carer/family home	31 (86.1%)	
	Care home	24 (66.7%)	
	Other*	8 (22.2%)	
Family and Carer	Acute hospital	91 (54.8%)	
Support Service	Community Hospital	41 (24.7%)	
N=166	Doctors surgery	2 (1.2%)	
	Health centre	7 (4.2%)	
	Leisure Centre/Gym facility	16 (9.6%)	
	Patient/carer/family home	156 (94.0%)	
	Care home	76 (45.8%)	
	Other*	90 (54.2%)	

^{*} Community venue/Centre (51), Office (4), (Activity) Group Venue (28), Clinic, Stroke Group, Outpatient, Phone (2), Support Group, Other professional, Where ever suitable for patient, Rehabilitation Hospital (4), Connect London Centre, Age UK Haringey, Various, Community development element,

7.2.4 Waiting Times

Table 7.4 Other post-acute service median waiting times

Table 7.4 Other post dedice service median waiting times				
Waiting times between discharge/referral and	National	Your service(s)		
assessment/triage review (in days) (Q1.11)	Median (IQR*)			
6 month review provider only N=36	7 (3 – 30.5)			
Family and Carer Support Service N=166	3 (3 – 3)			
Waiting times between discharge/referral and treatment	National	Your service(s)		
(in days) (Q1.11)	Median (IQR*)			
6 month review provider only N=36	8.5 (4 – 138.5)			

3(3-5)

Standard for waiting times

Family and Carer Support Service N=166

Early Supported Discharge (ESD) teams should triage and treat the next day or within 24 hours of hospital discharge. All other post- acute stroke services should be triaging referrals within 14 days of receipt and offering treatment within 90 days of referral depending on individual patient need.

^{*} Inter-Quartile Range

Figures 7.5 and 7.6 show the national spread of waiting times to assessment/triage review and treatment within Family and carer support services. Services that fall within the new standard have been highlighted in blue. The dashed black line indicates your team.

Figure 7.5 Family and Carer Support services – National spread of waiting time to assessment/triage review

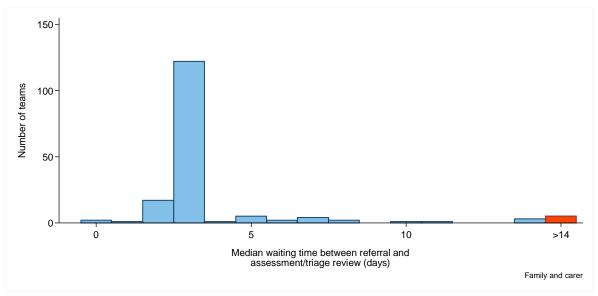
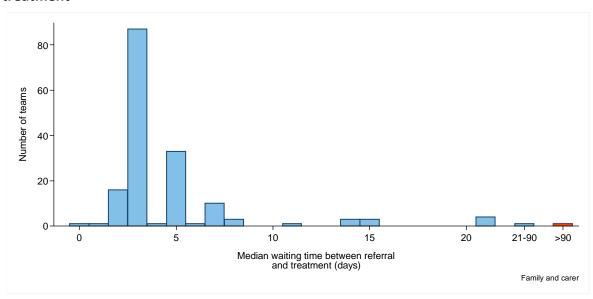


Figure 7.6 Family and Carer Support services - National spread of waiting times to treatment



Both 6 month review providers and Family and Carer Support Services appear very responsive, with a median of 7 and 3 days for triage and 8.5 and 3 days for treatment respectively - especially when compared to other outpatient or single therapy providers.

7.2.5. 7-day working

Many Other post-acute services which participated in the audit were available to stroke survivors 5 day a week or less, very few (1%) were available at weekends.

Table 7.5 Availability of other post-acute services

Number of days per week service is	available (Q1.4)	National	Your service(s)
6 month review provider only	Less than 5 days	10 (27.8%)	
N=36	5 days per week	24 (66.7%)	
	6 days per week	1 (2.8%)	
	7 days per week	1 (2.8%)	
Family and Carer Support Service	Less than 5 days	69 (41.6%)	
N=166	5 days per week	97 (58.4%)	

No Family and carer support services were available more than 5 days per week.

7.2.6 Staffing numbers

To make comparisons between staffing levels across different sized teams they have been calculated as ratios of staff per 100 stroke patient referrals in the last 12 calendar months.

Where access was via formal arrangements with other services/organisations, audit leads were asked to adjust the WTE for the time spent within their service alone.

7.2.6.1 Medical and nursing cover

Table 7.6 Access to medical and nursing staff

Access to doctor and nursing staff		National	Your service(s)	
(Q1.10)				
6 month review	Doctor	N (% YES)	6 (16.7%)	
provider only		Individuals (Median (IQR*))	3 (1 – 4)	
N=36		WTE (Median (IQR*))	1.1 (0.1 – 3.0)	
		WTE per 100 stroke patient	0.3 (0.1 - 0.8)	
		referrals (Median (IQR*)	0.3 (0.1 - 0.8)	
		Carries out 6 month reviews	3 (50.0%)	
	Nurse	N (% YES)	15 (41.7%)	
		Individuals (Median (IQR*))	1 (1 – 3)	
		WTE (Median (IQR*))	1.0 (0.5 – 2.0)	
		WTE per 100 stroke patient	0.3 (0.2 - 0.6)	
		referrals (Median (IQR*)	0.3 (0.2 - 0.0)	
		Carries out 6 month reviews	14 (93.3%)	
Family and Carer	Doctor	N (% YES)	2 (1.2%)	
Support Service		Individuals (Median (IQR*))	1 (1 – 1)	
N=166		WTE (Median (IQR*))	0.5 (0.0 – 1.0)	
		WTE per 100 stroke patient	0.1 (0.0 0.2)	
		referrals (Median (IQR*)	0.1 (0.0 - 0.2)	
	Nurse	N (% YES)	3 (1.8%)	
		Individuals (Median (IQR*))	2 (1 – 2)	
		WTE (Median (IQR*))	1.5 (1.0 – 1.8)	
		WTE per 100 stroke patient	10(02 10)	
		referrals (Median (IQR*)	1.0 (0.3 - 1.0)	
		Carries out 6 month reviews	2 (66.7%)	

Doctors did not carry out six month reviews in Family and Carer support services.

7.2.6.2 Access to therapy staff

Table 7.7 Access to therapy staff

Access to therapy staff		National	Your service(s)	
(Q1.10)			N=36	
6 month	Occupational	N (% YES)	10 (27.8%)	
review provider only	Therapists	Individuals (Median (IQR*))	2 (1 - 3)	
N=36		WTE (Median (IQR*))	1.0 (0.5 - 2.2)	
		WTE per 100 stroke		
		patient referrals	0.2 (0.1 - 0.5)	
		(Median (IQR*)		
		Carries out 6 month reviews	5 (50.0%)	
	Physiotherapists	N (% YES)	10 (27.8%)	
		Individuals (Median (IQR*))	2.5 (1 - 5)	
		WTE (Median (IQR*))	0.9 (0.4 - 2.6)	
		WTE per 100 stroke	0.2 (0.1 - 0.6)	
		patient referrals		
		(Median (IQR*)		
		Carries out 6 month	5 (50.0%)	
		reviews	3 (30.0%)	
	Speech and	N (% YES)	7 (19.4%)	
	Language	Individuals (Median	2 (1 - 3)	
	Therapists	(IQR*))	2 (1 - 3)	
		WTE (Median (IQR*))	0.8 (0.2 – 2.0)	
		WTE per 100 stroke		
		patient referrals	0.2 (0.0 - 0.8)	
		(Median (IQR*)		
		Carries out 6 month reviews	4 (57.1%)	

Table 7.7 continued Access to therapy staff

Access to therap	oy staff		National	Your service(s)
(Q1.10)			N=166	
Family and	Occupational	N (% YES)	4 (2.4%)	
Carer Support Service	Therapists	Individuals (Median (IQR*))	3 (1 - 5)	
N=166		WTE (Median (IQR*))	2.2 (1.0 - 4.2)	
		WTE per 100 stroke		
		patient referrals	1.8 (0.7 - 4.0)	
		(Median (IQR*)		
		Carries out 6 month reviews	1 (25.0%)	
	Physiotherapists	N (% YES)	4 (2.4%)	
		Individuals (Median (IQR*))	2 (1 - 4)	
		WTE (Median (IQR*))	1.9 (0.5 - 3.7)	
		WTE per 100 stroke		
		patient referrals	1.5 (0.4 - 3.8)	
		(Median (IQR*)		
		Carries out 6 month	2 (50 00()	
		reviews	2 (50.0%)	
	Speech and	N (% YES)	5 (3.0%)	
	Language Therapists	Individuals (Median (IQR*))	2 (1 - 3)	
		WTE (Median (IQR*))	1.0 (0.9 - 1.3)	
		WTE per 100 stroke		
		patient referrals	1.0 (0.6 – 2.7)	
		(Median (IQR*)		
		Carries out 6 month reviews	2 (40.0%)	

^{*} Inter-Quartile Range

There are some 6 month review services using doctors and nurses but the majority do not have clinicians within the service. It is important then that staff performing 6 month reviews are trained and competent in the clinical aspects of the review including using the SSNAP data set to drive improvement related to secondary stroke prevention and disability measured by the Modified Rankin Scale. There is very little clinician involvement in Family Support Services where the emphasis should be on information on how to access clinical services for the purposes of 'signposting' or onward referral of stroke survivors.

7.2.6.2 Access to other staffing disciplines

Table 7.8 Six month review only providers access to other staffing disciplines

Access to other		National	Your service(s)
disciplines (Q1.10)		N=36	
Clinical Psychology	N (% YES)	6 (16.7%)	
	Individuals (Median (IQR*))	1.5 (1 - 2)	
	WTE (Median (IQR*))	1.2 (0.4 - 1.6)	
	WTE per 100 stroke patient referrals	0.2 (0.1 - 0.4)	
	(Median (IQR*)	0.2 (0.1 0.4)	
	Carries out 6 month reviews	1 (16.7%)	
Social Worker	N (% YES)	4 (11.1%)	
	Individuals (Median (IQR*))	1 (1 - 7)	
	WTE (Median (IQR*))	1.0 (0.8 – 7.0)	
	WTE per 100 stroke patient referrals (Median (IQR*)	0.3 (0.2 - 2.6)	
	Carries out 6 month reviews	1 (25.0%)	
Rehabilitation/Therapy	N (% YES)	9 (25.0%)	
Assistant	Individuals (Median (IQR*))	2 (1 - 3)	
	WTE (Median (IQR*))	1.0 (1.0 - 1.8)	
	WTE per 100 stroke patient referrals (Median (IQR*)	0.7 (0.3 - 0.8)	
	Carries out 6 month reviews	7 (77.8%)	
Dietitian	N (% YES)	3 (8.3%)	
	Individuals (Median (IQR*))	2 (1 - 5)	
	WTE (Median (IQR*))	2.0 (1.0 - 3.6)	
	WTE per 100 stroke patient referrals (Median (IQR*)	0.5 (0.4 - 1.4)	
Family and Carer	N (% YES)	9 (25.0%)	
Support Worker	Individuals (Median (IQR*))	1 (1 – 3)	
	WTE (Median (IQR*))	0.8 (0.6 – 1.5)	
	WTE per 100 stroke patient referrals	0.5 (0.3, 0.0)	
	(Median (IQR*)	0.5 (0.3 - 0.9)	
	Carries out 6 month reviews	7 (77.8%)	
Orthotics	N (% YES)	5 (13.9%)	
Orthoptics	N (% YES)	4 (11.1%)	
Podiatry	N (% YES)	5 (13.9%)	
Other**	N (% YES)	10 (27.8%)	
	Carries out 6 month reviews	10 (100.0%)	

^{*} Inter-Quartile Range

^{**} Please see table 7.13

Table 7.9 Family and Carer Support Services access to other staffing disciplines

Access to other disciplines		National	Your service(s)
(Q1.10)		N=166	
Clinical Psychology	N (% YES)	5 (3.0%)	
	Individuals (Median (IQR*))	1 (1 - 1)	
	WTE (Median (IQR*))	0.5 (0.5 - 0.5)	
	WTE per 100 stroke patient		
	referrals	0.1 (0.1 - 0.2)	
	(Median (IQR*)		
	Carries out 6 month reviews	1 (20.0%)	
Rehabilitation/Therapy	N (% YES)	4 (2.4%)	
Assistant	Individuals (Median (IQR*))	2 (1 - 6)	
	WTE (Median (IQR*))	1.7 (1.0 - 5.2)	
	WTE per 100 stroke patient		
	referrals	1.7 (1.0 - 3.6)	
	(Median (IQR*)		
	Carries out 6 month reviews	1 (25.0%)	
Family and Carer Support	N (% YES)	156 (94.0%)	
Worker	Individuals (Median (IQR*))	2 (1 – 3)	
	WTE (Median (IQR*))	1.0 (0.8 – 2.1)	
	WTE per 100 stroke patient		
	referrals	0.7 (0.5 - 1.3)	
	(Median (IQR*)		
	Carries out 6 month reviews	21 (13.5%)	
Other**	N (% YES)	9 (5.4%)	
	Carries out 6 month reviews	3 (33.3%)	

^{*} Inter-Quartile Range

Access to Social Workers and Dietitians was only available at one Family and Carer service(s). The Social Worker carried out 6 month reviews.

Your service offered access to a Social Worker:

Your service offered access to a Dietitian:

As might be expected stroke survivors being supported by family and carer services did not have access to Orthotics, Orthoptics or Podiatry. None of these disciplines carried out 6 month assessment reviews within 6 month review provider services.

^{**}Health and wellbeing Development Worker (2), Stroke (Support) Co-ordinator (7), Individual with health professional background, Support Worker, Stroke Specialist Nurse (2), Counsellor (2), Stroke Association, Peer Support Officer, Trainee Health Psychologist, Expert Patient, Volunteers

7.2.7 Capacity and workload of services

Table 7.10 Number of patients referred and treated

Number of patient referrals (Q1.6, 1.7 & 1.8)		National	Your service(s)
		M (IQR)	
6 month review provider only	Number of stroke patients <u>treated</u> in last 7 calendar days	7 (4.5 - 16)	
N=36	Number of <u>ALL patients referred</u> in last 12 calendar months	274 (144.5 - 583)	
	Number of <u>stroke patients referred</u> in last 12 calendar months		
	Percentage of total referrals that were	100.0%	
	stroke	(100%-100%)	
Family and Carer Support Service N=166	Number of stroke patients <u>treated</u> in last 7 calendar days	21.5 (10 - 49)	
	Number of <u>ALL patients referred</u> in last 12 calendar months	185.5 (90 - 364)	
	Number of <u>stroke patients referred</u> in last 12 calendar months	175 (90 - 356)	
	Percentage of total referrals that were	100.0%	
	stroke	(100%-100%)	

Figures 7.7 and 7.8 show the relationship between the total number of patients per service and the percentage of those that were stroke.

Figure 7.7 Six month review providers only - Relationship between total referrals and percentage of stroke patients

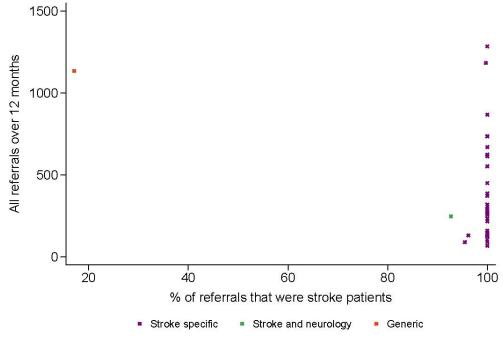
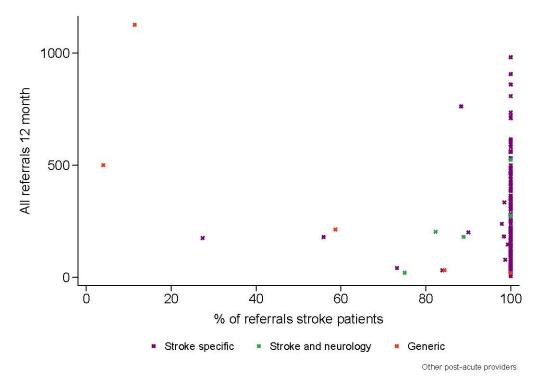


Figure 7.8 Family and Carer Support services - Relationship between total referrals and percentage of stroke patients



Figures 7.9 shows correlation between total patient referrals for Family and carer support services within the 12 calendar months preceding the audit date (1 April 2015) and the total Whole Time Equivalent (WTE) of staff.

Figure 7.9 Family and Carer Support services - Relationship between total referrals and total WTE of staff

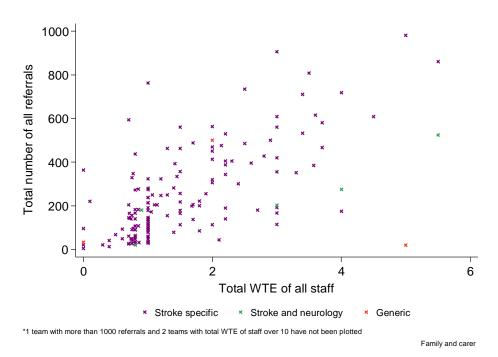
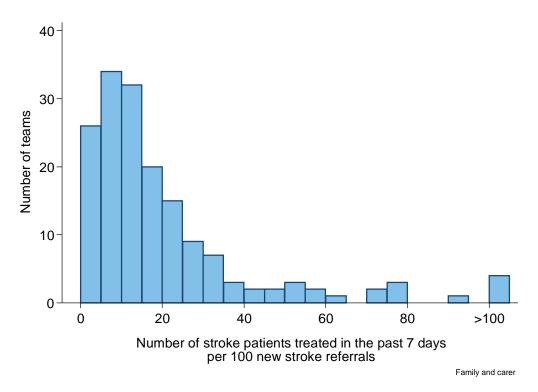


Figure 7.10 shows the national range of number of stroke patients treated by family and carer support services in the 7 days preceding the audit date (1 April 2015). A ratio of this has been given by 100 stroke patient referrals in the last 12 calendar months to enable comparison of services of different sizes and capacity. These figures give an indication of turnover of patients throughout the year.

Figure 7.10 Family and Carer Support services - National spread of patients treated in the last 7 days per 100 stroke patient referrals



If you have a family and carer support service, the vertical black line shows your services location within the national spread in both the graphs above.

7.2.8 Staff education

Within those 13 6 month review services and 7 Family and carer support services with access to therapists, 92% and 71% provided their therapists with the opportunity to attend training respectively. Additionally, within those services who had rehabilitation assistants 100% of 6 month review services (9/9) and 75% Family and carer support services (3/4) provided the opportunity for them to attend training.

Details on the median number of training sessions attended can be found within the Phase 2 Full Results Portfolio.

7.2.9 Team meetings

7.2.9.1 Multi-disciplinary team meetings

31% and 25% of 6 month review services and Family and carer support services held multidisciplinary meetings to discuss their stroke patients respectively. Within those services that did hold regular meetings nearly three quarters of these were held at least once a week, with only 27% of 6 month review services and 29% of Family and carer support services.

Details on the staffing disciplines which attended these meetings can be found within the Phase 2 Full Results Portfolio.

7.2.9.2 Single Discipline team meetings

17% of 6 month review services and 34% of Family and carer support services held single discipline meetings. Within those that did, over 80% of both services held these at least once a week.

7.2.10 Time limits service

Half of services (50%) which offered 6 month reviews only had a time limit to their service, with the majority (94% being by duration (months)). However, only 27% (45) of family and carer support services had a limit on the time stroke survivors had access to their services and all that did measuring this by duration (months).

Full details on which of which teams had time limits to their services and how this was measured can be found within the Phase 2 Full Results Portfolio.

7.2.11 Re- referral

Patients could be re-referred to 78% of 6 month review services and 99% of Family and carer support services.

Detail on how this re-referral could be done can be found in the Phase 2 Full Results Portfolio.

7.2.12 Treatment of patients in care homes

Nearly all (92%) of 6 month review only services are accessing patients residing within care homes, with 74% of Family and Carer support services also doing the same.

Table 7.20 Other post-acute services treating patients within care homes

Treatment of patients within care homes (Q1.12)	National	Your service(s)
6 month assessment provider only N=36	33 (91.7%)	
Family and Carer Support Service N=166	123 (74.1%)	

7.2.13 Information and training for stroke survivors and their carers

7.2.13.1 Information availability

NICE Quality Standard: Carers of people with stroke are provided with written information about the patient's diagnosis and management plan, and sufficient practical training to enable them to provide care.

<u>Table 7.21 Information available to stroke patients</u>

Information which is made able to patients within your service		National	Your service(s)
(more than one option	could be selected) (Q1.18)		
6 month assessment	Patient versions of national and/or local	31 (86.1%)	
provider only	guidelines/standards	31 (80.1%)	
N = 36	Social Services local Community Care	35 (97.2%)	
	arrangements	33 (97.2%)	
	The Department for Work and Pensions	32 (88.9%)	
	Information on stroke	36 (100.0%)	
	Secondary prevention advice	36 (100.0%)	
	Local and national patient organisations	36 (100 0%)	
	(eg Stroke Association)	36 (100.0%)	
Family and Carer	Patient versions of national and/or local	142 (96 10/)	
Support Service	guidelines/standards	143 (86.1%)	
N = 166	Social Services local Community Care	147 (88.6%)	
	arrangements	147 (88.0%)	
	The Department for Work and Pensions	146 (88.0%)	
	Information on stroke	165 (99.4%)	
	Secondary prevention advice	162 (97.6%)	
	Local and national patient organisations	4.63 (00.30()	
	(eg Stroke Association)	163 (98.2%)	

These services are providing the highest rates of patient and carer information in the audit – which is reassuring and appropriate given the advocacy role of such services.

Other post-acute service results

7.2.13.1 Self-management and training

Recommendation – Stroke Guidelines (Fourth Edition) Self-efficacy training

All patients should be offered training in self-management skills, to include active problemsolving and individual goal setting.

80% of both 6 month review providers and family and carer support services offer their stroke patients access to self-management tools and courses.

Table 7.21 Access to self-management tools

Patients offered access to self-management	National	Your service(s)
tools and courses (Q1.19)		
6 month review provider N=36	29 (80.6%)	
Family and Carer Support Service N=166	132 (79.5%)	

7.2.14 Participation in the clinical component of SSNAP

Of the 36 six month review providers identified in this audit, 32 (89%) of them are currently registered on SSNAP. 29 of the Family and Carer support services also carry out 6 month reviews, of which 13 (45%) are registered on SSNAP. There were 11 6 month review services and 39 Family and Carer Support services identified for the post-acute provider audit which did not submit data.

Your 6 month reviews only service is participating in SSNAP:

Your Family and Carer Support service is participating in SSNAP:

According to the latest SSNAP quarterly results (January – March 2015) 31,916 stroke survivors were considered eligible to receive a 6 month review. 6,906 (22%) of these reviews were entered onto the SSNAP webtool.

7.2.15 Service commissioning

Your service is commissioned by:

Section 8. Vocational rehabilitation

Recommendation - Stroke Guidelines (Fourth Edition)

6.29.1

A - Every person should be asked about the work and/or leisure activities they undertook before their stroke.

B - Patients who wish to return to work (paid or unpaid employment) should:

- have their work requirements established with their employer (provided the patient agrees)
- be assessed cognitively, linguistically and practically to establish their potential
- be advised on the most suitable time and way to return to work, if this is practical
- be referred to a specialist in employment for people with disability if extra assistance or advice is needed (a disability employment advisor, in England)
- be referred to a specialist vocational rehabilitation team if the disability employment advisor is unable to provide the necessary rehabilitation.

8.1 Service participation

All services (604) that participated in Phase 2 were asked for information on vocational rehabilitation. Of these including two services that only provided vocational rehabilitation, 599 services submitted data. Of these 599 services only 92 (15%) were commissioned to carry out vocational rehabilitation.

There were four services which provided core service type data but did not complete the vocational rehabilitation questions. Two services carried out vocational rehabilitation only.

Does your service offer Vocational Rehabilitation:

Of the 507 service who were not, 263 were able to identify an alternative service which they could refer their patients to for vocational rehabilitation.

If no, do you refer to an alternative service:

If yes, the name of this service is:

Of the 599 services which provided vocational rehabilitation information only 92 (15%) services included in the audit were commissioned to deliver vocational rehabilitation. This suggests vocational rehabilitation after stroke is a low commissioning priority within the NHS leaving many patients with unmet needs around finding their way back to the workplace, education or previous leisure pursuits or pastimes.

8.2 Service characteristics

8.2.1 Service location

Vocational rehabilitation is taking place most commonly in patients' homes (79%) and workplaces (69%). Just over half of services take place in community centres or voluntary groups.

Table 8.1 Location of vocational rehabilitation services

Where service is provided (more than one	National	Your service
option could be selected) (Q1.2)	N = 92	
Acute hospital	5 (5.4%)	
Community Hospital	12 (13.0%)	
Doctors surgery	1 (1.1%)	
Health centre	5 (5.4%)	
Clinic	14 (15.2%)	
Leisure Centre/Gym facility	24 (26.1%)	
Patient/carer/family home	73 (79.3%)	
Care home	10 (10.9%)	
Patient's workplace	63 (68.5%)	
Community centre/voluntary group	47 (51.1%)	
Other*	17 (18.5%)	

^{*} Any suitable location (2), Icanho, Satellite, Rehabilitation Centre, Job Centre, Topaz Stroke Group, College/Higher Education facility (2), Stroke Association, Specialist Rehabilitation Hospital (2), Voluntary organisations, Patients home (2), DWP, Therapy Centre (2), Outpatient department

Vocational rehabilitation focusses on goals related to returning to work or leisure pursuits and this is reflected in the varied location of services. Services need to be flexible to deliver vocational rehabilitation in the most appropriate location for an individual.

8.2.2 Disciplines responsible for delivering vocational rehabilitation

Vocational rehabilitation is predominantly undertaken by Occupational Therapists (79%), but nearly half if also carried out by Physiotherapists, Speech and Language Therapists and Rehabilitation Assistants.

Table 8.2 Disciplines carrying out vocational rehabilitation

Disciplines responsible for delivery therapy (more	National	Your service
than one option could be selected) (Q1.3)	N = 92	
Clinical psychologist	30 (32.6%)	
Occupational therapist	73 (79.3%)	
Physiotherapist	42 (45.7%)	
Social worker	2 (2.2%)	
Specialist nurse	7 (7.6%)	
Speech and Language therapy	37 (40.2%)	
Rehabilitation/therapy assistant	42 (45.7%)	
Family/carer support worker	23 (25.0%)	
Other*	15 (16.3%)	

^{*} Employment advisors, Job Centre, Stroke Association (2), DEA liaises closely, Stroke Co-ordinator, Work Placement Consultant, OT student volunteers, Job Coach (2), Volunteers, Assistant Psychologist, Mental Health Nurse, Complex Case Manager (2)

8.2.3 Age ranges offered vocational rehabilitation

Just over 80% of services are offering vocational rehabilitation to all age ranges, meaning that stroke survivors even past the conventional age of retirement are being offered this service if they meet the service's inclusion criteria (please refer to question 1.5).

Table 8.3 Age ranges offered vocational rehabilitation

What age ranges are offered vocational	National	Your service
rehabilitation (Q1.4)	N = 92	
All	75 (81.5%)	
If not all (more than one option could be selected):	N = 17	
18-49	14 (82.4%)	
50-68	16 (94.1%)	
69+	4 (23.5%)	

8.2.4 Types of patients offered vocational rehabilitation

Over 70% of services will offer either all stroke patients or stroke patients who are considered fit enough to return to work the opportunity to have vocational rehabilitation.

Table 8.4 Types of patients offered vocational rehabilitation

Who is offered vocational therapy	National	Your service
(Q1.5)	N = 92	
All stroke patients	29 (31.5%)	
Only stroke patients who are considered fit enough to return to work	39 (42.4%)	
Only stroke patients who are considered fit enough to return to work		
and were not previously unemployed	9 (9.8%)	
Other*	15 (16.3%)	

^{*} All patients with neurological diagnosis (2), All patients with a goal around work (9), Any patient under care of team, Stroke patients employed at time of stroke, All patients (2)

8.2.5 Number and intensity of interventions

Table 8.5 Number of interventions given

Number of intervention sessions	National	Your service
given (Q1.6)	N = 92	
<5 Sessions	18 (19.6%)	
5-10 Sessions	41 (44.6%)	
11-15 Sessions	17 (18.5%)	
16+ Sessions	16 (17.4%)	

Table 8.6 Intensity of interventions given

What intensity are interventions	National	Your service
normally given (Q1.6)	N = 92	
Daily	5 (5.4%)	
Weekly	59 (64.1%)	
Fortnightly	25 (27.2%)	
Monthly	3 (3.3%)	

8.2.6 Eligibility of patients

Table 8.7 When patients would be eligible to receive vocational rehabilitation

When would a patient be eligible	National	Your service
to receive vocational	N = 92	
rehabilitation? (more than one		
option could be selected) (Q1.7)		
Upon discharge/referral from		
inpatient care	51 (55.4%)	
Upon discharge/referral from		
outpatient/domiciliary care	32 (34.8%)	
On return to work	36 (39.1%)	
When patient is discharged home	70 (76.1%)	

The definition of vocational rehabilitation is broad and services providing this are not focussed only on return to work. There needs to be a more detailed research and evaluation of vocational rehabilitation provision for stroke and other related long term neurological conditions to inform future service improvement and cost effectiveness.

Intercollegiate Stroke Working Party – List of Members

Chair

Professor Anthony Rudd, Professor of Stroke Medicine, King's College London; Consultant Stroke Physician, Guy's and St Thomas' NHS Foundation Trust

Associate directors from the Stroke Programme at the Royal College of Physicians

Professor Pippa Tyrrell, Professor of Stroke Medicine, University of Manchester; Consultant Stroke Physician, Salford Royal NHS Foundation Trust

Dr Geoffrey Cloud, Consultant Stroke Physician, Honorary Senior Lecturer Clinical Neuroscience, St George's University Hospitals NHS Foundation Trust, London

Dr Martin James, Consultant Stroke Physician, Royal Devon and Exeter NHS Foundation Trust; Honorary Associate Professor, University of Exeter Medical School

List of Members

Association of Chartered Physiotherapists in Neurology

Dr Nicola Hancock, Lecturer in Physiotherapy, School of Health Sciences, University of East Anglia

AGILE – Professional Network of the Chartered Society of Physiotherapy
Mrs Louise McGregor, Allied Health Professional Therapy Consultant, St George's University
Hospitals NHS Trust, London

Association of British Neurologists

Dr Gavin Young, Consultant Neurologist, The James Cook University Hospital, South Tees Hospitals NHS Foundation Trust

British Association of Stroke Physicians

Dr Neil Baldwin, Consultant Stroke Physician, Wye Valley NHS Trust

Dr Damian Jenkinson, Consultant in Stroke Medicine, Dorset County Hospital Foundation Trust

British Society of Rehabilitation Medicine/Society for Research in Rehabilitation

Professor Derick Wade, Consultant in Rehabilitation Medicine, The Oxford Centre for Enablement

British Geriatrics Society

Professor Helen Rodgers, Professor of Stroke Care, Newcastle University

British and Irish Orthoptic Society

Dr Fiona Rowe, Reader in Orthoptics and Health Services Research, University of Liverpool

British Psychological Society

Dr Audrey Bowen, The Stroke Association John Marshall Memorial Reader in Psychology, University of Manchester

Dr Jason Price, Consultant Clinical Neuropsychologist, The James Cook University Hospital

British Society of Neuroradiologists

Dr Andrew Clifton, Interventional Neuroradiologist, St George's University Hospitals NHS Foundation Trust, London

Chartered Society of Physiotherapy

Dr Cherry Kilbride, Senior Lecturer in Physiotherapy, Institute of Health, Environment and Societies, Brunel University, London

The Cochrane Stroke Group

Professor Peter Langhorne, Professor of Stroke Care Medicine, University of Glasgow

College of Occupational Therapists and Special Section Neurological Practice
Professor Avril Drummond, Professor of Healthcare Research, University of Nottingham
Mrs Karen Clements, Clinical Specialist Occupational Therapist – Stroke, London Road Community
Hospital

College of Paramedics

Mr Joseph Dent, Advanced Paramedic, College of Paramedics

Faculty of Prehospital Care of the Royal College of Surgeons of Edinburgh and the National Ambulance Service Medical Directors Group

Dr Neil Thomson, Interim Deputy Medical Director, London Ambulance Service NHS Trust

Health Economics Advice

Professor Anita Patel, Chair in Health Economics, Queen Mary University of London

NIMAST (Northern Ireland)

Dr Michael Power, Consultant Physician Ulster Hospital Belfast, Founder and Committee Member NIMAST

Patient representative

Mr Robert Norbury

Patient representative

Mr Stephen Simpson

Patient representative

Ms Marney Williams

Public Health England/Royal College of Physicians

Dr Benjamin Bray, Clinical Research Fellow, Kings College London

Royal College of Nursing

Mrs Diana Day, Stroke Consultant Nurse, Addenbrooke's Hospital, Cambridge University Hospitals NHS Foundation Trust

Dr Amanda Jones, Stroke Nurse Consultant, Sheffield Teaching Hospitals NHS Foundation Trust

Royal College of Radiologists

Prof Philip White, Hon Consultant Neuroradiologist, Newcastle Upon Tyne Hospitals NHS Foundation Trust

Royal College of Speech & Language Therapists

Ms Rosemary Cunningham, Speech and Language Therapy Team Manager, Royal Derby Hospital (Derbyshire Community Health Services Foundation Trust)

Royal College of Speech & Language Therapists

Professor Pam Enderby, Professor of Rehabilitation, University of Sheffield Dr Sue Pownall, Head of speech and Language Therapy, Sheffield Teaching Hospitals NHS Foundation Trust

Southern Health and Social Care Trust

Dr Michael McCormick, Consultant Geriatrician, Southern Health & Social care trust

Stroke Association

Mr Jon Barrick, Chief Executive, Stroke Association
Mr Dominic Brand, Director of Marketing and External Affairs, Stroke Association

Welsh Government Stroke Implementation Group

Dr Phil Jones, Clinical Lead for Wales, Hywel Dda University Health Board

PHASE 2 – AUDIT OF POST-ACUTE STROKE SERVICES

Paper questionnaire

Definition of post-acute service

We define post-acute services as ANY service which follows acute hospital in-patient care. It includes any post-acute services which provides medical and/or emotional needs and support to people who have been discharged from traditional hospital but who continue to need medical or general support.

Completing your questionnaire

Step by step instructions for how to complete and lock your questionnaire on the SSNAP webtool will be provided to support you during the data collection period. This document has been made available to give teams the opportunity to review the data being asked for and start the process of collecting in on paper if they wish to.

Dependent on what service functions you have identified for your team during registration, you will only be required to answer questions pertaining to that/those service functions. For example, if you have confirmed you carry out an Inpatient, ESD and CRT function you will be required to complete the inpatient questions (pages 2 – 8) and two sets of the domiciliary questions – one for the ESD team and one for the CRT team (pages 9– 16). The audit questionnaire can_be found by logging into the SSNAP webtool (www.strokeaudit.org) and going to Post-acute > Proforma. For audit leads who are primary leads for more than one service, you will need to select the correct service from the drop down list.

THIS DOCUMENT WILL NOT BE ACCEPTED AS A DATA SUBMISSION. ALL SUBMISSIONS MUST BE MADE VIA THE SSNAP WEBTOOL.

Contents

Questionnaire for post-acute inpatient care service	Pages 2 – 8
Questionnaire for outpatient, domiciliary, single disciplines and other post-acute service	Pages 9 – 16
Questionnaire for vocational rehabilitation service (to be completed by all teams)	Pages 17 - 19

Service function:

• Post-acute inpatient care

Question No	Data item	Answer options	Notes
1.1	Is this service registered on the Sentinel Stroke National Audit Programme (SSNAP) webtool to participate in or receive information on the SSNAP clinical or organisational audit?	Yes No	
1.1.1	If yes, what is its SSNAP team code?	Free text	If you participate on SSNAP but are not sure of your SSNAP code please go to support resources>team code lists.
1.2	Is this service stroke/neurology specific?	Yes No	If yes, cannot answer 1.2.1 If no, cannot answer 1.3
1.2.1	If no, does it have a designated unit where stroke patients are treated?	Yes No	
1.3	This team treats:	(i) Stroke and general neurology patients(ii) Only stroke patients	Select one only
1.4	How many stroke patients have been treated by this service in the last 7 calendar days?		Please answer within a range of 1-1000
1.5	How many new stroke patient referrals has this service received in the last 12 calendar months?		Please answer within a range of 1-1000
1.6	How many new patients (all) referrals has this service received in the last 12 calendar months?		Please answer within a range of 1-3000

Question	Data item	Answer options	Notes
No			
1.7	What is the total number of beds within this service that may be used by stroke patients?		Please enter a number
1.8	 Who provides medical cover for stroke patients at this service? Stroke specialist doctor (Consultant level/ Staff Grade) Non-specialist doctor (Consultant level/ Staff Grade) Junior doctor GP Other (please specify) 		Tick that all that applies. If other is chosen please specify in the box provided.
1.9	How many days per week is there a consultant led ward round?		Please enter a range from 0-7days.
1.10	How many registered nurses are normally on duty at 10AM for these beds? Of those nurses on duty at 10AM, how many are trained in: (a)Swallow Screening (b)Stroke assessment and Management		Please enter a number. If zero is entered for 1.10 then 1.10a and 1.10b cannot be answered.
1.11	How many registered nurses are normally on duty at 10PM for these beds?		Please enter a number
1.12.1	How many individual nurses does this service have which treat stroke patients?		Please enter a number

Question No	Data item	Answer options	Notes
1.12.2	What is the total establishment whole time equivalents (WTE's) of nurses which treat stroke patients?		Please answer within a range of 0.1-99 and 2 decimal points are permitted.
1.13	Do patients within this unit have access to the following therapy staff (select all that apply):	 (a) Occupational therapy (b) Physiotherapy (c) Speech and Language Therapy (i) How many days per week do your patients normally have access to these disciplines? (ii) How many individuals does this service have? (iii) What is the total establishment whole time equivalents (WTE) 	If yes to 1.13a, 1.13b or 1.13c, sub questions within each also need to be answered. If no to 1.13a, 1.13b or 1.13c sub questions cannot be answered.
1.14	Are stroke patients from this service discharged with a joint care plan?	Yes No	
1.15	Do stroke patients from this service have access to their written rehabilitation plan?	Yes No	
1.16	What are the other disciplines of this stroke service? (i) Clinical psychology (ii) Social work (iii) Rehabilitation/Therapy assistants (iv) Dietetics (v) Orthotics (vi) Orthoptics (vii) Podiatry/foot health	1.16(a)-(h): Yes No If yes to 1.16(a)-(h): (viii) ithin 5 days within 7 days >7 days	If yes to any from 1.16(a)-1.16(h), sub questions within each also need to be answered. (i) select one only If no to any from 1.16(a)-1.16(h), sub questions cannot be answered.

Question	Data item	Answer options	Notes
No			
	(viii) Other (please specify)	(ii) Enter a whole number (iii) Enter number	
	(i) How quickly do your patients have access		
	(ii) How many individuals do you have?		
	(iii) What is the total establishment whole time equivalents (WTE's)		
1.17	Where is this stroke service provided?		Select all that apply.
	Rehabilitation beds in acute trust		,,,
	Rehabilitation in community trust		
	 Private sector provider (e.g. care home) 		
1.18	Does this service have patient information	Yes	Select one option for 1.18(a) – 1.18(f)
	displayed/available on the following?	No	
	 (a) Patient versions of national and/or local guidelines/standards (b) Social Services local Community Care arrangements (c) The Department for Work and Pensions (d) Information on stroke (e) Secondary prevention advice (f) Local and national patient organisations (e.g. Stroke Association) 		
1.19	Do any staff from this service routinely carry out 6 month assessment reviews?	Yes No	If no selected, 1.19.1 will not be available.
1.19.1	If yes, which disciplines carry out routine six month assessments? • Stroke specialist doctor (Consultant level/ Staff Grade) • Non-specialist doctor (Consultant level/ Staff Grade) • Junior doctor		Tick that all that applies. If other is chosen please specify in the box that provides cover.

Question No	Data item	Answer options	Notes
	 GP Nurse Occupational therapy Physiotherapy Speech and Language Therapy Clinical psychology Social work Dietetics Orthoptics Orthotics Podiatry Other (please specify) 		
1.20	Does this service routinely offer training for carers?	Yes No	Select one option
1.21	Does this service provided access to self- management tool or courses for stroke patients?	Yes No	Select one option
1.22	Is there any opportunity for nurses to attend internal or external training courses related to stroke management?	Yes No	If no is selected, 1.22.1 cannot be answered.
1.22.1	If yes, how many sessions have these nurses attended in the last 12 calendar months? (1 session = half day)		Please enter a number
1.23	Is there any opportunity for therapists to attend internal or external training courses related to stroke management?	Yes No	If no is selected, 1.23.1 cannot be answered.
1.23.1	If yes, how many sessions have these therapists attended in the last 12 calendar months? (1 session = half day)		Please enter a number

Question	Data item	Answer options	Notes
No			
1.24	Is there any opportunity for rehabilitation/therapy assistants to attend internal or external training courses related to stroke management?	Yes No	If no is selected, 1.24.1 cannot be answered.
1.24.1	If yes, how many sessions have these therapists attended in the last 12 calendar months? (1 session = half day)		Please enter a number
1.25	Are individual stroke patients discussed in the context of a formal multidisciplinary team meeting?	Yes No	If no selected, 1.25.1 and 1.25.2 not available.
1.25.1	If yes, how often are these meetings normally held?	Less than once a week Once a week Twice a week More than twice a week	Select one option.
1.25.2	Which disciplines regularly attend these meetings? Clinical psychologist Dietician Occupational therapist Physiotherapy Social worker Specialist doctor Specialist nurse Specialist nurse Speech and Language therapy Generic therapy worker Family/carer support worker Orthotics Orthoptics Podiatry/foot health Other (please specify)		At least two disciplines must be chosen. If other is chosen, please specify the discipline type. Tick that all that applies. If other is chosen please specify in the box that provides cover.

Question No	Data item	Answer options	Notes
1.26	Who commissions this service?		Please select the applicable CCGs, LCG or Health Boards that commission your service from dropdown.
			More than one can be selected.
			Please contact the SSNAP post-acute team if your commissioner does not appear in the list.
1.27	In what capacity are you completing the information for this service (choose one)	Lead 1 Lead 2	Select one
		Other (please enter details below)	If other is selected, 1.28 will not be made available to you but must enter your details for 1.28.1 or details of who we can contact in regards to the data submitted.
1.28	Can we contact you regarding any data queries for this service?	Yes No	Select one option If yes, 1.28.1 cannot be answered If no selected, 1.28.1 will need to be answered.
1.28.1	If not you, who do we contact if we have any queries regarding the data for this service? (a) Name (b) Title (c) Contact email (d) Phone	Free text	All details must be entered if made available to you.
1.29	If we were to map the location of the services (where they are based) from this audit, please provide the post code that would be most appropriate for this service (its base, not the area which it covers).	Alphanumeric	A valid post code must be entered. Please leave a clear space of one character between the two parts of the postcode <i>e.g. XX00 OXX</i>

Service Function(s):

- Outpatient care (non-domiciliary)
- Early Supported Discharge Team (ESD)
- Longer Term Community Rehabilitation Team (CRT)
- Domiciliary only (not ESD or CRT)
- Other post-acute organisations

Please note that some questions are not applicable to every service function. If this is the case the question will be missing from that audit section.

Question	Data Item	Data Definition	Audit Help Notes
No			
1.1	Is this service registered on the Sentinel Stroke	Yes	If no, do not answer 1.1.1
	National Audit Programme (SSNAP) webtool to	No	This question will not appear if your team
	participate in or receive information on the		function is a type of single discipline provider;
	SSNAP clinical or organisational audit?		and therefore does not need to be answered.
1.1.1	If yes, what is its SSNAP team code?	Free Text	If you participate on SSNAP but are not sure of
			your SSNAP code please go to support>
			resources>team code lists
1.2	Non – ESD teams: Is this service	Yes	Select one only
	stroke/neurology specific?	No	
	ESD teams: Is this service stroke specific?		
1.3	This team treats:	(i) Only stroke patients	Select one only
		(ii) Stroke and general neurology patients	
1.4	How many days per week is this service		Select one only
	available?		
	• <5 days		
	5 days per week		
	6 days per week		
	7 days per week		

Question No	Data Item	Data Definition	Audit Help Notes
1.5	Does this service have a spasticity service?	Yes No	Select one option This question will not appear if your team function is Early supported Discharge (ESD), Longer Term Community Rehabilitation Team (CRT), a Single Discipline or other post-acute organisations and therefore does not need to be answered.
1.6	How many stroke patients have been treated by your service in the last 7 calendar days?	Please enter a number	Please answer within a range of 1-1000
1.7	How many new stroke patient referrals has your service received in the last 12 calendar months? (By the staff you have declared in this proforma only)	Please enter a number	Please answer within a range of 1-1000
1.8	How many new patients (all) referrals has your service received in the last 12 calendar months? By the staff you have declared in this proforma only)	This refers to ALL patients who have to come to your service within the last 12 months prior to and including the 1 April 2015(2 April 2014 – 1 April 2015).	Please answer within a range of 1-3000 This should not be less than the total for 1.6 or 1.7
1.9	Can patients be re-referred to this service?	Yes No	Select one option This question will not appear if your team function is Outpatient care (non-domiciliary) and therefore does not need to be answered.
1.9.1	If yes, how are they re-referred? (tick all that apply) • Directly (self, patient and/or carer) • Hospital • GP • Other (please specify)		Select all that apply. If other is selected please specify. This question will not appear if your team function is Outpatient care (non-domiciliary) and therefore does not need to be answered.

Question	Data Item	Data Definition	Audit Help Notes
No			
1.10	Which of the following disciplines do stroke patients at this service have access to? (a) Clinical Psychologist (b) Dietician (c) Occupational Therapist (d) Physiotherapist (e) Social Worker (f) Doctor (g) Nurse (h) Speech and Language Therapist (i) Rehabilitation/Therapy assistant (j) Family/Carer support worker (e.g. Stroke Association) (k) Orthotics (l) Orthoptics (m) Podiatry (n) Other (i) How many individuals do you have? (ii) What is the total establishment whole time	1.10(a)-(n): Yes No If yes to 1.10(a)-(n): (i) within 5 days within 7 days >7 days (ii) Enter a whole number (iii) Enter number	If yes to any from 1.10(a)-1.16(n), sub questions within each also need to be answered. (i) select one only If no to any from 1.10(a)-1.16(n), sub questions cannot be answered. You will not need to provide number of individuals or WTE for Orthotics, Orthoptics, Podiatry or Other.
	equivalents (WTE's)? (iii) Do any staff from this discipline carry out six month assessment reviews?		
1.11.1	What is the median waiting time (in the last 6 months) between discharge/referral and this service first carrying out an initial triage review?	Please enter a number	Range between 0-999 days and only whole numbers are permitted.
1.11.2	What is the median waiting time (in the last 6 months) between discharge/referral and the treatment commencing at this service?	Please enter a number	Range between 0-999 days and only whole numbers are permitted.

Question	Data Item	Data Definition	Audit Help Notes
No			·
1.12	Does this service treat patients who reside in	Yes	Select one option.
	care homes?	No	
1.13	Does a member of this ESD team attend	Yes	Select one option.
	multidisciplinary team meetings (MDT)	No	
	meetings at the local acute hospitals to discuss		This question will only appear if your team
	stroke patients currently receiving acute care?		function is Early supported Discharge (ESD).
1.14	Are stroke patients discharged with a joint care	Yes	Select one option.
	plan?	No	
			This question will not appear if your team
			function is other post-acute organisations and
			therefore does not need to be answered
1.15	Do stroke patients from this service have	Yes	Select one option.
	access to their written rehabilitation plan?	No	
			This question will not appear if your team
			function is other post-acute organisations and
			therefore does not need to be answered
1.16	Is there a time limit for how long stroke	Yes	Select one option
	patients have access to this service?	No	
			If yes selected, 1.16.1 must be answered
			If no selected, 1.16.1 cannot be answered.
1.16.1	If yes, how is this measured?	Duration	Select either by duration or appointments by
		1-3 months	which is most appropriate for this service.
		4-6 months	If by duration then this is measured in months.
		7-12 months	
		>12 months	If by appointments then the number of
		Appointments	appointments.
		5 sessions	
		6-10 sessions	
		11-15 sessions	
		16+ sessions	

Question	Data Item	Data Definition	Audit Help Notes
No 1.17	 Where is this stroke service provided? (tick all that apply) Acute hospital Community hospital Doctors surgery Health centre Leisure Centre/Gym Facility Patient/carer/family members home (only available for single disciplines and other post-acute teams) Care home (only available for single disciplines and other post-acute teams) 		If other is chosen please specify. This question will not appear if your team function is Longer Term Community Rehabilitation Team (CRT), Domiciliary only or ESD as it is assume your service predominately takes place at the patients' home. It therefore does not need to be answered.
1.18	 Other (please specify) Does this service have patient information displayed/available on the following? (a) Patient versions of national and/or local guidelines/standards (b) Social Services local Community Care arrangements (c) The Department for Work and Pensions (d) Information on stroke (e) Secondary prevention advice (f) Local and national patient organisations 	Yes No	Select one option for each for 1.18(a) – 1.18(f)
1.19	Does your service provide stroke patients with access to self-management tools and/or courses?	Yes No	Select one option
1.20	Is there any opportunity for nurses to attend internal or external training courses related to stroke management?	Yes No	Select one option If no selected, cannot answer 1.20.1 If yes selected, 1.20.1 must be answered

Question No	Data Item	Data Definition	Audit Help Notes
			This question will not appear if your team function is other post-acute organisations and therefore does not need to be answered
1.20.1	If yes, how many sessions have these nurses attended in the last 12 calendar months? (1 session = half day)		Please enter a number
1.21	Is there any opportunity for therapists to attend internal or external training courses related to stroke management?	Yes No	Select one option If no selected, cannot answer 1.21.1 If yes selected, 1.21.1 must be answered
1.21.1	If yes, how many sessions have these therapists attended in the last 12 calendar months date? (1 session = half day)	The last 12 months prior to and including the 1 April 2015 (2 April 2014 – 1 April 2015).	If yes, a minimum of 1 must be entered; 1 session = Half a day. <i>E.g. 2.5 days of training equates to 5 sessions</i> . Only whole numbers are permitted.
1.22	Is there any opportunity for rehabilitation/therapy assistants to attend internal or external training courses related to stroke management?	Yes No	Select one option If no selected, cannot answer 1.22.1 If yes selected, 1.22.1 must be answered
1.22.1	If yes, how many sessions have these therapists attended in the last 12 calendar months? (1 session = half day)		Please enter a number
1.23	Are individual stroke patients discussed in the context of a formal multidisciplinary team meeting?		If no selected, 1.23.1 and 1.23.2 not available.
1.23.1	If yes, how often are these held?	Less than once a week Once a week Twice a week More than twice a week	Select one option Question only available if 'Yes' for 1.23 or 1.23i

Question	Data Item	Data Definition	Audit Help Notes
No 1.23.2	If yes, which disciplines regularly attend these meetings?		Select all that apply Question only available if 'Yes' for 1.23 or 1.23i.
1.24	Are individual stroke patients discussed in the context of a formal single discipline team meeting? If yes, how often are these held?	Yes No Less than once a week	This question will not appear if your team function is Outpatient, Early Supported Discharge, Community Rehabilitation Team or Domiciliary team therefore does not need to be answered. Select one option
1.24.1	ii yes, now often are these neid:	Once a week Twice a week More than twice a week	Select one option
1.25	Who commissions this service?		Please select the applicable CCGs, LCG or Health Boards that commission your service from dropdown. More than one can be selected.

Question No	Data Item	Data Definition	Audit Help Notes
			Please contact the SSNAP post-acute team if your commissioner does not appear in the list.
1.26	In what capacity are you completing the information for this service? (choose one)	Lead 1 Lead 2 Other (please enter details below)	If other is selected, 1.26 will not be made available to you but must enter your details for 1.26.1 or details of who we can contact in regards to the data submitted.
1.27	Can we contact you regarding any data queries for this service?	Yes No	If 'no' is selected, please enter contact details of someone we can contact regarding the data submitted in 1.26.1
1.27.1	If no, who do we contact if we have any queries regarding the data for this service? (a) Name (b) Title (c) Contact email (d) Phone	Free text	All details must be entered if made available to you.
1.28	If we were to map the location of the services (where they are based) from this audit, please provide the post code that would be most appropriate for this service (its base, not the area which it covers).	Alphanumeric	A valid post code must be entered. Please leave a clear space of one character between the two parts of the postcode <i>e.g. XX00 0XX</i>

Service Function:

Vocational Therapy (please note all teams will need to complete this section regardless of service function)

Data item	Data Definition	Audit Help Notes
Is any part of this team commissioned to provide vocational rehabilitation?	Yes No	Select one If no, 1.1.1 cannot be answered but 1.1.2 must
		be answered. If yes, 1.1.1 must be answered but 1.1.2 cannot be answered.
If yes, who commissions this vocational service?		Please select the applicable CCGs, LCG or HB's that commission your service. More than one can be selected.
		Please contact the SSNAP post-acute team if your commissioner does not appear in the list.
If no, is there an alternative service you can refer patients to for vocational rehabilitation (e.g. other post-acute services or charities such as Attend)?		If yes, 1.1.2a must be answered
What is the name of this service?		If 1.1.2 is no, please provide a name for this service.
Where does this vocational rehabilitation take place? (tick all that apply) Acute hospital Community hospital Doctors surgery Health centre Clinic		Tick all that apply. If other is chosen please specify.
	Is any part of this team commissioned to provide vocational rehabilitation? If yes, who commissions this vocational service? If no, is there an alternative service you can refer patients to for vocational rehabilitation (e.g. other post-acute services or charities such as Attend)? What is the name of this service? Where does this vocational rehabilitation take place? (tick all that apply) Acute hospital Community hospital Doctors surgery Health centre	Is any part of this team commissioned to provide vocational rehabilitation? If yes, who commissions this vocational service? If no, is there an alternative service you can refer patients to for vocational rehabilitation (e.g. other post-acute services or charities such as Attend)? What is the name of this service? Where does this vocational rehabilitation take place? (tick all that apply) Acute hospital Community hospital Doctors surgery Health centre Clinic

Question	Data item	Data Definition	Audit Help Notes
No	 Patient/carer/family member's home Care home Patients work place Community Centre/voluntary group Other (please specify) 		
1.3	What disciplines are responsible for delivering vocational rehabilitation at this service? (tick all that apply) Clinical psychologist Occupational therapist Physiotherapy Social worker Specialist nurse Speech and Language therapy Rehabilitation/Therapy assistant Family/carer support worker Other		Tick all that apply. If other is chosen please specify.
1.4	What age ranges are offered vocational rehabilitation at this service? (tick all that apply) All 18-49 50-68 69+		Tick 'all' or the age ranges that apply.
1.5	 Who is offered vocational rehabilitation at this service? (select one only) All stroke patients Only stroke patients who are considered fit enough to return to work Only stroke patients who are considered 		Select only one option. If 'other' is selected please specify.

Question	Data item	Data Definition	Audit Help Notes
No			
	fit enough to return to work and who		
	were not previously unemployed		
	Other (please specify		
1.6.1	What intensity are the interventions normally		Select only one option.
	given?		
	Daily		
	Weekly		
	 Fortnightly 		
	Monthly		
1.6.2	How many intervention sessions are normally	On	Select only one option.
	given?		
	• <5 sessions		
	• 5-10 sessions		
	• 11-15 sessions		
	• 16+ sessions		
1.7	In this service, when would a patient be		Tick all that apply.
	eligible for vocational rehabilitation?		
	Upon discharge/referral from inpatient		
	care		
	Upon discharge/referral from		
	outpatient/domiciliary care		
	On return to work		
	When patient is discharged home		

August 1													
Auch and service for the part of the part	Service details (by regi	ion)				Domiciliary services			Single disciplin	ne services		Other post-	acute services
Name Control Control					Early Supported	Community			Occupational	Speech and Language		Family and	6 month assessment
March Marc		Service name	Inpatient	Outpatient	Discharge	Rehabilitation Team	only	Physiotherapy	Therapy	Therapy	Support	carer support	provider only
Margin September Septemb		Aintree Hospital Stroke/Neuro & ESD Rehabilitation Team	T T		Ves		1		1	ı		1	1
March Content of Charles and Charles and Charles Assessment Production No. N	PA0081		ì		103	Yes							
	PA0133	Chester Stroke Association - 6 month assessment provider/IAS/CSS										Yes	
March Content Find Note March	PA0836		Yes	Yes	Yes	Yes							
March				Voc		Voc							
Marie Community Fische Russe Services	PA0236			res		res							
March Marc	PA0284											Yes	
March Marc	PA0819												
March Marc												Yes	
Month Seffice Community Nation Robots From 1997 1997			1		Yes	Yes				1		Vec	-
March Control and Valle Road Support Control of York March Mar	PA0478		1			Yes						163	
Section of Commiss disease Associated Support Support Principle (1997) 1997	PA0585				Yes								
	PA0829												
			 	1	1		<u> </u>		 	1			
1.500.000000000000000000000000000000000					Ves							Yes	
Maring Company Mari	PA0647			<u> </u>		Yes							
Mining Conf. Physics Option Control (1996) Mining Conf. Control (1996) Mining Control (1996) M	PA0712												
Mineral Conf. of Conf.	PA0753				Yes								
Winal Information, Aprile and Support Service & Communication Support Service Yes			<u> </u>					Yes					
Wind Stroke (SD Feam Yes				Yes						Yes		Ves	
Warringers Stoke Association Yes Yes	PA0782			Yes	Yes							163	
Antibulation Anti		and Greater Manchester, Lancashire and South Cumbria											,
Ves	PA0754	Warrington Stoke Association										Yes	
March Cashelic Community Hospital Yes		T		1	•	ī		ī	•		ī	•	
A00323 Complex Stroke Outreach Team			V	1	Yes								
AD188			res	1		Vec							
Page	PA0188				Yes			Yes	Yes				
Peach Peac	PA0189			Yes									
ABG53						Yes							
Magnetis			1	Yes	Vec					1			-
ADS86 Integrated Care Team South Dates and South Derbyshire	PA0276		Yes		163								
A0384 Leicester City Stroke Rehabilitation Unit	PA0586					Yes							
A0386 Lelcester ESD Team	PA0359							Yes		Yes			
Mail			Yes	1	V							V	
Licicister Partnership Trust - Domiciliary Therapy Pes	PA0164		1	1	res								
Mag	PA0387		ì				Yes					res	
North East Lincs Communication Support Service	PA0393				Yes								
North East Lincs Communication Support Service	PA0604											Yes	
Morth East Lincs Information, Advice & Support Service Yes			<u> </u>	1					Yes			V	
MAGE90 North Uncolnshire Communication Support service	PA0472 PA0474		1	1						!		103	—
North Uncolnshire Information, Advice and Support Service Yes	PA0690			İ									
Northampton Community Stroke Service	PA0214	North Lincolnshire Information, Advice and Support Service											
A0486 Northamptonshire Community Stroke Beds Yes	PA0288											Yes	L.
Nottingham City 6 Month Assessment Provider			Voc	 	Yes	Yes				-			Yes
A0496 Nottingham City Community Stroke Team	PA0486 PA0495		162	1						!			Yes
MoBiliary Mottingham City Information Advice and Support Service	PA0496	Nottingham City Community Stroke Team	<u> </u>	İ		Yes							
AG636 Nottingham University Hospitals County Stroke Outreach Service Yes Yes AG639 Physiotherapy Out Patients South Dales and South Derbyshire Yes Yes Yes AG639 Royal Derby Hospital Clinical Neuropsychology Yes Yes AG639 South Nottinghamshire Community Stroke team Yes PA0497				Yes									
A0589 Physiotherapy Out Patients South Dales and South Derbyshire Yes A0539 Royal Derby Hospital Clinical Neuropsychology Yes Yes A0597 South Nottinghamshire Community Stroke team Yes Yes Yes A0536 South Nottinghamshire Information Advice and Support Service Yes	PA0603		<u> </u>	1						.		Yes	└
A0539 Royal Derby Hospital Clinical Neuropsychology Yes A0597 South Nottinghamshire Community Stroke team Yes A0356 South Nottinghamshire Information Advice and Support Service Yes			 	Vac	Yes		 		-	-		-	
AOS97 South Nottinghamshire Community Stroke team Yes Yes Yes Yes Yes Yes Yes Yes Yes Yes	PA0589 PA0539		 	res	 		 			-	Yes	 	
A0356 South Nottinghamshire Information Advice and Support Service Yes	PA0597	South Nottinghamshire Community Stroke team		İ	İ	Yes							
A0623 Southern Derbyshire Communication Support service Yes	PA0356												
	PA0623	Southern Derbyshire Communication Support service										Yes	1

Section Proceedings Proceedings Process												
Section Proceedings Proceedings Process												
March Communication March Communication March Communication March Communication March Marc	PA0160	Coventry Community Neuro-Rehab Service			Yes	Yes						ı
Age Command Command (Command Analysis Analysis Calum A Treating Fig. Fi	East of England											
Aging Community (Company) (Act Community Association forward Carter N Tracking 100 1	PA0022	Anglian Community Enterprise (ACE) Clacton Hospital	Yes									
Proceedings	PA0023	Anglian Community Enterprise (ACE) Community Rehabilitation Service Clacton & Tendring						Yes				1
Margin M	PA0024	Anglian Community Enterprise ESD			Yes							
Main	PA0025	Archer Unit - Bedfordshire	Yes									
	PA0417	Bedford Information Advice Support Service									Yes	
Committee Comm	PA0411	Cambridge City and South Cambs Community Neuro Rehab Team				Yes						i
College College International Price Support Service To College To	PA0319										Yes	i
Comment Comm	PA0137		Yes									
Marie Mari											Yes	
Section Sect	PA0174											
March Marc			Yes									
Methods											Yes	
						Yes						
Segula integrant curv Faren					Yes							
Miles						Yes						-
Peter Pete				Yes			Yes					-
Mode Covert Name and Washing Information Advice and Support			ļ		l.,							Yes
Mode Multiple And Community Seech and Sungage Through			 	 	Yes					-		
Author Marginated Care Faster			 	 	.					-	Yes	
Military Person									Yes			
No. Netforthinks & Ease Community Hospital September No.												-
Net Net						Yes						-
Netrodophile Strike Association			Yes									——
Metric Scalar (SEP SET Plane)						Yes						
Main Main			<u> </u>								Yes	
Application Section			<u> </u>		Yes							
					V	Yes						
					res						V	1
Addition			-	1		Voc		-			res	
Mid Sase St Formation Advice Support Service						res					Voc	
Mode Mode Secret (SD Team Norwich Community Month Assessment Provider Norwich Community Month Assessment												
Applied Norfok Community Moptial Assessment Provider					Voc						res	
Applied Norwich Community Hospital - Section Water Norwich Extra Property Norwich Extra					163							Voc
Norwick ESD Team			Vec									163
AD516 Potters Par Community Hospital Potters Par Community Hospital Hospital Potters Par Community Hospital Hospital Potters Par Community Hospital Hospital Potters Par Community Hospital Hospital Potters Par Community Hospital Hospital Potters Par Community Hospital Hospital Potters Par Community Hospital Hospital Potters Par Community Hospital Hospital Potters Par Community Hospital Hospital Potters Par Community Hospital Hospital Potters Par Community Hospital Hosp			103		Ves							
Potters Br Community Rehab Team	PA0516		Yes		res							
ABS21 Queen Victoria Memorial Hospital ABS25 Sehabilitation and Fnablement Fram (North - SEPT) Yes Yes	PA0517					Yes						
AB255 Rehabilitation and Enablement Team (North-SEPT)	PA0521		Yes									
Name	PA0525		103			Yes						
South East Essex Community Intermediate Care (CPR)	PA0526											ſ
South East Essex Community Service Integrated Stroke Team	PA0210						Yes					
South East Essex Community Service Integrated Stroke Team	PA0096	South East Essex Community Intermediate Care (Southend)					Yes					ſ
South West Essex Information Advice Support Service	PA0591				i	Yes						
AG616 South West Essex Stroke Hub Team, NELFT	PA0791										Yes	
Southend University Hospital NHS Foundation Trust	PA0616		Yes		Yes							Yes
St. Margaret's Hospital Esex	PA0419			Yes						Yes		
AD653 St Margaret's Hospital Esex Yes	PA0637	St Albans and Harpenden - Integrated Community Team				Yes						
AG668 Stevenage and North Herts Intermediate Care Units Yes	PA0653		Yes									
AD667 Stevenage, North Herrs & Royston Integrated Community Rehab Team Yes Yes	PA0657	St Peter's Community Hospital Rehab Unit	Yes									
AG674 Stroke Association Cambridgeshire Information Advice and Support service Yes	PA0668		Yes									
AG680 Suffolk Early Supported Discharge Service Yes Yes AG7367 Thurrock Information Advice Support Service Yes Yes Yes AG738 Upper Lea Valley integrated Care Team Yes	PA0667					Yes						
A0367 Thurrock Information Advice Support Service Yes	PA0674										Yes	
A0738 Upper Lea Valley Integrated Care Team	PA0680				Yes							
A0739 Uttlesford Integrated Care Team	PA0367										Yes	
Map Marker Mark	PA0738											
A0758 Welwyn Garden City & Hatfield Community Rehab Team Yes ————————————————————————————————————	PA0739					Yes						
A0760 West Essex ESD Team Yes A0073 West Essex Information Advice Support Service Yes A0318 West Herfordshire Neuro Locality Team Yes Yes	PA0756	Watford Integrated Community Nursing Therapy Team				Yes						
A0073 West Essex Information Advice Support Service Yes Yes Yes Yes	PA0758					Yes						
A0318 West Hertfordshire Neuro Locality Team Yes Yes	PA0760				Yes							
	PA0073										Yes	
A0338 West Norfolk Information Advice and Support Yes	PA0318			Yes		Yes						
	PA0338	West Norfolk Information Advice and Support									Yes	

East of England and Lo												
PA0072	Brent 6 Month Assessment Provider											Yes
PA0333	Holywell Rehabilitation Unit - St Albans City Hospital	Yes										
East of England and Ea	st Midlands											
PA0512	Peterborough City Care Centre				Yes							
Greater Manchester, L	ancashire and South Cumbria	•		•			•	•	•			
PA0005	Adult Community Therapy Team		1	ı	Yes				ı			
PA0815	Blackburn Information, Advice and Support / Communication Support Services										Yes	
PA0055	Blackburn with Darwen Community Stroke Team				Yes							
PA0057	Blackpool Early Supported Discharge Team			Yes								
PA0260	Blackpool, Fylde and Wyre Neuro Physiotherapy Services						Yes					
PA0060	Bolton Complex Team			Yes	Yes							
PA0818	Bolton Information, Advice and Support Service										Yes	
PA0097	Bury Stroke Rehab Team			Yes	Yes							
PA0119	Central Lancashire Community Neuro Rehab Team				Yes							
PA0821	Central Lancashire Life After Stroke Service										Yes	
PA0124	Central Manchester Stroke Team			Yes	Yes							
PA0139	Chorley and South Ribble Hospital	Yes										
PA0218	East Lancashire Community Stroke Rehab Team			Yes	Yes							
PA0219	East Lancs/Stroke Association: Information advice & support service, communication support service										Yes	
PA0255	Flyde and Wyre Speech and Language Therapy (Blackpool)								Yes			
PA0816	Fylde and Wyre Life After Stroke Service										Yes	
PA0261	Fylde and Wyre Occupational and Physiotherapy (Blackpool)						Yes	Yes				
PA0326	Heywood, Middleton and Rochdale Community Rehabilitation Team				Yes							
PA0327	Heywood, Middleton and Rochdale ESD Team			Yes								
PA0824	Heywood, Middleton and Rochdale Information, Advice and Support / Communication Support Services										Yes	
PA0409	Manchester Stroke Association										Yes	
PA0820	North Lancashire Life After Stroke Service										Yes	
PA0736	North Lancs ESD and Community stroke team			Yes	Yes							
PA0501	Oldham Community - ESD Team			Yes								
PA0823	Oldham Information, Advice and Support / Communication Support / Long-term support Services										Yes	
PA0549	Salford Community Neurological Rehab Team				Yes							
PA0550	Salford ESD Team			Yes								ĺ
PA0551	Salford Royal Hospital NHS Foundation Trust Stroke Unit (Rehabilitation)	Yes	Yes									ĺ
PA0552	Salford Stroke Association IASS - 6 Month Assessment Provider										Yes	ı
PA0827	South Cumbria Life after Stroke service and Communication Support Service										Yes	ı
PA0847	Speakeasy										Yes	1
PA0666	Stepping Hill STARS team				Yes							
PA0672	Stroke Association - Blackpool										Yes	
PA0701	Tameside and Glossop Community Stroke Team	1	ļ	ļ	Yes				ļ			
PA0702	Tameside and Glossop ESD Team	1	ļ	Yes					ļ			
PA0825	Tameside and Glossop Information, Advice and Support / Communication Support Services	1	ļ	ļ					ļ		Yes	
PA0828	Trafford Life After Stroke Service		ļ								Yes	
PA0730	University Hospital of South Manchester Stroke Rehabilitation Unit	Yes	ļ									
PA0763	West Lancashire Community Neuro Rehab Team	1	ļ	ļ	Yes				ļ			
PA0830	West Lancashire Life After Stroke Service	1	ļ	ļ					ļ		Yes	
PA0826	Wigan Information, Advice and Support / Communication Support Services	L	ļ	l							Yes	1
PA0795	Wrightington Wigan and Leigh ESD Team and Alexandra Court	Yes	l	Yes	l	l			l	l	ĺ	
	ancashire and South Cumbria and North of England											
PA0737	University Hospitals of South Manchester ESD Team		l	Yes					l			
PA0502	Oldham Community - Rehab Team		l	l	Yes				l			
PA0508	Pendle Community Hospital - Marsden Stroke Unit	Yes	l	l					l			
PA0509	Pennine Acute NHS Trust Community Stroke Rehab Team	1	ļ	Yes	Yes							
PA0629	Rakehead Rehabilitation Centre, Burnley General Hospital	1	l		Yes				l .			1

London	In							r				
PA0010 PA0011	Albany Rehab Unit - National Hospital for Neurology and Neurosurgery Alderbourne Rehabilitation Unit - Hillingdon	Yes Yes	1									
PA0011 PA0030	Athlone House Rehab Unit	Yes										
PA0030	Barnet FSD Team	163		Yes								
PA0033	Barnet Stroke Association - 6 Month Assessment Provider										Yes	
PA0047	Bexley Integrated Specialist Neurorehabilitation service (Sidcup)		Yes	Yes	Yes							
PA0522	BHRUT Stroke Services	Yes	Yes	Yes						Yes		
PA0181	Brent STARRS				Yes				Yes			
PA0086 PA0106	Bromley SCREHN Community Rehab Team SD/THMT Camden ESD Team and Community Neurology service		-	Yes	Yes Yes							
PA0100 PA0130	Chase Farm Hospital Inpatient Rehab Team	Yes	1	res	res		Yes	Yes	Yes			
PA0142	City and Hackney TLC stroke project	163					163	163	163		Yes	
PA0146	Clayponds Inpatient Neuro Therapy Team	Yes										
PA0222	Community Neuro Service			Yes	Yes							
PA0833	Connect – the communication disability London										Yes	
PA0166	Croydon Community Neuro Rehab Team				Yes			Yes				
PA0167 PA0168	Croydon Domiciliary Physiotherapy Service Croydon Domiciliary Speech and Language Therapy Service		1				Yes		Yes			
PA0169	Croydon ESD Team		1	Yes					res			
PA0170	Croydon Neuro Outpatient Physiotherapy Service			res			Yes					
PA0171	Croydon Neuro Psychology Service						103			Yes		
PA0172	Croydon Outpatient Speech and Language Therapy Service								Yes			
PA0173	Croydon Stroke Rehabilitation Team				Yes							
PA0208	Ealing Community Stroke Team			ļ	Yes							
PA0238 PA0239	Edgware Community Hospital	Yes	1	 	V	-					-	
PA0239 PA0240	Enfield Community Stroke Rehab Team Enfield ESD Team		1	Yes	Yes	 	-	-		-	 	
PA0240 PA0277	Grays Court Community Hospital	Yes	1	162	-		-	 		-	 	
PA0280	Greenwich ESD Team	103		Yes								
PA0281	Greenwich Neuro Rehabilitation Team				Yes							
PA0282	Greenwich Stroke Association - 6 Month Assessment Provider											Yes
PA0290	Hammersmith and Fulham Stroke Association										Yes	
PA0296	Haringey Age UK Stroke Club										Yes	
PA0297 PA0300	Harringey Integrated Community Therapy Team (ICTT, Whittington) Harrow 6 Month Assessment Provider		-	Yes	Yes						Yes	Yes
PA0373	Harrow STARRS		1		Yes		Yes		Ves			res
PA0301	Harrow Stroke Association				163		163		163		Yes	
PA0330	Hillingdon Community Rehab Team				Yes							
PA0334	Homerton Adult Community Rehab Team				Yes							
PA0336	Homerton Therapy at Home ESD Team			Yes								
PA0337	Homerton Transitional Rehabilitation Team	Yes										
PA0341 PA0342	Hounslow Community Stroke Rehab Team Hounslow Stroke Association - 6 Month Assessment Provider		-		Yes							Yes
PA0351	Islington early supported discharge service		1	Ves	Yes							res
PA0352	Islington Stroke Association 6 Month Assessment Provider			res	163							Yes
PA0355	Kensington & Chelsea and Hammersmith and Fulham Neuro/Stroke ESD Team			Yes	Yes							
PA0358	King George Hospital Inpatient Rehab Team	Yes										
PA0368	Lambeth 6 Month Assessment Provider											Yes
PA0369	Lambeth Community Stroke Rehab Team				Yes							
PA0370 PA0371	Lambeth ESD Team Lambeth Stroke Care Advice and Support Service			Yes							Yes	
PA0389	Lewisham Community Stroke Rehab and ESD Team			Yes	Yes						res	Yes
PA0440	Neuro Rehab Unit - National Hospital for Neurology and Neurosurgery	Yes		res	163							163
PA0475	North East London Community Stroke Team				Yes							
PA0503	Outer North East London 6 Month Assessment Provider											Yes
PA0520	Queen Mary Roehampton Neurorehabilitation Unit	Yes		ļ								
PA0058	Redbridge Information Advice and Support Service		1		V						Yes	
PA0523 PA0601	Redbridge Intermediate Care & Community Stroke Service Redbridge Stroke Association - 6 Month Assessment Provider		1	 	Yes	 	-	-		-	 	Yes
PA0528	Richmond Community Neuro-Rehab Team		 	 	Yes	 					 	163
PA0529	Richmond ESD Team		1	Yes								
PA0531	Robertson Unit - Willesden Centre for Health and Care	Yes	İ	T	İ		İ			İ		
PA0540	Royal Free Community Neuro Rehab Team											
PA0541	Royal Free Neuro Rehabilitation Centre	Yes										
PA0633	Southwark 6 Month Assessment Provider			ļ								Yes
PA0634 PA0635	Southwark Community Stroke Rehab Team Southwark ESD Team		1	V	Yes	-					-	
PA0635 PA0656	Southwark ESD Team St Pancras Hospital	Yes	1	Yes	-	 	-	-		-	 	
PA0441	Stroke Association Back to Work Project	162	1	 	-		-	 		-	Yes	
PA0410	Stroke Association Back to Work Project Stroke Association Barnet Communication Support Service		l	l	 		 	1		 	Yes	
PA0627	Stroke Association Barnet Stroke Support Service		1								Yes	
PA0413	Stroke Association Camden and Islington Communication Support Service										Yes	
PA0209	Stroke Association Communication Support Service in Croydon										Yes	
PA0259	Stroke Association Communication Support Service in Greenwich		ļ	ļ							Yes	
PA0772	Stroke Association Communication Support Service in Lewisham		ļ			<u> </u>					Yes	
PA0842 PA0845	Stroke Association Communication Support Service in Sutton and Merton Stroke Association Communication Support Service in Waltham Forest		1	 	-	 	-	-		-	Yes	
							ļ			ļ		
PA0213	Stroke Association Family and Carer Support Service in Croydon										Yes	

	Stroke Association Family and Carer Support Service in Greenwich	i i	1	i	î .	1	Ì	1	1	1	Yes	1
PA0206 PA0122	Stroke Association Family and Carer Support Service in Greenwich	-		1							Yes	
PA0122 PA0457	Stroke Association Family and Carer Support Service in Lewisnam Stroke Association Family and Carer Support Service in Newham	-		1							Yes	
PA0457 PA0078	Stroke Association Family and Carer Support Service in Newham Stroke Association Hillingdon Communication Support Service		-								Yes	
		_		1		<u> </u>						
PA0079	Stroke Association Hillingdon Information Advice and Support service	_		1		<u> </u>					Yes	
PA0156	Stroke Association Hounslow Information Advice and Support service	_		1		<u> </u>					Yes	
PA0126	Stroke Association Information, Advice and Support Service in Bromley										Yes	
PA0143	Stroke Association Information, Advice and Support Service in Sutton										Yes	
PA0843 PA0846	Stroke Association Information, Advice and Support Service in Tower Hamlets										Yes	
	Stroke Association Information, Advice and Support Service in Wandsworth										Yes	
PA0095	Stroke Association Islington Stroke Navigator Service										Yes	
PA0316	Stroke Association Stroke Navigator in Haringey										Yes	
PA0844	Stroke Association Stroke Navigator in Waltham Forest										Yes	
PA0688	Sutton and Merton Community Neuro Rehab Team				Yes				Yes			
PA0689	Sutton and Merton ESD Team			Yes								
PA0719	Tower Hamlets 6 Month Assessment Provider											Yes
PA0721	Tower Hamlets Community Stroke Team				Yes							
PA0722	Tower Hamlets ESD Team			Yes								
PA0749	Wandsworth Community Neuro ESD Team			Yes								
PA0750	Wandsworth Community Neuro Rehabilitation Team				Yes							
PA0751	Wandsworth Stroke Association - 6 Month Assessment Provider										Yes	
PA0771	Westminster Community Neuro/Stroke ESD Team			Yes	Yes							
PA0773	Whipps Cross Community Rehab Team				Yes							
PA0774	Whipps Cross ESD Team			Yes								
PA0785	Wolfson Neurorehabilitation Unit	Yes										
PA0798	Your Healthcare Community Rehab Team	Yes		Yes	Yes							
North of England												
PA0054	Bishop Auckland Hospital	Yes	1					I				T
PA0054 PA0115	Bishop Auckland Hospital Carlisle & Brampton ESD Team	Yes		Yes								
		Yes		Yes Yes	Yes		Yes		Yes			
PA0115	Carlisle & Brampton ESD Team	Yes			Yes Yes		Yes		Yes			
PA0115 PA0681	Carlisle & Brampton ESD Team City Hospital Sunderland Community Stroke and Therapies services	Yes					Yes		Yes			
PA0115 PA0681 PA0207	Carlisle & Brampton ESD Team City Hospital Sunderland Community Stroke and Therapies services Durham Dales, Easington and Sedgefield Stroke community rehab team (Easington Locality only) Gateshead Nurse-lead Stroke Outpatient Service	Yes		Yes			Yes		Yes			
PA0115 PA0681 PA0207 PA0265	Carlisle & Brampton ESD Team City Hospital Sunderland Community Stroke and Therapies services Durham Dales, Easington and Sedgefield Stroke community rehab team (Easington Locality only)	Yes		Yes			Yes					
PA0115 PA0681 PA0207 PA0265 PA0287	Carisle & Brampton E5D Team City Hospital Sunderland Community Stroke and Therapies services Durham Dales, Easington and Sedgefield Stroke community rehab team (Easington Locality only) Gateshead Nurse-lead Stroke Outpatient Service Hambleton and Richmondshire and Whitby Speech and Language Therapy Service	Yes		Yes	Yes		Yes					
PA0115 PA0681 PA0207 PA0265 PA0287 PA0498	Carisle & Brampton E5D Team City Hospital Sunderland Community Stroke and Therapies services Durham Dales, Easington and Sedgefield Stroke community rehab team (Easington Locality only) Gateshead Nurse-lead Stroke Outpatient Service Hambleton and Richmondshire and Whitby Speech and Language Therapy Service Hartlepool community stroke team Newcastle ESD Team and Community Services	Yes		Yes Yes	Yes		Yes					
PA0115 PA0681 PA0207 PA0265 PA0287 PA0498 PA0454 PA0194	Carlisle & Brampton ESD Team City Hospital Sunderland Community Stroke and Therapies services Durham Dales, Easington and Sedgefield Stroke community rehab team (Easington Locality only) Gateshead Nurse-lead Stroke Outpatient Service Hambleton and Richmondshire and Whitby Speech and Language Therapy Service Hartlepool community stroke team Newcastle ESD Team and Community Services North Durham Community Rehabilitation Team	Yes		Yes Yes Yes	Yes Yes Yes		Yes					
PA0115 PA0681 PA0207 PA0265 PA0287 PA0498 PA0454 PA0194 PA0481	Carisle & Brampton ESD Team City Hospital Sunderland Community Stroke and Therapies services Durham Dales, Easington and Sedgefield Stroke community rehab team (Easington Locality only) Gateshead Nurse-lead Stroke Outpatient Service Hambleton and Richmondshire and Whitby Speech and Language Therapy Service Hartlepool community stroke team Newcastle ESD Team and Community Services North Durham Community Rehabilitation Team Northumbria ESD Team			Yes Yes Yes	Yes Yes Yes		Yes					
PA0115 PA0681 PA0207 PA0265 PA0287 PA0498 PA0454 PA0194 PA0481 PA0510	Carisle & Brampton ESD Team City Hospital Sunderland Community Stroke and Therapies services Durham Dales, Easington and Sedgefield Stroke community rehab team (Easington Locality only) Gateshead Nurse-lead Stroke Outpatient Service Hambleton and Richmondshire and Whitby Speech and Language Therapy Service Hartlepool community stroke team Newcastle ESD Team and Community Services North Durham Community Rehabilitation Team Northwinbria ESD Team Penrith Community Association Services	Yes	Урс,	Yes Yes Yes	Yes Yes Yes Yes		Yes					
PA0115 PA0681 PA0207 PA0207 PA0265 PA0287 PA0498 PA0494 PA0194 PA0481 PA0510 PA0511	Carlisle & Brampton ESD Team City Hospital Sunderland Community Stroke and Therapies services Durham Dales, Easington and Sedgefield Stroke community rehab team (Easington Locality only) Gateshead Nurse-lead Stroke Outpatient Service Hambleton and Richmondshire and Whitbty Speech and Language Therapy Service Hartlepool community stroke team Newcastle ESD Team and Community Services North Durham Community Rehabilitation Team Northumbria ESD Team Penrith Community Hospital RIACT (County Durham and Darlington NHS Foundation Trust)	Yes Yes	Yes	Yes Yes Yes	Yes Yes Yes		Yes					
PA0115 PA0681 PA0267 PA0265 PA0287 PA0498 PA0454 PA0194 PA0194 PA0510 PA0711 PA0711	Carisle & Brampton ESD Team City Hospital Sunderland Community Stroke and Therapies services Durham Dales, Easington and Sedgefield Stroke community rehab team (Easington Locality only) Gateshead Nurse-lead Stroke Outpatient Service Hambleton and Richmondshire and Whitby Speech and Language Therapy Service Hartlepool community stroke team Newcastle ESD Team and Community Services North Durham Community Rehabilitation Team Northumbria ESD Team Penith Community Hospital RIACT (Courty Durham and Darlington NHS Foundation Trust) Rutson Rehabilitation Unit	Yes	Yes	Yes Yes Yes	Yes Yes Yes Yes		Yes			Урс		Yes
PA0115 PA0681 PA0265 PA0287 PA0454 PA0454 PA0194 PA0510 PA0510 PA0711 PA0837 PA0232	Carlisle & Brampton ESD Team City Hospital Sunderland Community Stroke and Therapies services Durham Dales, Easington and Sedgefield Stroke community rehab team (Easington Locality only) Gateshead Nurse-lead Stroke Outpatient Service Hambleton and Richmondshire and Whitby Speech and Language Therapy Service Hartlepool community stroke team Newcastle ESD Team and Community Services North Durham Community Herabilitation Team Northumbria ESD Team Penrith Community Hospital RIACT (County Durham and Darlington NHS Foundation Trust) Ruston Rehabilitation Unit South Tees Community Ktoke Service	Yes Yes Yes	Yes	Yes Yes Yes Yes Yes	Yes Yes Yes Yes Yes Yes		Yes		Yes	Yes	Урс	Yes
PA0115 PA0681 PA0207 PA0205 PA0287 PA0488 PA0498 PA0494 PA0194 PA0510 PA0711 PA0837 PA0605	Carisle & Brampton ESD Team City Hospital Sunderland Community Stroke and Therapies services Durham Dales, Easington and Sedgefield Stroke community rehab team (Easington Locality only) Gateshead Nurse-lead Stroke Outpatient Service Hamileton and Richmondshire and Whitby Speech and Language Therapy Service Hartlepool community stroke team Newcastle ESD Team and Community Services North Durham Community Rehabilitation Team Northumbria ESD Team and Community Newcastle Stroke ASD Team And Community Rehabilitation Team Penrith Community Hospital RIACT (County Durham and Darlington NHS Foundation Trust) Rutson Rehabilitation Unit South Tees Community Stroke Service South Tees Stroke Association IASS	Yes Yes Yes	Yes	Yes Yes Yes Yes Yes Yes Yes Yes	Yes Yes Yes Yes Yes Yes		Yes		Yes	Yes	Yes	Yes
PA0115 PA0681 PA0207 PA0207 PA0265 PA0287 PA0458 PA0454 PA0194 PA0481 PA0510 PA0711 PA0837 PA0232 PA0605 PA0606	Carisle & Brampton ESD Team City Hospital Sunderland Community Stroke and Therapies services Durham Dales, Easington and Sedgefield Stroke community rehab team (Easington Locality only) Gateshead Nurse-lead Stroke Outpatient Service Hambleton and Richmondshire and Whitby Speech and Language Therapy Service Hartlepool community stroke team Newcastle ESD Team and Community Services North Durham Community Rehabilitation Team Northumbria ESD Team Penrith Community Rehabilitation Team Richmunity Hospital RIACT (County Durham and Darlington NHS Foundation Trust) Rutson Rehabilitation Unit South Trees Stroke Association IASS South Tyreside Community Stroke Service South Trees Stroke Association IASS South Tyreside Community Stroke Service	Yes Yes Yes	Yes	Yes Yes Yes Yes Yes	Yes Yes Yes Yes Yes Yes		Yes		Yes	Yes	Yes	Yes
PA0115 PA0207 PA0268 PA0207 PA0265 PA0287 PA0484 PA0194 PA0484 PA0194 PA0510 PA0711 PA0837 PA0937 PA0605 PA0606	Carisle & Brampton ESD Team City Hospital Sunderland Community Stroke and Therapies services Durham Dales, Easington and Sedgefield Stroke community rehab team (Easington Locality only) Gateshead Nurse-lead Stroke Outpatient Service Hambleton and Richmondshire and Whitby Speech and Language Therapy Service Hartlepool community stroke team Newcastle ESD Team and Community Services North Durham Community Rehabilitation Team Northumbria ESD Team Penrith Community Hospital BIACT (County Durham and Darlington NHS Foundation Trust) Rutson Rehabilitation Unit South Tees Community Stroke Service South Tees Stroke Association IASS South Tres Stroke Association IASS South Tyneside Community Stroke Team Stockton community stroke team	Yes Yes Yes	Yes	Yes Yes Yes Yes Yes Yes Yes Yes	Yes Yes Yes Yes Yes Yes Yes		Yes		Yes	Yes		Yes
PA0115 PA0681 PA0207 PA0207 PA0205 PA0205 PA02087 PA0288 PA0498 PA0454 PA0194 PA0194 PA0191 PA0510 PA0711 PA0337 PA0337 PA0608 PA0608 PA0608 PA0608 PA0302	Carisle & Brampton ESD Team City Hospital Sunderland Community Stroke and Therapies services Durham Dales, Easington and Sedgefield Stroke community rehab team (Easington Locality only) Gateshead Nurse-lead Stroke Outpatient Service Hambleton and Richmondshire and Whitby Speech and Language Therapy Service Hartlepool community stroke team Newcastle ESD Team and Community Services North Durham Community Rehabilitation Team Northumbria ESD Team Penrith Community Hospital RIACT (County Durham and Darlington NHS Foundation Trust) Rutson Rehabilitation Unit South Tees Community Stroke Service South Tyneside Community Stroke Team Stockton community Stroke Team Stroke Association IASS South Tyneside Community Stroke Team Stroke Association Durham IAS(CSS	Yes Yes Yes	Yes	Yes Yes Yes Yes Yes Yes Yes Yes	Yes Yes Yes Yes Yes Yes Yes		Yes		Yes	Yes	Yes	Yes
PA0115 PA0581 PA0207 PA02165 PA0217 PA0217 PA0217 PA0217 PA02187 PA0188 PA0181 PA0191 PA0191 PA0191 PA0317 PA0317 PA0302 PA0605 PA0605 PA0605 PA0302 PA04033 PA0302 PA04033 PA0302 PA04033	Carisle & Brampton ESD Team City Hospital Sunderland Community Stroke and Therapies services Durham Dales, Easington and Sedgefield Stroke community rehab team (Easington Locality only) Gateshead Nurse-lead Stroke Outpatient Service Hambleton and Richmondshire and Whitby Speech and Language Therapy Service Hartlepool community stroke team Newcastle ESD Team and Community Services North Durham Community Rehabilitation Team Northumbria ESD Team and Community Services RIACT (County Durham and Darlington NHS Foundation Trust) Rutson Rehabilitation Unit South Tees Community Stroke Service South Tees Stroke Association IASS South Tyneside Community Stroke Team Stroke Association Durham IAS/CSS Stroke Association Durham IAS/CSS	Yes Yes Yes	Yes	Yes Yes Yes Yes Yes Yes Yes Yes	Yes Yes Yes Yes Yes Yes Yes		Yes		Yes	Yes	Yes Yes	Yes
PA0115 PA0681 PA0681 PA0687 PA027 PA0287 PA0287 PA0287 PA0454 PA0198 PA0454 PA0194 PA0481 PA0510 PA0711 PA0510 PA0711 PA0837 PA0232 PA0605 PA0608 PA0302 PA0433 PA0595 PA0605	Carisle & Brampton ESD Team City Hospital Sunderland Community Stroke and Therapies services Durham Dales, Easington and Sedgefield Stroke community rehab team (Easington Locality only) Gateshead Nurse-lead Stroke Outpatient Service Hambleton and Richmondshire and Whitby Speech and Language Therapy Service Hartlepool community stroke team Newcastle ESD Team and Community Services North Durham Community Rehabilitation Team Northumbria ESD Team Penrith Community Hospital RIACT (County Durham and Darlington NHS Foundation Trust) Rutson Rehabilitation Unit South Tees Stroke Association IASS South Trees Stroke Association IASS South Tyneside Community Stroke Team Stroke Association Durham IAS/CSS Stroke Association Durham IAS/CSS Stroke Association Durham IAS/CSS Stroke Association North Tees IAS/CSS/CVMS	Yes Yes Yes	Yes	Yes Yes Yes Yes Yes Yes Yes Yes	Yes Yes Yes Yes Yes Yes Yes		Yes		Yes	Yes	Yes Yes Yes	Yes
PA0115 PA0207 PA0281 PA0207 PA0285 PA0227 PA0285 PA0287 PA0498 PA0454 PA0191 PA0317 PA0317 PA0317 PA0317 PA0317 PA0302 PA0303 PA0317 PA0302 PA0317 PA0302 PA04033 PA04035 PA04035 PA04035 PA0405 PA04031	Carille & Brampton ESD Team City Hospital Sunderland Community Stroke and Therapies services Durham Dales, Easington and Sedgefield Stroke community rehab team (Easington Locality only) Gateshead Nurse-lead Stroke Outpatient Service Hamileton and Richmondshire and Whitby Speech and Language Therapy Service Hartlepool community stroke team Newcastle ESD Team and Community Services North Durham Community Rehabilitation Team Northumbria ESD Team and Community Services RIACT (Courty Durham and Darlington NHS Foundation Trust) Rutson Rehabilitation Unit South Tees Community Stroke Service South Tees Stroke Association IASS South Tyneside Community Stroke Service South Tyneside Community Stroke Team Stroke Association Munital Stroke Service Stroke Association Mortham IAS/CSS/CMS Stroke Association Ontor The Team Stroke Association North Tees IAS/CSS/CMS Stroke Association South Throside IAS/CSS/CSS Stroke Association North Tees IAS/CSS/CMS	Yes Yes Yes	Yes	Yes Yes Yes Yes Yes Yes Yes Yes	Yes Yes Yes Yes Yes Yes Yes		Yes		Yes	Yes	Yes Yes Yes Yes	Yes
PA0115 PA0681 PA0681 PA0207 PA0686 PA0207 PA0205 PA0208 PA0208 PA0408 PA0408 PA0408 PA0408 PA0408 PA0408 PA0408 PA0408 PA0510 PA0711 PA0817 PA0837 PA0608 PA0608 PA0608 PA0608 PA0608 PA0609 PA0609 PA0711 PA0731 PA0731 PA0731	Carisle & Brampton ESD Team City Hospital Sunderland Community Stroke and Therapies services Durham Dales, Easington and Sedgefield Stroke community rehab team (Easington Locality only) Gateshead Nurse-lead Stroke Outpatient Service Hambleton and Richmondshire and Whitby Speech and Language Therapy Service Harblepool community stroke team Newcastle ESD Team and Community Services North Durham Community Rehabilitation Team Northumbha ESD Team Penrith Community Hospital RIACT (County Durham and Darlington NHS Foundation Trust) Rutson Rehabilitation Unit South Tees Stroke Association MSS South Trees Stroke Association MSS South Tyneside Community Stroke Team Stroke Association Durham MS/CSS Stroke Association Durham MS/CSS Stroke Association North Tees IAS/CSS/CIS Stroke Association North Tees IAS/CSS/CIS Stroke Association North Tees IAS/CSS/CIS Stroke Association South Tyneside (IAS/CSS/CIS	Yes Yes Yes	Yes	Yes Yes Yes Yes Yes Yes Yes Yes	Yes Yes Yes Yes Yes Yes Yes		Yes		Yes	Yes	Yes Yes Yes	Yes
PA0115 PA0681 PA0207 PA0681 PA0207 PA02065 PA02065 PA02087 PA02087 PA04049 PA04041 PA0510 PA0711 PA0681 PA0690 PA0711 PA0690 PA07011 PA0690	Carille & Brampton ESD Team City Hospital Sunderland Community Stroke and Therapies services Durham Dales, Easington and Sedgefield Stroke community rehab team (Easington Locality only) Gateshead Nurse-lead Stroke Outpatient Service Hamileton and Richmondshire and Whitby Speech and Language Therapy Service Hartlepool community stroke team Newcastle ESD Team and Community Services North Durham Community Rehabilitation Team Northumbria ESD Team and Community Services RIACT (Courty Durham and Darlington NHS Foundation Trust) Rutson Rehabilitation Unit South Tees Community Stroke Service South Tees Stroke Association IASS South Tyneside Community Stroke Service South Tyneside Community Stroke Team Stroke Association Munital Stroke Service Stroke Association Mortham IAS/CSS/CMS Stroke Association Ontor The Team Stroke Association North Tees IAS/CSS/CMS Stroke Association South Throside IAS/CSS/CSS Stroke Association North Tees IAS/CSS/CMS	Yes Yes Yes	Yes	Yes Yes Yes Yes Yes Yes Yes Yes	Yes Yes Yes Yes Yes Yes Yes		Yes		Yes	Yes	Yes Yes Yes Yes	Yes

South East												
PA0027	Ashford and Shepway 6 Month Assessment Provider											Yes
PA0028	Ashford Community Stroke Rehab Team				Yes							
PA0029	Ashford ESD Team	Yes		Yes								
PA0046	Bexhill Hospital - Irvine Unit	Yes										
PA0082	Brighton and Hove Community Neuro Rehab Team			Yes	Yes							
PA0108	Canterbury Community Stroke Rehab Team			Yes	Yes							
PA0128	Central Surrey Health Community Rehab Team			Yes	Yes							
PA0129	Central Surrey Health ESD Team			Yes								
PA0149	Coastal West Sussex - Chichester and Midhurst Family and Carer Support Service										Yes	
PA0162	Crawley Family and Carer Support Service										Yes	
PA0163	Crawley Hospital Stroke Rehab Ward	Yes								Yes		
PA0185	Dartford, Gravesham & Swanley Community Rehab Team		Yes	Yes	Yes							
PA0186	Deal and Dover Community Intermediate Care Team	Yes	Yes	Yes	Yes	Yes	Yes	Yes	Yes	Yes	Yes	
PA0835	East Kent Stroke Association										Yes	
PA0254	East Surrey First Community Health and Care Community Neuro-rehab Team				Yes					Yes	Yes	
PA0233	East Sussex Stroke Association - 6 Month Assessment Provider										Yes	
PA0235	Eastbourne Community Stroke Rehab Team				Yes							
PA0258	Frimley Park ESD Team			Yes								
PA0305	Hastings and Rother Community Stroke Rehab Team				Yes							
PA0313	Herne Bay Community Stroke Rehab Team			Yes	Yes							
PA0329	High Weald Lewes Havens Joint Community Rehabilitation Team				Yes							
PA0542	Horsham & Mid Sussex Family and Carer Support Service										Yes	
PA0328	Lewes and Havens Community Stroke Rehabilitation Team				Yes							
PA0407	Maidstone Communication Support Service										Yes	
PA0412	Medway Community Healthcare ESD Team			Yes								
PA0676	Medway Family and Carer Support Service										Yes	
PA0414	Medway Stroke Community Assessment & Rehab Team				Yes							
PA0558	Sapphire Unit - Gravesham Community Hospital	Yes										
PA0566	Sheppey Community Hospital	Yes										
PA0568	Sheoway Community Stroke Rehab Team				Yes							
PA0569	Shepway ESD Team	Yes		Yes								
PA0638	St Bartholomews Hospital	Yes										
PA0682	Surrey (combined) ESD team			Yes								
PA0683	Surrey (Virgin Care) Community rehabilitation team				Yes							
PA0684	Surrey Stroke Support Worker										Yes	
PA0685	Sussex Community Neuro-rehab Team (North)			Yes	Yes	Yes						
PA0686	Sussex Rehabilitation Centre	Yes										
PA0708	Thanet Community Intermediate Care Team	Yes	Yes	Yes	Yes	Yes	Yes	Yes	Yes	Yes	Yes	
PA0766	West Sussex Coastal (South) Community Neuro Rehab Team				Yes					**		
PA0767	West Sussex Coastal (West) Neuro Rehab Team				Yes							

South West Strates	cic Clinical Networks & Senate										
PA0035	Bath and North East Somerset Community Neuro and Stroke Services			Yes							
PA0631	Bath Information Advice & Support and Communication Support									Yes	
PA0048	Bideford Community Hospital	Yes	Yes								
PA0083	Bristol Area Stroke Foundation									Yes	
PA0138	Chippenham Community Hospital - Mulberry Stroke Unit	Yes									
PA0147	Clevedon Community Hospital	Yes									
PA832	Connect – the communication disability Cornwall									Yes	
PA0377	Connect - the communication disability Gloucester									Yes	
PA0154	Cornwall and Isles of Scilly ESD Team			Yes							
PA0216	East Devon Community Stroke Rehab Unit	Yes									
PA0237	Eastern Devon Stroke Support ESD Team			Yes							
PA0256	Forest Ward - Swindon Intermediate Care Centre	Yes									
PA0268	Gloucestershire 6 Month Assessment Provider		Yes								Yes
PA0270	Gloucestershire Community Physiotherapy Service						Yes				
PA0271	Gloucestershire Community Speech and Language Service							Yes			
PA0274	Gloucestershire ESD Team			Yes							
PA0430	Mount Gould Hospital Stroke Rehabilitation Unit	Yes				Yes					
PA0445	NEW Devon Eastern Locality: Peer Support									Yes	
PA0446	NEW Devon Northern Locality: Peer Support									Yes	
PA0448	NEW Devon Western Locality: Peer Support									Yes	
PA0449	NEW Devon Western Locality: Stroke Follow Up and Review Service										Yes
PA0466	North Bristol NHS Trust		Yes	Yes				Yes	Yes		
PA0416	North Devon Community Rehab team				Yes						
PA0479	North Somerset DARRT - 6 Month Assessment Provider										Yes
PA0424	North Somerset Information Advice & Support and Communication Support									Yes	
PA0488	Northern Devon Healthcare ESD Team			Yes							
PA0513	Plymouth Community Healthcare ESD Team			Yes							
PA0567	Shepton Mallet Community Hospital	Yes									
PA0595	Sirona Care and Health, South Gloucestershire, Community Rehabilitation Team				Yes						
PA0402	Somerset (Mendip) Communication Support									Yes	
PA0581	Somerset 6 Month Assessment Provider										Yes
PA0582	Somerset Partnership Community Rehab Team				Yes						
PA0583	Somerset Partnership ESD Team			Yes							
PA0596	South Molton Hospital	Yes									
PA0600	South Petherton Community Hospital	Yes									
PA0654	St Martin's Hospital - Sulis Unit	Yes									
PA0699	Swindon Community Stroke Team				Yes						
PA0705	Teignbridge, Totnes & Dartmouth Community Stroke Team			Yes	Yes						
PA0717	Torbay Community Neuro Rehab Team			Yes	Yes						
PA0732	University Hospitals Bristol Post-acute inpatient and ESD team	Yes		Yes							
PA0778	Williton Community Hospital	Yes									
PA0190	Wiltshire Communication Services									Yes	
PA0780	Wiltshire Integrated Community Health Directorate				Yes						Yes

Thames Valley												
PA0001	Abingdon Community Hospital	Yes										
PA0039	Berkshire Community Neuro Rehab Team	Yes		Yes	Yes							
PA0067	BHFT-Ascot Ward, Wokingham Hospital	Yes										
PA0612	BHFT-Assessment & Rehab Centre (ARC), Upton Hospital		Yes									
PA0153	BHFT-Donnington Ward (non-Neuro Rehab beds)	Yes										
PA0155	BHFT-Henry Tudor Ward, St.Marks Hospital	Yes										
PA0422	BHFT-Intermediate Care Service (including Dom physio), West Berkshire				Yes							
PA0042	BHFT-Intermediate Care Service, Wokingham				Yes							
PA0044	BHFT-Windsor Ward, Wokingham Hospital	Yes										
PA0231	Bracknell Stroke Support										Yes	
PA0089	Buckinghamshire Aphasia/communication Rehabilitation and Support								Yes			
PA0090	Buckinghamshire Community Neuro-Rehabilitation service (CNRs)				Yes		Yes	Yes	Yes	Yes		
PA0091	Buckinghamshire ESD Team			Yes								
PA0092	Buckinghamshire Healthcare 6 Month Assessment Provider											Yes
PA0360	Buckinghamshire Healthcare Community Head Injury Service				Yes							
PA0093	Buckinghamshire Neurorehabilitation Unit	Yes										
PA0094	Buckinghamshire Stroke Association										Yes	
PA0811	Central Oxfordshire Community Therapy Service					Yes						
PA0331	East Berkshire Community Stroke Support (post stroke reviews)		ļ								Yes	
PA0339	Horton rehab unit	Yes	ļ									
PA0012	Intermediate Care, BHFT, Oakwood Ward - Prospect Park Hospital	Yes	ļ									
PA0423	Milton Keynes ESD Team		ļ	Yes	Yes							
PA0451	Newbury Stroke Care		ļ						ļ		Yes	
PA0809	North East Oxfordshire Community Therapy Service		ļ			Yes			ļ		ļ	
PA0831	North Oxfordshire Community Therapy Service					Yes						
PA0505	Oxford ESD Team			Yes								
PA0506	Oxfordshire 6 Month Assessment Provider											Yes
PA0325	Oxfordshire Communication Support										Yes	
PA0544	Slough Adult Services, BHFT-Jubilee ward, Upton Hospital	Yes										
PA0491	Slough Information Advice & Support										Yes	
PA0810	South East Oxfordshire Community Therapy Service					Yes						
PA0592	South East Oxfordshire ESD Team			Yes							ļ	
PA0813	South West Oxfordshire Community Therapy Service											
PA0673	Stroke Association (Reading & Wokingham)										Yes	
PA0814 PA0784	West Oxfordshire Community Therapy Service				Yes							
	Witney Community Hospital	Yes										
Thames Valley and Sou					T.:			,				1
PA0380	BHFT-Intermediate Care Service, Reading				Yes							
Wessex					•							
PA0615	Bournemouth & Poole Long Term Conditions Therapy Team				Yes							
PA0615 PA0425	Bournemouth & Poole Keep In Touch service				Yes						Yes	
PA0615 PA0425 PA0105	Bournemouth & Poole Keep In Touch service Christchurch Day Hospital – Neurotherapy Team		Yes		Yes						Yes	
PA0615 PA0425 PA0105 PA0469	Bournemouth & Poole Keep In Touch service Christchurch Day Hospital – Neurotherapy Team Christchurch Hospital Neurological Outpatients Physiotherapy		Yes		Yes		Yes					
PA0615 PA0425 PA0105 PA0469 PA0473	Bournemouth & Poole Keep In Touch service Christchurch Day Hospital – Neurotherapy Team Christchurch Hospital Neurological Outpatients Physiotherapy Dorset Communication Support				Yes		Yes				Yes Yes	
PA0615 PA0425 PA0105 PA0469 PA0473 PA0332	Bournemouth & Poole Keep In Touch service Christchurch Day Hospital – Neurotherapy Team Christchurch Hospital Neurological Outpatients Physiotherapy Dorset Communication Support Oorset Community Speech & Language Therapy (Adults) Team		Yes		Yes		Yes		Yes			
PA0615 PA0425 PA0105 PA0469 PA0473 PA032 PA0198	Bournemouth & Poole Keep In Touch service Christchurch Day Hospital – Neurotherapy Team Christchurch Hospital Neurolipical Outpatients Physiotherapy Dorset Community Speech & Language Therapy (Adults) Team Dorset Community Speech & Language Therapy (Adults) Team Dorset HealthCare & Month Assessment Provider			V	Yes		Yes		Yes			Yes
PA0615 PA0425 PA0105 PA0469 PA0473 PA0332 PA0198 PA0199	Bournemouth & Poole Keep In Touch service Christchurch Day Hospital - Neurotherapy Team Christchurch Hospital Neurological Outpatients Physiotherapy Dorset Communication Support Dorset Community Speech & Language Therapy (Adults) Team Dorset HealthCare 6 Month Assessment Provider Dorset HealthCare ESD Team	V	Yes	Yes	Yes		Yes		Yes			
PA0615 PA0425 PA0105 PA0469 PA0473 PA0332 PA0198 PA0199 PA0252	Bournemouth & Poole Keep In Touch service Christchurch Day Hospital – Neurotherapy Team Christchurch Hospital Neurological Outpatients Physiotherapy Dorset Communication Support Dorset Community Speech & Language Therapy (Adults) Team Dorset HealthCare 6 Month Assessment Provider Dorset HealthCare 5D Team Farnham Hospitals, Runfold Ward	Yes	Yes Yes	Yes	Yes		Yes		Yes			Yes
PA0615 PA0425 PA0425 PA0105 PA0469 PA0473 PA0332 PA0198 PA0199 PA0252 PA0291	Bournemouth & Poole Keep In Touch service Christchurch Day Hospital - Neurotherapy Team Christchurch Hospital Neurological Outpatients Physiotherapy Dorset Communication Support Dorset Community Speech & Language Therapy (Adults) Team Dorset HealthCare 6 Month Assessment Provider Dorset HealthCare ESD Team Farnham Hospitals, Runfold Ward Fampshire Hospital NHS Foundation Trust Stroke Team	Yes	Yes		Yes		Yes		Yes			
PA0615 PA0425 PA0105 PA0469 PA0473 PA0332 PA0198 PA0199 PA0252 PA0291 PA0292	Bournemouth & Poole Keep In Touch service Christchurch Day Hospital – Neurotherapy Team Christchurch Hospital Neurological Outpatients Physiotherapy Dorset Communication Support Dorset Community Speech & Language Therapy (Adults) Team Dorset HealthCare 6 Month Assessment Provider Dorset HealthCare ESD Team Farnham Hospitals, Runfold Ward Hampshire Hospital NHS Foundation Trust Stroke Team Hampshire Hospitals NHS Foundation Trust Stroke Team	Yes	Yes Yes	Yes	Yes		Yes					
PA0615 PA0425 PA0105 PA0105 PA0469 PA0473 PA0332 PA0198 PA0199 PA0252 PA0291 PA0292 PA0293	Bournemouth & Poole Keep In Touch service Christchurch Day Hospital – Neurotherapy Team Christchurch Hospital Neurotherapy Team Christchurch Hospital Neurological Outpatients Physiotherapy Dorset Communication Support Dorset HealthCare & Language Therapy (Adults) Team Dorset HealthCare & Month Assessment Provider Dorset HealthCare & Doram Farnham Hospitals, Runfold Ward Hampshire Hospitals NHS Foundation Trust Stroke Team Hampshire Hospitals NHS Foundation Trust ESD Team Hampshire Hospitals Speech and Language Therapy service	Yes	Yes Yes				Yes		Yes			
PA0615 PA0425 PA0105 PA0105 PA0469 PA0473 PA0332 PA0198 PA0199 PA0291 PA0291 PA0292 PA0293	Bournemouth & Poole Keep In Touch service Christchurch Day Hospital – Neurotherapy Team Christchurch Hospital Heurological Outpatients Physiotherapy Dorset Communication Support Dorset HealthCare & Language Therapy (Adults) Team Dorset HealthCare & Month Assessment Provider Dorset HealthCare & Month Assessment Provider Dorset HealthCare & BO Team Farnham Hospitals, Runfold Ward Hampshire Hospitals NHS Foundation Trust Stroke Team Hampshire Hospitals NHS Foundation Trust & ST Team Hampshire Hospitals NHS Foundation Trust & ST Team Hampshire Hospitals Sheech and Language Therapy service Hampshire Hospitals Foundation Trust & ST Team Hampshire Hospitals Winchester Re-ablement Team	Yes	Yes Yes		Yes		Yes				Yes	
PA0615 PA0425 PA01425 PA0195 PA0469 PA0473 PA0332 PA0198 PA0199 PA0252 PA0291 PA0292 PA0293 PA0293 PA0293	Bournemouth & Poole Keep In Touch service Christchurch Day Hospital – Neurotherapy Team Christchurch Hospital Neurotherapy Team Christchurch Hospital Neurological Outpatients Physiotherapy Dorset Communication Support Dorset Community Speech & Language Therapy (Adults) Team Dorset HealthCare & Month Assessment Provider Dorset HealthCare & Month Assessment Provider Dorset HealthCare & Doram Farnham Hospitals, Runfold Ward Hampshire Hospitals, Runfold Ward Hampshire Hospitals NHS Foundation Trust Stroke Team Hampshire Hospitals Wischester Re-ablement Team Hampshire Hospitals Speech and Language Therapy service Hampshire Hospitals Winchester Re-ablement Team Hampshire Hospitals Winchester Re-ablement Team Hampshire Hospitals Winchester Re-ablement Team Hampshire Stroke Association Communication Support (Southampton)	Yes	Yes Yes Yes	Yes			Yes					
PA0615 PA0425 PA0105 PA0469 PA0473 PA0198 PA0199 PA0199 PA0199 PA0252 PA0199 PA0291 PA0291 PA0291 PA0291 PA0291 PA0293 PA0294 PA0295	Bournemouth & Poole Keep In Touch service Christchurch Day Hospital – Neurotherapy Team Christchurch Hospital Meurological Outpatients Physiotherapy Dorset Community Speech & Language Therapy (Adults) Team Dorset HealthCare 6 Month Assessment Provider Dorset HealthCare 6 Month Assessment Provider Dorset HealthCare ESD Team Farnham Hospitals, Runfold Ward Hampshire Hospital NHS Foundation Trust Stroke Team Hampshire Hospitals NHS Foundation Trust ESD Team Hampshire Hospitals Speech and Language Therapy service Hampshire Nespitals Winchester Re-ablement Team Hampshire Stroke Association Communication Support (Southampton) Isle Of Wight Early discharge team	Yes	Yes Yes				Yes				Yes Yes	
PA0615 PA0425 PA0105 PA0469 PA0473 PA0332 PA0198 PA0198 PA0198 PA0199 PA0252 PA0291 PA0292 PA0293 PA0295 PA0295 PA0355 PA0355 PA0355	Bournemouth & Poole Keep In Touch service Christchurch Day Hospital – Neurotherapy Team Christchurch Hospital Neurotherapy Team Christchurch Hospital Neurological Outpatients Physiotherapy Dorset Communication Support Dorset Community Speech & Language Therapy (Adults) Team Dorset HealthCare 6 Month Assessment Provider Dorset HealthCare ESD Team Farnham Hospitals, Runfold Ward Hampshire Hospitals, Runfold Ward Hampshire Hospital NHS Foundation Trust Stroke Team Hampshire Hospitals NHS Foundation Trust ESD Team Hampshire Hospitals Speech and Language Therapy service Hampshire Hospitals Wincheste Re-ablement Team Hampshire Stroke Association Communication Support (Southampton) Isle Of Wight Early discharge team Isle of Wight Information Advice & Support and Communication Support		Yes Yes Yes	Yes			Yes				Yes	Yes
PA0615 PA0425 PA0105 PA0469 PA0473 PA0332 PA0199 PA0291 PA0291 PA0291 PA0292 PA0293 PA0293 PA0294 PA0295 PA0350 PA0135 PA0135 PA0135	Bournemouth & Poole Keep In Touch service Christchurch Day Hospital - Neurotherapy Team Christchurch Hospital Neurological Outpatients Physiotherapy Dorset Communication Support Dorset Community Speech & Language Therapy (Adults) Team Dorset HealthCare 6 Month Assessment Provider Dorset HealthCare ESD Team Farnham Hospitals, Runfold Ward Hampshire Hospitals NHS Foundation Trust Stroke Team Hampshire Hospital NHS Foundation Trust ESD Team Hampshire Hospitals Speech and Language Therapy service Hampshire Hospitals Winchester Re-ablement Team Hampshire Stroke Association Communication Support (Southampton) Isle Of Wight Early discharge team Isle of Wight Information Advice & Support and Communication Support Lyrnington New Forest Hospital	Yes	Yes Yes Yes	Yes Yes Yes			Yes				Yes Yes	
PA0615 PA0425 PA0105 PA0469 PA0473 PA0332 PA0198 PA0198 PA0198 PA0199 PA0252 PA0291 PA0292 PA0293 PA0295 PA0393 PA0385 PA0195 PA0385 PA0404 PA0514	Bournemouth & Poole Keep In Touch service Christchurch Day Hospital – Neurotherapy Team Christchurch Hospital Neurotherapy Team Christchurch Hospital Neurological Outpatients Physiotherapy Dorset Community Speech & Language Therapy (Adults) Team Dorset HealthCare 6 Month Assessment Provider Dorset HealthCare 650 Team Farnham Hospitals, Runfold Ward Hampshire Hospitals NHS Foundation Trust Stroke Team Hampshire Hospitals NHS Foundation Trust ESD Team Hampshire Hospitals NHS foundation Trust ESD Team Hampshire Hospitals Speech and Language Therapy service Hampshire Spitals Wincheste Re-ablement Team Hampshire Stroke Association Communication Support (Southampton) Isle Of Wight Early discharge team Isle of Wight Information Advice & Support and Communication Support Lymington New Forest Hospital		Yes Yes Yes	Yes Yes Yes Yes			Yes				Yes Yes	Yes
PA0615 PA0425 PA0105 PA0105 PA04069 PA0473 PA0332 PA0199 PA0252 PA0291 PA0291 PA0292 PA0292 PA0293 PA0293 PA0294 PA0350 PA0135 PA0350 PA0135 PA0404 PA0514 PA0515	Bournemouth & Poole Keep In Touch service Christchurch Day Hospital - Neurotherapy Team Christchurch Hospital Neurological Outpatients Physiotherapy Dorset Communitation Support Dorset Community Speech & Language Therapy (Adults) Team Dorset HealthCare ESD Team Dorset HealthCare ESD Team Farnham Hospitals, Runfold Ward Hampshire Hospital NHS Foundation Trust Stroke Team Hampshire Hospital NHS Foundation Trust ESD Team Hampshire Hospitals NHS Foundation Trust ESD Team Hampshire Hospitals Swinchester Re-ablement Team Hampshire Hospitals Winchester Re-ablement Team Hampshire Stroke Association Communication Support (Southampton) Isle Of Wight Early discharge team Isle of Wight Information Advice & Support and Communication Support Lyrinigton New Forest Hospital Poole ESD Team Portsmouth Community ESD Team		Yes Yes Yes	Yes Yes Yes			Yes				Yes Ves Yes	Yes
PA0615 PA0105 PA0105 PA0105 PA0469 PA0473 PA0332 PA0198 PA0198 PA0199 PA0252 PA0291 PA0292 PA0293 PA0293 PA0295 PA0391 PA0391 PA0404 PA0515 PA0404 PA0515 PA0515	Bournemouth & Poole Keep In Touch service Christchurch Day Hospital – Neurotherapy Team Christchurch Hospital Hearlogical Outpatients Physiotherapy Dorset Community Speech & Language Therapy (Adults) Team Dorset HealthCare SD Team Dorset HealthCare SD Team Borset HealthCare SD Team Farnham Hospitals, Runfold Ward Hampshire Hospitals NHS Foundation Trust Stroke Team Hampshire Hospitals NHS Foundation Trust Stroke Team Hampshire Hospitals Speech and Language Therapy service Hampshire Spots Speech and Language Therapy service Hampshire Stroke Association Communication Support (Southampton) Isle Of Wight Early discharge team Isle of Wight Information Advice & Support and Communication Support Lymington New Forest Hospital Poole SSD Team Portsmouth Community ESD Team Portsmouth Community ESD Team Portsmouth Community ESD Team Portsmouth Community ESD Team Portsmouth Community ESD Team Portsmouth Community ESD Team	Yes	Yes Yes Yes	Yes Yes Yes			Yes				Yes Yes	Yes
PA0615 PA0425 PA0105 PA0105 PA0469 PA0473 PA0332 PA0332 PA0332 PA0291 PA0292 PA0292 PA0293 PA0293 PA0293 PA0293 PA0293 PA0293 PA0294 PA0295 PA03510 PA0135 PA0404 PA0515 PA06115 PA06115 PA06115 PA06179	Bournemouth & Poole Keep In Touch service Christchurch Day Hospital - Neurotherapy Team Christchurch Hospital Neurological Outpatients Physiotherapy Dorset Communication Support Dorset Community Speech & Language Therapy (Adults) Team Dorset HealthCare & Month Assessment Provider Dorset HealthCare & Month Assessment Provider Dorset HealthCare & Day Team Farnham Hospitals, Runfold Ward Hampshire Hospital NHS Foundation Trust Stroke Team Hampshire Hospitals NHS Foundation Trust Stroke Team Hampshire Hospitals Shire And Language Therapy service Hampshire Hospitals Swinchester Re-ablement Team Hampshire Hospitals Swinchester Re-ablement Team Hampshire Hospitals Swinchester Re-ablement Team Hampshire Stroke Association Communication Support (Southampton) Isle Of Wight Early discharge team Isle of Wight Information Advice & Support and Communication Support Lymington New Forest Hospital Poole ESD Team Portsmouth Information Advice & Support and Communication Support Portsmouth Information Advice & Support and Communication Support Purteck Community Hospital Team		Yes Yes Yes	Yes Yes Yes	Yes		Yes				Yes Ves Yes	Yes
PA0615 PA0425 PA0105 PA0469 PA0473 PA0198 PA0198 PA0198 PA0198 PA0199 PA0252 PA0291 PA0292 PA0292 PA0293 PA0293 PA0293 PA0385 PA0195 PA0515 PA06155 PA061515 PA06110 PA0379	Bournemouth & Poole Keep In Touch service Christchurch Day Hospital – Neurotherapy Team Christchurch Hospital Heverlogical Outpatients Physiotherapy Dorset Community Speech & Language Therapy (Adults) Team Dorset HealthCare & Month Assessment Provider Dorset HealthCare ESD Team Farnham Hospitals, Runfold Ward Hampshire Hospital NHS Foundation Trust Stroke Team Hampshire Hospitals NHS Foundation Trust Stroke Team Hampshire Hospitals Speech and Language Therapy service Hampshire Hospitals Speech and Language Therapy service Hampshire Stroke Association Communication Support (Southampton) Isle Of Wight Early discharge team Isle of Wight Information Advice & Support and Communication Support Lyrinigton New Forest Hospital Poole ESD Team Portsmouth Community ESD Team Portsmouth Information Advice & Support and Communication Support Purbeck Community HSD Team Portsmouth Information Advice & Support and Communication Support Purbeck Community HSD Team Portsmouth Information Advice & Support and Communication Support Purbeck Community HSD Team Portsmouth Information Advice & Support and Communication Support Purbeck Community HSD Team	Yes	Yes Yes Yes	Yes Yes Yes Yes Yes Yes Yes			Yes				Yes Ves Yes	Yes
PA0615 PA0425 PA0105 PA0469 PA0473 PA0332 PA0198 PA0198 PA0198 PA0198 PA0198 PA0291 PA0292 PA0293 PA0293 PA0295 PA0295 PA0295 PA0295 PA0350 PA0135 PA0404 PA0515 PA0101 PA0379 PA0379 PA0379 PA0379 PA0374	Bournemouth & Poole Keep In Touch service Christchurch Day Hospital - Neurotherapy Team Christchurch Hospital Neurological Outpatients Physiotherapy Dorset Communication Support Dorset Community Speech & Language Therapy (Adults) Team Dorset Healthcare & Month Assessment Provider Dorset Healthcare ESD Team Farnham Hospitals, Runfold Ward Hampshire Hospital NHS Foundation Trust Stroke Team Hampshire Hospital NHS Foundation Trust ESD Team Hampshire Hospitals Shuff Foundation Trust ESD Team Hampshire Hospitals Speech and Language Therapy service Hampshire Hospitals Swinchester Re-ablement Team Hampshire Hospitals Swinchester Re-ablement Team Hampshire Hospitals Swinchester Re-ablement Team Hampshire Stroke Association Communication Support (Southampton) Isle Of Wight Early discharge team Isle of Wight Information Advice & Support and Communication Support Lymington New Forest Hospital Poole ESD Team Portsmouth Community ESD Team Portsmouth Community Hospital Team Portsmouth Information Advice & Support and Communication Support Purbeck Community Hospital Team Purbeck Intermediate Care Team Royal Bournemouth Hospital ESD Team	Yes	Yes Yes Yes Yes Yes	Yes Yes Yes	Yes		Yes				Yes Ves Yes	Yes
PA0615 PA0425 PA0105 PA04069 PA0473 PA0332 PA0332 PA0199 PA0295 PA0291 PA0291 PA0292 PA0293 PA0293 PA0350 PA0350 PA0135 PA0350 PA0135 PA0350 PA0135 PA0370 PA0371 PA0374 PA0374 PA0374 PA0374 PA0379 PA0374 PA0379	Bournemouth & Poole Keep In Touch service Christchurch Day Hospital - Neurotherapy Team Christchurch Hospital Neurological Outpatients Physiotherapy Dorset Communication Support Dorset Community Speech & Language Therapy (Adults) Team Dorset HealthCare 6M Onth Assessment Provider Dorset HealthCare 6SD Team Farnham Hospitals, Runfold Ward Hampshire Hospitals NHS Foundation Trust Stroke Team Hampshire Hospitals NHS Foundation Trust Stroke Team Hampshire Hospitals Speech and Language Therapy service Hampshire Hospitals Speech and Language Therapy service Hampshire Hospitals Winchester Re-ablement Team Hampshire Stroke Association Communication Support (Southampton) Isle Of Wight Early discharge team Isle of Wight Information Advice & Support and Communication Support Lyrnington New Forest Hospital Poole ESD Team Portsmouth Information Advice & Support and Communication Support Purbeck Community ESD Team Portsmouth Information Advice & Support and Communication Support Purbeck Community Hospital Team Purbeck Intermediate Care Team Royal Bournemouth Hospital Team Royal Bournemouth Hospital Team Royal Bournemouth Hospital Team Royal Bournemouth Hospital Team	Yes	Yes Yes Yes	Yes Yes Yes Yes Yes Yes Yes Yes	Yes		Yes				Yes Ves Yes	Yes
PA0615 PA0425 PA0105 PA0469 PA0473 PA0332 PA0332 PA0332 PA0332 PA0292 PA0293 PA0293 PA0293 PA0293 PA0293 PA0293 PA0294 PA0293 PA0294 PA0355 PA0404 PA0515 PA0404 PA0515 PA0515 PA0101 PA0379 PA0374 PA0538 PA0538 PA0579 PA0538	Bournemouth & Poole Keep In Touch service Christchurch by Alospital - Neurotherapy Team Christchurch Hospital Neurological Outpatients Physiotherapy Dorset Community Speech & Language Therapy (Adults) Team Dorset Healthcare & Month Assessment Provider Dorset Healthcare & Month Assessment Provider Dorset Healthcare & SD Team Farnham Hospitals, Runfold Ward Hampshire Hospitals NHS Foundation Trust Stroke Team Hampshire Hospitals NHS Foundation Trust Stroke Team Hampshire Hospitals NHS Foundation Trust ESD Team Hampshire Hospitals Speech and Language Therapy service Hampshire Hospitals Swinchester Re-ablement Team Hampshire Hospitals Swinchester Re-ablement Team Hampshire Stroke Association Communication Support (Southampton) Isle of Wight Early discharge team Isle of Wight Information Advice & Support and Communication Support Lymington New Forest Hospital Portsmouth Community ESD Team Portsmouth Information Advice & Support and Communication Support Purbeck Community Hospital Team Purbeck Intermediate Care Team Royal Bournemouth Hospital ESD Team Solent Community Meroplat ESD Team Solent Community Meroplat ESD Team Solent Community Meroplat ESD Team Solent Community Memoral ESD Team	Yes	Yes Yes Yes Yes Yes	Yes Yes Yes Yes Yes Yes Yes	Yes		Yes				Yes Yes Yes Yes Yes	Yes
PA0615 PA0425 PA0105 PA0105 PA0469 PA0473 PA0332 PA0332 PA0332 PA0292 PA0291 PA0291 PA0293 PA0293 PA0293 PA0293 PA0350 PA0350 PA0350 PA0350 PA0350 PA0350 PA0350 PA0370 PA0514 PA0515 PA0101 PA0515 PA0101 PA0579 PA0538	Bournemouth & Poole Keep In Touch service Christchurch Day Hospital - Neurotherapy Team Christchurch Hospital Neurological Outpatients Physiotherapy Dorset Community Speech & Language Therapy (Adults) Team Dorset HealthCare SD Team Dorset HealthCare ESD Team Porset HealthCare ESD Team Farnham Hospitals, Runfold Ward Hampshire Hospital NHS Foundation Trust Stroke Team Hampshire Hospital NHS Foundation Trust Stroke Team Hampshire Hospitals NHS Foundation Trust ESD Team Hampshire Hospitals Swinder and Language Therapy service Hampshire Hospitals Winchester Re-ablement Team Hampshire Stroke Association Communication Support (Southampton) Isle Of Wight Early discharge team Isle of Wight Information Advice & Support and Communication Support Lymington New Forest Hospital Poole ESD Team Portsmouth Information Advice & Support and Communication Support Purbeck Community Hospital Team Portsmouth Information Advice & Support and Communication Support Purbeck Community Hospital ESD Team Portsmouth Information Advice & Support and Communication Support Purbeck Intermediate Care Team Royal Bournemouth Hospital ESD Team Solent Community Neurological Team (CNT) Solent Stroke ESD Team Southampton)	Yes	Yes Yes Yes Yes Yes	Yes Yes Yes Yes Yes Yes Yes Yes	Yes		Yes				Yes Ves Yes	Yes
PA0615 PA0425 PA0105 PA0469 PA0473 PA0332 PA0332 PA0332 PA0332 PA0292 PA0293 PA0293 PA0293 PA0293 PA0293 PA0293 PA0294 PA0293 PA0294 PA0355 PA0404 PA0515 PA0404 PA0515 PA0515 PA0101 PA0379 PA0374 PA0538 PA0538 PA0579 PA0538	Bournemouth & Poole Keep In Touch service Christchurch by Alospital - Neurotherapy Team Christchurch Hospital Neurological Outpatients Physiotherapy Dorset Community Speech & Language Therapy (Adults) Team Dorset Healthcare & Month Assessment Provider Dorset Healthcare & Month Assessment Provider Dorset Healthcare & SD Team Farnham Hospitals, Runfold Ward Hampshire Hospitals NHS Foundation Trust Stroke Team Hampshire Hospitals NHS Foundation Trust Stroke Team Hampshire Hospitals NHS Foundation Trust ESD Team Hampshire Hospitals Speech and Language Therapy service Hampshire Hospitals Swinchester Re-ablement Team Hampshire Hospitals Swinchester Re-ablement Team Hampshire Stroke Association Communication Support (Southampton) Isle of Wight Early discharge team Isle of Wight Information Advice & Support and Communication Support Lymington New Forest Hospital Portsmouth Community ESD Team Portsmouth Information Advice & Support and Communication Support Purbeck Community Hospital Team Purbeck Intermediate Care Team Royal Bournemouth Hospital ESD Team Solent Community Meroplat ESD Team Solent Community Meroplat ESD Team Solent Community Meroplat ESD Team Solent Community Memoral ESD Team	Yes	Yes Yes Yes Yes Yes	Yes Yes Yes Yes Yes Yes Yes Yes	Yes		Yes				Yes Yes Yes Yes Yes	Yes

West Midlands										
PA0347	Birmingham Communication Support								Yes	
PA0405	Birmingham Family & Carer Support								Yes	
PA0308	Birmingham Heartlands Hospital		Yes	Yes						
PA0050	Birmingham South and Central Community Rehabilitation				Yes					
PA0051	Birmingham South and Central Early Supported Discharge			Yes						
PA0107	Cannock Community Stroke Team			Yes	Yes					
PA0159	Coventry Family & Carer Support Service								Yes	
PA0201	Dudley Community Stroke Rehabilitation Team		Yes	Yes	Yes					
PA0202	Dudley Intermediate Care and Step down facilities	Yes								
PA0203	Dudley Psychology and Counselling Services							Yes		
PA0204	Dudley Stroke Association - 6 month assessment provider								Yes	
PA0230	East Staffordshire Community Stroke Rehab Team			Yes						
PA0253	Feldon Ward Stroke Rehabilitation Unit	Yes								
PA0455	Good Hope Hospital		Yes	Yes						
PA0609	Hereford County Hospital	Yes								
PA0312	Herefordshire Community Stroke Rehab Team				Yes					
PA0429	Moseley Hall Stroke Rehabilitation Unit	Yes								
PA0779	Neurosciences Unit, County Hospital	Yes	Yes							
PA0480	North Staffordshire Family & Carer Support Service								Yes	
PA0217	Nuneaton & Bedworth Family & Carer Support Service								Yes	
PA0543	Royal Wolverhampton Inpatient Rehabilitation	Yes								
PA0553	Samuel Johnson Community Hospital	Yes								
PA0554	Sandwell and West Birmingham Early Supported Discharge Team			Yes						
PA0557	Sandwell Stroke Association 6 Month Assessment Provider								Yes	1
PA0572	Shrewsbury and Telford ESD Team			Yes						1
PA0573	Shropshire Community Neuro Rehab Team				Yes					
PA0053	Shropshire Family & Carer Support Service								Yes	
PA0577	Sir Robert Peel Community Hospital	Yes								
PA0614	Solihull Hospital		Yes		Yes					
PA0464	Solihull Life After Stroke Service								Yes	
PA0611	South Warwickshire Stroke Outreach Team				Yes					
PA0661	Stafford Community Stroke Team			Yes	Yes					
PA0733	Staffordshire Communication Support Service								Yes	
PA0664	Staffordshire ESD Team			Yes						
PA0584	Staffordshire Family & Carer Support Service								Yes	
PA0665	Staffordshire Rehabilitation Team	Yes								
PA0669	Stoke on Trent Communication Plus Service (Bromsgrove)								Yes	
PA0670	Stoke on Trent Life After Stroke Programme (Bromsgrove)								Yes	
PA0476	Telford Family & Carer Support Service								Yes	
PA0388	Timberdine Nursing and Rehab Unit	Yes								
PA0745	Walsall Community Stroke Rehab Team	Yes	Yes	Yes	Yes					
PA0070	Walsall Family & Carer Support Service								Yes	
PA0007	Warwickshire Life After Stroke Service					i			Yes	1
PA0755	Warwickshire North Stroke Outreach		Yes			i				1
PA0786	Wolverhampton and Seisdon ESD Team			Yes		i				1
PA0787	Wolverhampton Community 6 Month Assessment Provider					İ				Yes
PA0789	Worcestershire Community Stroke Service (North)			Yes	Yes	İ				
PA0790	Worcestershire Community Stroke Services (South)			Yes	Yes	İ				
PA0482	Worcestershire Stroke Recovery Service	i e	İ			1			Yes	1

Yorkshire and The	Humber											
PA0034	Bassetlaw Health Partnerships Community Stroke Team			Yes	Yes							
PA0037	Beech Hill Rehabilitation Unit	Yes										
PA0064	Bradford District and Bradford City Community Speech and Language Therapy								Yes			
PA0069	Bradford ESD Team			Yes								
PA0140	Bradford Neuro Rehabilitation Team		Yes	1	Yes							
PA0100	Calderdale and Huddersfield NHS Foundation Trust Stroke Outpatient Clinic		Yes									
PA0099	Calderdale Community Rehabilitation Team		1		Yes		Yes	Yes	Yes			
PA0102	Calderdale Stroke Association IASS - 6 Month Assessment Provider											Yes
PA0098	Calderdale Stroke Early Supported Discharge Team			Yes			Yes	Yes	Yes			
PA0150	Chapel Allerton Hospital Stroke Rehabilitation Unit	Yes									Yes	
PA0136	Chesterfield Royal Hospital Stroke Early Supported Discharge Team			Yes								
PA0803	Doncaster carers service (Stroke) Age UK										Yes	
PA0196	Doncaster Community Stroke Rehab Team				Yes							
PA0197	Doncaster Royal Infirmary ESD Team			Yes								
PA0426	East Yorkshire Communication Support										Yes	
PA0279	Greater Huddersfield Community Rehabilitation Team				Yes		Yes	Yes	Yes			
PA0343	Greater Huddersfield Stroke Early Supported Discharge Team			Yes			Yes	Yes	Yes			
PA0299	Harrogate Community Stroke Team				Yes							
PA0344	Hull Integrated Community Stroke Service	Yes		Yes	Yes							
PA0354	Kendray Hospital	Yes										
PA0485	Kirklees Communication Support										Yes	
PA0487	Kirklees Information, Advice and Support										Yes	
PA0364	Kirklees Stroke Association IASS - 6 Month Assessment Provider											Yes
PA0381	Leeds Community Stroke rehabilitation Team				Yes							
PA0383	Leeds Stroke association										Yes	
PA0397	Locala (Kirklees) Stroke ESD Team			Yes	Yes							
PA0428	Montagu Hospital	Yes										
PA0431	Mount Vernon Hospital ESD Team			Yes								
PA0602	North Derbyshire Information Advice and Support Service										Yes	
PA0447	Northern Lincolnshire and Goole Community Stroke Team – DPOW			Yes	Yes							
PA0490	Northern Lincolnshire and Goole Community Stroke Team - SGH				Yes							
PA0533	Rotherham Community Stroke Team				Yes							
PA0534	Rotherham ESD Team			Yes								
PA0535	Rotherham Intermediate Care Team					Yes						
PA0536	Rotherham Stroke Association										Yes	
PA0559	Scarborough Speech and Language Therapy								Yes			
PA0560	Scarborough Stroke Rehabilitation Service				Yes							
PA0562	Sheffield Assessment and Rehabilitation Centre		Yes									
PA0563	Sheffield Community Intermediate Care Service			Yes								
PA0187	Sheffield Re-ablement Service										Yes	
PA0618	South West Yorkshire Health & Wellbeing Development - 6 Month Assessment Provider											Yes
PA0283	Stroke Association Harrogate IAS										Yes	
PA0834	Stroke Association York IAS										Yes	
PA0104	Stroke Rehabilitation Unit - Leeds General Infirmary	Yes									Yes	
PA0709	The Beacon Rehab Unit (Cleethorpes)	Yes			Yes		Yes	Yes				
PA0741	Wakefield Clinical Psychology									Yes		
PA0743	Wakefield Speech and Language Therapy								Yes			
PA0041	Wakefield Stroke Support Service										Yes	
PA0797	York Community Stroke Rehab Team		1	Yes	Yes						1	

Wales											
PA0002	ABMUHB dietetics service		Yes								
PA0003	ABMUHB Stroke Association family support service									Yes	
PA0016	Aneurin Bevan Hospital - Tyleri Ward	Yes									
PA0013	Aneurin Bevan Stroke Association Service									Yes	
PA0018	Aneurin Bevan UHB Community Neurological Rehab Service			Yes							
PA0020	Aneurin Bevan UHB Neuro-physiotherapy Outpatient Service (6 Sites)						Yes				
PA0021	Aneurin Bevan UHB Speech and Language Therapy Outpatient Service								Yes		
PA0026	Betsi Cadwaldr Stroke Association Service									Yes	
PA0071	Brecon War Memorial Hospital	Yes									
PA0076	Bridgend Locality Stroke team	Yes	Yes		Yes						
PA0080	Bridgend Physiotherapy outpatient department		Yes				Yes				
PA0109	Cardiff and Vale ESD Team			Yes							
PA0110	Cardiff and Vale University Health Board		Yes								
PA0111	Cardiff and Vale University Health Board Carers support Patient Experience									Yes	
PA0112	Cardiff North & West Locality				Yes						
PA0113	Cardiff South & East Locality				Yes						
PA0114	Cardiff Stroke Association									Yes	
PA0132	Chepstow Community Hospital, Stroke Prevention Clinic		Yes								
PA0176	Cwm Taf 6 Month Assessment Provider										Yes
PA0178	Cwm Taf Occupational therapy							Yes			
PA0179	Cwm Taf Physiotherapy						Yes				
PA0182	Cwm Taf UHB ESD Team			Yes							
PA0247	Eryri Hospital Inpatient Stroke Rehab Team	Yes									
PA0116	Hywel Dda Stroke Association	1								Yes	
PA0436	Neath Port Talbot Hospital	Yes					Yes	Yes	Yes		
PA0438	Neath Port Talbot physiotherapy department	1					Yes				
PA0439	Neath Port Talbot Speech and Language therapy outpatients		Yes						Yes		
PA0458	Newtown Hospital	Yes									
PA0839	Powys Community Stroke 6 Month Assessment Provider	1									Yes
PA0576	Singleton Hospital Swansea locality rehabilitation ward	Yes									103
PA0698	Singleton Physiotherapy Stroke Club	1					Yes				
PA0598	South Pembrokeshire Hospital	Yes									
PA0599	South Pembrokeshire Rehab Day Unit	1	Yes								
PA0658	St Woolos Hospital	Yes	Yes								
PA0677	Stroke Association Service for Cwm Taf	1								Yes	
PA0691	Swansea Community Resource Team				Yes						
PA0693	Swansea Locality 6 month review team				163						Yes
PA0694	Swansea Locality Neurorehabilitation physio outpatients		Yes				Yes				
PA0695	Swansea Locality outpatients setting		Yes				103				
PA0696	Swansea occupational therapy service		103					Yes			
PA0697	Swansea Speech and language Outpatients department		Yes					103	Ves		
PA0740	Vale of Glamorgan Locality				Yes						
PA0783	Withybush Rehabilitation Day Unit	l			Yes					1	
PA0792	Wrexham ESD Team	 	 	Yes	1.00	-		 		l	
PA0793	Wrexham Rehabilitation Unit	Yes								1	
PA0801	Ysbyty Cwm Rhondda	Yes	 			-		 		l	
Northern Ireland	Tracket communication	1.03									
PA0038	Belfast Trust Community Stroke Team	1	1		Yes		1				
PA0038 PA0418	Mid Ulster Hospital Community hospital / Intermediate care	Yes	1	-	162			-		l	
PA0418 PA0489	Northern Health and social Care Trust Community Stroke Teams	162	1	-	Yes			-		l	
PA0594		 	 							 	
PA0594 PA0610	South Eastern Community Stroke Team	V			Yes					 	
	Southern Trust Community Stroke Team	Yes	 		Yes			ļ		 	
PA0728	Tyrone County Hospital	Yes	1							l	
PA0768	Western Trust Community Rehab Stroke (South)			Yes	Yes						
PA0769	Western Trust Community Rehab Stroke Team (North)	l.,	ļ	Yes	Yes			l		 	
PA0776	Whiteabbey Hospital	Yes	l	ĺ			j .	l		l	
Isle of man	T										
PA0822	Isle of Man Life After Stroke Service	<u> </u>	L		l			l		Yes	

	Inpatient	Outpatient	Early	Community	Domiciliary	Psychological	6 month	Physiotherapy	Occupational	Speech and	Family and
	_	1	Supported	Rehabilitation	only	Support	review	'	therapy	Language	carer
Service name			Discharge	Team	'				.,	Therapy	support
Cheshire & Mersey											
St Helens Advice to People with Disabilities Service	FALSE	FALSE	FALSE	FALSE	FALSE	FALSE	FALSE	FALSE	FALSE	FALSE	TRUE
St Helens Hospice End of Life Services and Lymphoedema Service	FALSE	FALSE	FALSE	FALSE	FALSE	FALSE	FALSE	FALSE	FALSE	FALSE	TRUE
St Helens Hospice Services Willowbrook	TRUE	FALSE	FALSE	FALSE	FALSE	FALSE	FALSE	FALSE	FALSE	FALSE	TRUE
St Helens Stroke Support Health Improvement Team council commissioned	FALSE	FALSE	FALSE	TRUE	FALSE	FALSE	FALSE	FALSE	FALSE	FALSE	TRUE
St Helens Support to Achieve Better Health and Wellbeing Service	FALSE	FALSE	FALSE	FALSE	FALSE	TRUE	FALSE	FALSE	FALSE	FALSE	TRUE
Wirral VCH Physio Outpatients	FALSE	TRUE	FALSE	FALSE	FALSE	FALSE	FALSE	TRUE	FALSE	FALSE	FALSE
East Midlands											
Clay Cross Hospital Stroke Services Co-ordinator	FALSE	TRUE	FALSE	FALSE	FALSE	FALSE	FALSE	FALSE	FALSE	FALSE	TRUE
Danetre Hospital	TRUE	FALSE	FALSE	FALSE	FALSE	FALSE	FALSE	FALSE	FALSE	FALSE	FALSE
Dronfield health Centre - Outreach Service	FALSE	TRUE	FALSE	FALSE	FALSE	FALSE	FALSE	TRUE	TRUE	FALSE	FALSE
Isebrook Hospital	TRUE	FALSE	FALSE	FALSE	FALSE	FALSE	FALSE	FALSE	FALSE	FALSE	FALSE
North Derbyshire Stroke Support Group	FALSE	FALSE	FALSE	FALSE	FALSE	FALSE	FALSE	FALSE	FALSE	FALSE	TRUE
Nottingham Stroke Association Information Advice and Support Service	FALSE	FALSE	FALSE	FALSE	FALSE	FALSE	FALSE	FALSE	FALSE	FALSE	TRUE
St Lukes Stroke Rehabilitation Team - Market Harborough Hospital	TRUE	FALSE	FALSE	FALSE	FALSE	FALSE	FALSE	FALSE	FALSE	FALSE	FALSE
Amber Valley Early Supported Stroke Discharge Team	FALSE	FALSE	TRUE	FALSE	FALSE	FALSE	FALSE	FALSE	FALSE	FALSE	FALSE
Amber Valley Integrated Community Rehab and Intermediate care teams	FALSE	FALSE	FALSE	TRUE	FALSE	FALSE		FALSE	FALSE	FALSE	FALSE
Cavendish Hospital Outpatient and Community Physiotherapy Community Rehabilitation Team	FALSE	TRUE	FALSE	FALSE	FALSE	FALSE	FALSE	TRUE	FALSE	FALSE	FALSE
Claycross Hospital Outpatient Physiotherapy and Occupational Therapy Services	FALSE	TRUE	FALSE	FALSE	FALSE	FALSE		TRUE	TRUE	FALSE	FALSE
Derbyshire Community Rehabilitation Team	FALSE	TRUE	FALSE	FALSE	FALSE	FALSE		TRUE	TRUE	FALSE	FALSE
Derbyshire Speech and Language Therapy	FALSE	TRUE	FALSE	FALSE	FALSE	FALSE		FALSE	FALSE	TRUE	FALSE
East Leicestershire and Rutland Improving Access to Psychological Therapies (IAPT) (Nottinghamshire)	FALSE	FALSE	FALSE	FALSE	FALSE	TRUE	FALSE	FALSE	FALSE	FALSE	FALSE
Erewash Early Supportive Stroke Discharge Team	FALSE	FALSE	TRUE	FALSE	TRUE	FALSE	FALSE	TRUE	TRUE	TRUE	TRUE
Ilkeston Hospital Community Rehabilitation Services (Derbyshire)	FALSE	FALSE	FALSE	FALSE	FALSE	FALSE	FALSE	FALSE	FALSE	TRUE	FALSE
Ripley Neuro out patients	FALSE	TRUE	FALSE	FALSE	FALSE	FALSE		FALSE	FALSE	FALSE	FALSE
Rushcliffe Stroke Ability (Nottingham)	FALSE	FALSE	FALSE	TRUE	FALSE	FALSE		FALSE	FALSE	FALSE	FALSE
South Derbyshire and South Dales Early Supported Stroke Discharge	FALSE	FALSE	TRUE	FALSE	FALSE	FALSE		FALSE	FALSE	FALSE	FALSE
South West Lincolnshire Community Stroke Discharge Service	FALSE	FALSE	TRUE	FALSE	FALSE	TRUE	FALSE	TRUE	TRUE	TRUE	FALSE
Southern Derbyshire Community Speech and Language Therapy	FALSE	TRUE	FALSE	FALSE	FALSE	FALSE	FALSE	FALSE	FALSE	FALSE	FALSE
Southern Derbyshire Stroke Coordinator	FALSE	FALSE	FALSE	FALSE	FALSE	TRUE	FALSE	FALSE	FALSE	FALSE	FALSE
Stroke Ability Nottingham	FALSE	FALSE	FALSE	TRUE	FALSE	FALSE	FALSE	FALSE	FALSE	FALSE	FALSE
Walton Hospital Community Rehabilitation Services	FALSE	TRUE	FALSE	FALSE	FALSE	FALSE	FALSE	FALSE	FALSE	TRUE	FALSE
Walton Hospital Speech and Language Therapy Service for North Derbyshire	FALSE	TRUE	FALSE	FALSE	FALSE	FALSE	FALSE	FALSE	FALSE	TRUE	FALSE

	Innationt	Outpatient	Early	Community	Domiciliary	Psychological	6 month	Physiotherapy	Occupational	Speech and	Family and
	inpatient	Outpatient	Supported	Rehabilitation	only	Support	review	rilysiotherapy	therapy	Language	carer
Service name			Discharge	Team	oy	зарроге	·····		therapy	Therapy	support
East of England		•	12122112122		•	•		•	•	111121322	150.0001
Biggleswade Hospital	TRUE	FALSE	FALSE	FALSE	FALSE	FALSE	FALSE	FALSE	FALSE	FALSE	FALSE
Lord Byron Ward - Brookfields Hospital	TRUE	FALSE	FALSE	FALSE	FALSE	FALSE	FALSE	FALSE	FALSE	FALSE	FALSE
Suffolk Community Health	FALSE	FALSE	FALSE	TRUE	FALSE	FALSE	FALSE	TRUE	FALSE	FALSE	FALSE
Trafford Ward - North Cambs Hospital	TRUE	FALSE	FALSE	FALSE	FALSE	FALSE	FALSE	FALSE	FALSE	FALSE	FALSE
Welney Ward - Princess of Wales Hospital	TRUE	FALSE	FALSE	FALSE	FALSE	FALSE	FALSE	FALSE	FALSE	FALSE	FALSE
Colchester Hospital (CHUFT) Community Team Colchester Neuro Rehabilitation	FALSE	FALSE	FALSE	TRUE	FALSE	FALSE	FALSE	FALSE	FALSE	FALSE	FALSE
Headway Luton	FALSE	FALSE	FALSE	TRUE	FALSE	FALSE	FALSE	TRUE	FALSE	FALSE	FALSE
Hertfordshire Partnership Foundation Trust - IAPT	FALSE	FALSE	FALSE	FALSE	FALSE	TRUE	FALSE	FALSE	FALSE	FALSE	FALSE
Herts Valleys CCG Community Stroke/Neurological Rehabilitation Unit	TRUE	FALSE	FALSE	FALSE	FALSE	TRUE	FALSE	TRUE	TRUE	TRUE	TRUE
Luton Community Assessment and Rehabilitation Team	FALSE	FALSE	FALSE	TRUE	FALSE	FALSE	FALSE	TRUE	TRUE	TRUE	FALSE
Norfolk Community Health and Care (NCH&C) Adult Speech and Language Therapy	FALSE	FALSE	FALSE	FALSE	FALSE	FALSE	FALSE	FALSE	FALSE	TRUE	FALSE
Norfolk Community Health and Care (NCH&C) Rehabilitation Service (Physiotherapy and OT)	FALSE	FALSE	FALSE	FALSE	FALSE	FALSE	FALSE	TRUE	TRUE	FALSE	FALSE
Norfolk Community Health and Care (NCH&C) Specialist Community Neurological Nurse	FALSE	FALSE	FALSE	TRUE	FALSE	FALSE	FALSE	FALSE	FALSE	FALSE	FALSE
Queen Elizabeth Hospital Intensive Rehabilitation Team (King's Lynn)	TRUE	TRUE	TRUE	FALSE	FALSE	FALSE	FALSE	FALSE	FALSE	FALSE	TRUE
Southend Stroke Outpatient, community rehab and physio team	FALSE	TRUE	FALSE	TRUE	FALSE	TRUE	FALSE	TRUE	FALSE	FALSE	FALSE
Greater Manchester, Lancashire & South Cumbria											
Longridge Community Hospital	TRUE	FALSE	FALSE	FALSE	FALSE	FALSE	FALSE	FALSE	FALSE	FALSE	FALSE
Midlands and Lancashire NHS Continuing Healthcare and NHS Funded Nursing Care	TRUE	FALSE	FALSE	FALSE	FALSE	FALSE	FALSE	FALSE	FALSE	FALSE	FALSE
Blackpool Community Neuro Team	FALSE	TRUE	FALSE	FALSE	FALSE	FALSE	FALSE	TRUE	FALSE	FALSE	FALSE
Central Lancs Community Nursing Team	FALSE	TRUE	FALSE	FALSE	FALSE	FALSE	FALSE	FALSE	FALSE	FALSE	FALSE
Lancashire Community Rehabilitation	FALSE	FALSE	FALSE	TRUE	TRUE	FALSE	FALSE	TRUE	TRUE	TRUE	FALSE
Lancashire Continence Service	FALSE	TRUE	FALSE	FALSE	TRUE	FALSE	FALSE	TRUE	TRUE	FALSE	FALSE
Lancashire Nutrition and Dietetics Service	FALSE	TRUE	FALSE	FALSE	TRUE	FALSE	FALSE	FALSE	FALSE	FALSE	FALSE
Trafford Community Neuro Rehab team (Pennine Care)	FALSE	FALSE	FALSE	TRUE	FALSE	FALSE	FALSE	FALSE	FALSE	FALSE	FALSE
Stockport Team for Adult Rehabilitation (STAR team)	FALSE	FALSE	FALSE	TRUE	FALSE	FALSE	FALSE	FALSE	FALSE	FALSE	FALSE
Greater Manchester, Lancashire & South Cumbria & North of England											
Cumbria Partnership Trust	FALSE	FALSE	FALSE	TRUE	FALSE	FALSE	FALSE	TRUE	TRUE	FALSE	FALSE
Islands											
Nobles Hospital Rehabilitation Unit	TRUE	FALSE	FALSE	FALSE	FALSE	FALSE	FALSE	FALSE	FALSE	FALSE	TRUE
London											
St Mark's Hospital - Adult Community Speech & Language Therapy	FALSE	FALSE	FALSE	FALSE	FALSE	FALSE	FALSE	FALSE	FALSE	TRUE	FALSE
Mount Vernon - Daniels Rehabilitation Unit	TRUE	FALSE	FALSE	FALSE	FALSE	FALSE	FALSE	FALSE	FALSE	FALSE	FALSE
Bromley Healthcare CIC Community Rehab Team	FALSE	FALSE	FALSE	TRUE	FALSE	FALSE	FALSE	FALSE	FALSE	FALSE	FALSE
Enfield Stroke Navigator 6 Month Assessment Provider	FALSE	FALSE	FALSE	FALSE	FALSE	FALSE	TRUE	FALSE	FALSE	FALSE	TRUE
Whipps Cross Inpatient Rehab Team	TRUE	FALSE	FALSE	FALSE	FALSE	FALSE	FALSE	FALSE	FALSE	FALSE	FALSE
Enfield Improving Access to Psychological Therapies (IAPT) Service	FALSE	FALSE	FALSE	FALSE	FALSE	TRUE	FALSE	FALSE	FALSE	FALSE	FALSE
Healthwatch Stroke Project Group (Triborough Stroke Focus Group)	FALSE	FALSE	FALSE	FALSE	FALSE	FALSE	FALSE	FALSE	FALSE	FALSE	TRUE
Hounslow and Richmond Community Healthcare Trust (HRCH) Community Timely Discharge Neuro Rehab Team	TRUE	TRUE	FALSE	TRUE	FALSE	FALSE	TRUE	TRUE	TRUE	TRUE	TRUE
Lewisham Stroke Association	FALSE	FALSE	FALSE	FALSE	FALSE	FALSE	FALSE	FALSE	FALSE	TRUE	TRUE
London Specialist Commissioning Group	TRUE	FALSE	FALSE	FALSE	FALSE	FALSE	FALSE	FALSE	FALSE	FALSE	FALSE
Teddington Memorial Hospital Inpatients (mild stroke)	TRUE	FALSE	FALSE	FALSE	FALSE	FALSE	FALSE	FALSE	FALSE	FALSE	FALSE
Waltham Forest Community Stroke Team	FALSE	TRUE	TRUE	TRUE	FALSE	TRUE	TRUE	FALSE	FALSE	FALSE	TRUE
West London Stroke Exercise (Portobello Green)	FALSE	FALSE	FALSE	TRUE	FALSE	FALSE	FALSE	FALSE	FALSE	FALSE	FALSE
North of England											
Gateshead Age UK	FALSE	FALSE	FALSE	FALSE	FALSE	FALSE	FALSE	FALSE	FALSE	FALSE	FALSE
Gateshead Intermediate Care Team	FALSE	FALSE	TRUE	TRUE	FALSE	FALSE	FALSE	FALSE	FALSE	FALSE	FALSE
Gateshead Therapy Services	FALSE	FALSE	FALSE	FALSE	FALSE	FALSE	FALSE	TRUE	TRUE	TRUE	FALSE
Gateshead Vocational Rehabilitation	FALSE	FALSE	FALSE	FALSE	FALSE	FALSE	FALSE	FALSE	FALSE	FALSE	FALSE
Hartlepool Stroke Club	FALSE	FALSE	FALSE	TRUE	FALSE	FALSE	FALSE	FALSE	FALSE	FALSE	TRUE
Middlesbrough Stroke Activity Group	FALSE	FALSE	FALSE	FALSE	FALSE	FALSE	FALSE	FALSE	FALSE	FALSE	TRUE
Momentum Skills North East	FALSE	FALSE	FALSE	FALSE	FALSE	FALSE	FALSE	FALSE	FALSE	FALSE	FALSE
South Tyneside Discharge and Intermediate Care Teams	FALSE	FALSE	TRUE	FALSE	FALSE	FALSE	FALSE	FALSE	FALSE	FALSE	FALSE

Language Part	Family and	Speech and	Occupational	Physiotherapy	6 month	Psychological	Domiciliary	Community	Early	Outpatient	Inpatient	
	carer	Language	therapy	1		Support	only	Rehabilitation	Supported	•	· .	
Daniel Wilson House - St Richards Hospital TRUE FALSE	support			<u> </u>			,	Team				vice name
West Net Community Renable Train FALSE TRUE												ıth East
Community Neuro Rehab Service - Central Surrey Health	FALSE	FALSE	FALSE	FALSE	FALSE	FALSE	FALSE	FALSE	FALSE	FALSE	TRUE	nald Wilson House - St Richards Hospital
FALSE FALS	TRUE	FALSE	FALSE	FALSE	FALSE	FALSE	FALSE	TRUE	TRUE	TRUE	FALSE	st Kent Community Rehab Team
Marminster Hospital FASSE	TRUE	TRUE	TRUE	TRUE	TRUE	TRUE	TRUE	TRUE	FALSE	TRUE	TRUE	nmunity Neuro Rehab Service - Central Surrey Health
FALSE FALS							•		•			ith West
FALSE FALS	FALSE	FALSE	FALSE	FALSE	FALSE	FALSE	FALSE	TRUF	FALSE	FALSE	FALSE	rminster Hospital
Sourcesternire Community Occupational Therapy Service	FALSE											
Gloucestershire Community Stroke Specialist Nurse Service	FALSE	FALSE	TRUE			FALSE	FALSE					
Glucestershire Peer Beffreinding Service	FALSE				TRUE	FALSE	FALSE				TRUE	
Stroke Association, Swindon	TRUE	FALSE	FALSE	FALSE	FALSE	FALSE	FALSE	FALSE	FALSE	FALSE	FALSE	, ,
Un Bristol Adult Speech and language Therapy Outpatient Community service Transes Valley Oxford Centre for enablement. TRUE TRUE TRUE TRUE FALSE FAL	TRUE											
Trainer Salley Oxford Centre for enablement True True True FALSE F	FALSE	FALSE	FALSE	FALSE	FALSE	TRUE	FALSE	FALSE	FALSE	FALSE	FALSE	ndon LIFT Psychology service
Trainer Salley Oxford Centre for enablement True True True FALSE F	FALSE											
Oxford Centre for enablement TRUE FRUSE FALSE			*	•	•		•		•			
BHFT-Highclere Ward, West Berkshire Community Hospital	FALSE	FALSE	FALSE	FALSE	FALSE	FALSE	FALSE	FALSE	FALSE	TRUF	TRUF	ord Centre for enablement
Mest Berkshire Community Appetch & Language Therapy	FALSE											
Upton Hospital - Adult Community Speech & Language Therapy FALSE F	FALSE	_										
BHFT-Domiciliary Physiotherapy Services FALSE F	FALSE											
Wokingham Hospital Adult Community Speech & Language Therapy	FALSE		_									
Bertshire Healthcare FT Neuropsychology FALSE F	FALSE											
BHFT-Adult Community Speech & Language Therapy - Southcote Clinic FALSE	FALSE											
Oxfordshire Reablement Service TRUE TRUE TRUE TRUE TRUE TRUE TRUE TRUE	FALSE											
Heatherwood and Wexham Park Hospitals NHS Foundation Trust - Stroke FALSE FAL	TRUE	TRUE	TRUE	TRUE	TRUE	TRUE	TRUE	TRUE	TRUE	TRUE	TRUE	
Oxford Community Stroke review service FALSE FAL	FALSE	FALSE	FALSE	FALSE	FALSE	FALSE	FALSE	FALSE	FALSE	FALSE	TRUE	cknell Community Rehab beds
Royal Borough of Windsor and Maidenhead Stroke Coordinator FALSE	FALSE	FALSE	FALSE	FALSE	FALSE	TRUE	FALSE	FALSE	TRUE	FALSE	FALSE	atherwood and Wexham Park Hospitals NHS Foundation Trust - Stroke
Slough RRR (Reablement, Rehabilitation and Recovery) FALSE	TRUE	FALSE	FALSE	FALSE	FALSE	FALSE	FALSE	FALSE	FALSE	FALSE	FALSE	ord Community Stroke review service
South East Oxon ESD FALSE FAL	TRUE	FALSE	FALSE	FALSE	FALSE	FALSE	FALSE	FALSE	FALSE	FALSE	FALSE	ral Borough of Windsor and Maidenhead Stroke Coordinator
Wessex Southern Health Community Care Teams FALSE FA	TRUE	FALSE	TRUE	TRUE	TRUE	FALSE	TRUE	TRUE	TRUE	FALSE	FALSE	ugh RRR (Reablement, Rehabilitation and Recovery)
Southern Health Community Care Teams FALSE FALS	FALSE	FALSE	FALSE	FALSE	FALSE	FALSE	FALSE	FALSE	TRUE	FALSE	FALSE	th East Oxon ESD
Southern Health Rehabilitation Psychology Service FALSE FALS												ssex
The Stroke Association FALSE F	FALSE	FALSE	FALSE	FALSE	FALSE	FALSE	TRUE	FALSE	FALSE	FALSE	FALSE	thern Health Community Care Teams
The Stroke Association FALSE F	FALSE	FALSE	FALSE	FALSE	FALSE	TRUE	FALSE	FALSE	FALSE	FALSE	FALSE	thern Health Rehabilitation Psychology Service
Dudley Stroke Rehab Unit TRUE FALSE	TRUE	FALSE	FALSE	FALSE	FALSE	FALSE	FALSE	FALSE		FALSE	FALSE	
Sherwood Forest Hospitals NHS Foundation Trust Stroke Rehabilitation Unit TRUE FALSE		-			•	•	•		•			st Midlands
Sherwood Forest Hospitals NHS Foundation Trust Stroke Rehabilitation Unit TRUE FALSE	FALSE	FALSE	FALSE	FALSE	FALSE	FALSE	FALSE	FALSE	FALSE	FALSE	TRUF	flev Stroke Rehab Unit
Stafford Hospital (County Hospital) TRUE FALSE	TRUE											
Bromsgrove Stroke Association - Stroke and Family Support (Worcestershire) FALSE FA	FALSE	FALSE	FALSE	FALSE	FALSE	FALSE	FALSE	FALSE		FALSE	TRUF	fford Hospital (County Hospital)
New Cross Hospital Community Stroke Team (Wolverhampton) FALSE FALSE TRUE TRUE TRUE FALSE TRUE TRUE TRUE TRUE TRUE TRUE TRUE TRU	TRUE				TRUE							
	FALSE	TRUE	TRUE	TRUE	TRUE	FALSE	FALSE	TRUE	TRUE	FALSE	FALSE	
	FALSE	TRUE	TRUE	TRUE	FALSE	TRUE	FALSE	TRUE	FALSE	FALSE	FALSE	dwell and West Birmingham Integrated Care Service
Shropshire Headway FALSE FALSE FALSE FALSE FALSE FALSE FALSE FALSE FALSE FALSE FALSE FALSE FALSE FALSE FALSE FALSE	TRUE	FALSE	FALSE	FALSE		FALSE	FALSE	FALSE				
Shropshire Stroke Association Worker FALSE FALSE FALSE FALSE FALSE FALSE FALSE FALSE FALSE FALSE FALSE FALSE	TRUE											
Staffordshire and Stoke on Trent Specialist Stroke Nurses & Community Rehabilitation Team TRUE TRUE FALSE TRUE FALSE TRUE TRUE TRUE TRUE TRUE TRUE	FALSE											
Telford and Wrekin Enablement Service TRUE FALSE TRUE TRUE TRUE TRUE TRUE TRUE TRUE TRU	TRUE		TRUE		FALSE	TRUE	TRUE				TRUE	
University Hospitals of Coventry and Warwickshire Inpatient Rehab (Mulberry Unit) TRUE FALSE FALSE FALSE FALSE FALSE FALSE FALSE FALSE	FALSE	FALSE	FALSE		FALSE	FALSE	FALSE				TRUE	versity Hospitals of Coventry and Warwickshire Inpatient Rehab (Mulberry Unit)
West Park Rehabilitation TRUE FALSE FALSE FALSE FALSE FALSE FALSE FALSE FALSE FALSE FALSE	FALSE				FALSE	FALSE	FALSE					

	Inpatient	Outpatient	Early	Community	Domiciliary	Psychological	6 month	Physiotherapy	Occupational	Speech and	Family and
			Supported	Rehabilitation	only	Support	review		therapy	Language	carer
Service name			Discharge	Team						Therapy	support
Yorkshire & The Humber											
Leeds Community Stroke Team (INACTIVE)	FALSE	TRUE	FALSE	TRUE	TRUE	TRUE	FALSE	TRUE	TRUE	TRUE	TRUE
MY Therapy Neuro Rehab Team & Wakefield ESD Team	FALSE	FALSE	TRUE	TRUE	FALSE	FALSE	FALSE	TRUE	TRUE	FALSE	FALSE
Airedale Specialist Neuro Rehabilitation Team	FALSE	TRUE	FALSE	FALSE	FALSE	FALSE	FALSE	FALSE	FALSE	FALSE	FALSE
Airedale NHS Foundation Trust Stroke service	TRUE	TRUE	FALSE	TRUE	TRUE	FALSE	FALSE	TRUE	TRUE	TRUE	FALSE
Airedale, Wharfedate and Craven Carers Resource (Skipton)	FALSE	FALSE	FALSE	FALSE	FALSE	FALSE	FALSE	FALSE	FALSE	FALSE	TRUE
East Riding Community Hospital Inpatient Ward	TRUE	FALSE	FALSE	FALSE	FALSE	FALSE	FALSE	FALSE	FALSE	FALSE	FALSE
East Riding of Yorkshire Community Mental Health Services	FALSE	FALSE	FALSE	FALSE	FALSE	TRUE	FALSE	FALSE	FALSE	FALSE	FALSE
East Riding of Yorkshire Community Stroke Team	FALSE	FALSE	FALSE	TRUE	FALSE	FALSE	FALSE	FALSE	FALSE	FALSE	FALSE
East Riding of Yorkshire Dietetics Service	FALSE	FALSE	FALSE	TRUE	FALSE	FALSE	FALSE	FALSE	FALSE	FALSE	FALSE
East Riding of Yorkshire Neighbourhood Care Services	FALSE	FALSE	FALSE	TRUE	FALSE	FALSE	FALSE	FALSE	FALSE	FALSE	FALSE
East Riding of Yorkshire Speech and Language Therapy Service	FALSE	FALSE	FALSE	FALSE	FALSE	FALSE	FALSE	FALSE	FALSE	TRUE	FALSE
Kirklees Reablement Service	FALSE	FALSE	FALSE	FALSE	TRUE	FALSE	FALSE	FALSE	FALSE	FALSE	FALSE
Doncaster Stroke Support club	FALSE	FALSE	FALSE	FALSE	FALSE	FALSE	FALSE	FALSE	FALSE	FALSE	TRUE
Castleberg Community Hospital	TRUE	FALSE	TRUE	TRUE	FALSE	FALSE	FALSE	TRUE	TRUE	FALSE	FALSE
Community Therapy Rehabilitation Teams (Airedale General Hospital)	FALSE	FALSE	FALSE	TRUE	FALSE	FALSE	FALSE	FALSE	FALSE	FALSE	FALSE
Wales											
Aneurin Bevan UHB Clinical Psychology	FALSE	FALSE	FALSE	FALSE	FALSE	TRUE	FALSE	FALSE	FALSE	FALSE	FALSE
Aneurin Bevan UHB Community Reablement Team	FALSE	FALSE	FALSE	TRUE	FALSE	FALSE	FALSE	FALSE	FALSE	FALSE	FALSE
Bridgend domiciliary service	FALSE	FALSE	FALSE	FALSE	TRUE	FALSE	FALSE	FALSE	FALSE	FALSE	FALSE
Chepstow Community Hospital	TRUE	FALSE	FALSE	FALSE	FALSE	FALSE	FALSE	FALSE	FALSE	FALSE	FALSE
County Hospital, Griffithstown	TRUE	FALSE	FALSE	FALSE	FALSE	FALSE	FALSE	FALSE	FALSE	FALSE	FALSE
Cwm Taf SALT	FALSE	FALSE	FALSE	FALSE	FALSE	FALSE	FALSE	FALSE	FALSE	TRUE	FALSE
Neath Port Talbot Community Integrated Intermediate Services Team	FALSE	FALSE	FALSE	TRUE	FALSE	FALSE	FALSE	TRUE	TRUE	TRUE	FALSE
Neath Port Talbot Domiciliary Service	FALSE	FALSE	FALSE	FALSE	TRUE	FALSE	FALSE	FALSE	FALSE	FALSE	FALSE
Neath Port Talbot outpatients setting	FALSE	TRUE	FALSE	FALSE	FALSE	FALSE	FALSE	FALSE	FALSE	FALSE	FALSE
Rhondda Cynon Taf Reablement Team	FALSE	FALSE	FALSE	TRUE	FALSE	FALSE	FALSE	FALSE	FALSE	FALSE	FALSE
Stroke Association Cymru	FALSE	FALSE	FALSE	FALSE	FALSE	FALSE	FALSE	FALSE	FALSE	FALSE	TRUE
Swansea Domiciliary Team	FALSE	FALSE	FALSE	FALSE	TRUE	FALSE	FALSE	FALSE	FALSE	FALSE	FALSE
Tenby Rehabilitation Day Unit	FALSE	FALSE	FALSE	TRUE	FALSE	FALSE	FALSE	FALSE	FALSE	FALSE	FALSE
Torfaen Stroke Education Programme (Torfaen only)	FALSE	FALSE	FALSE	FALSE	FALSE	FALSE	FALSE	FALSE	FALSE	FALSE	TRUE
Hywel Dda Stroke Services	TRUE	TRUE	TRUE	FALSE	FALSE	FALSE	TRUE	TRUE	TRUE	TRUE	TRUE
Powys Stroke Association Service											
Ysbyty Cwm Cynon	TRUE	FALSE	FALSE	FALSE	FALSE	FALSE	FALSE	FALSE	FALSE	FALSE	FALSE
Ysbyty Ystrad Fawr; Bargoed Ward, Community Stroke Rehab Ward	TRUE	FALSE	FALSE	FALSE	FALSE	FALSE	FALSE	FALSE	FALSE	FALSE	FALSE

Service name	Service name	Service name	Service name
Abbey View (Furness General Hospital)	Evesham Community Hospital, Willows Ward	North West Comm.& Nursing Team	Withernsea hospital for respite care
Aldeburgh Hospital	Felixstowe Community Hospital	Nottingham North ESD	Windsor & Maidenhead – 6 month review services
Alnwick Infirmary	Finchley Memorial Hospital	Nottingham South Community Rehab	
Ann Marie Howes	Frome Community Hospital	Oaklands Village Rehabilition Centre	
Ardenleigh	Guisborough Primary Care Hospital	Ormskirk District General Hospital	
Arundel and District Hospital	Halton General Hospital	Padgate House, Bridgewater Community Trust	
Ashford Hospital (Chaucer ward)	Haringey ESD team	Parklands Nursing Home	
Aylesford Intermediate Care Centre	Haywood Community Hospital	Pershore Community Hospital	
Barton Under Needwood Cottage Hospital	Hemel Hempstead Hospital, Simpson Stroke Ward	Princess of Wales Community Hospital	
Bedford Community Psysiotherapy Team	Hollycroft Nursing Home	Queen Mary's Hospital - Douglas Bader Rehabilitation Centre	
Berwick Infirmary	Hounslow ESD	Robert Jones and Agnes Hunt Hospital, Oswestry	
Bishops Castle Community Hospital	Huddersfield Stroke Community Rehabilitation Team	Skegness and District General Hospital	
Blandford Community Hospital	Intermediate Care - Mid Yorkshire Hospitals NHS Trust	St Mary's Nursing Centre	
Bluebird Lodge Community Hospital	Johnson Community Hospital	St. Michaels Hospital	
BODMIN COMMUNITY HOSPITAL	Knolls Rehab	Stroud General Hospital	
BRADLEY UNIT	Langdale Units, Westmorland General Hospital	Support & Independence Team at CHFT	
Bridgnorth Community Hospital	Leeds Community Intermediate Care	Tenbury Community Hospital	
Bridlington hospital	Leeds Community Neurology Team	Tewkesbury Community Hospital	
Cambourne Redruth Community Hospital	Leek Moorlands	The Dilke Memorial Hospital	
Cannock Chase Hospital, Fairoak Ward	Ludlow Community Hospital	The Hackney Short Stay Unit	
Carter Bequest Primary Care Hospital	Lydney and District Hospital	The Vale Community Hospital	
Central and North West London Community Health Service	Magnolia Lodge for further rehab	Tonbridge Cottage Hospital Stroke Unit	
Cheadle Community Hospital	Malton Community Hospital	Venmore Community Care Centre	
Cirencester Hospital	Malvern Community Hospital	Victoria Infirmary Northwich	
Cockermouth Community Hospital	MANSFIELD COMMUNITY HOSPITAL	Wareham Community Hospital	
Coleman Hospital, Norwich	Maryport Victoria Cottage Hospital	West Kent Neuro-rehabilitation Unit	
Community fast response and Rehabilitation Team	MILFORD HOSPITAL	Westbrook house	
Cookley Medical Centre	Millford Community Hospital	Westhaven Community Hospital	
Corby Community Hospital	Netherton Green Residential and Nursing Home	Westminster Memorial Hospital	
County Hospital Louth	New Bridge House, Care Homes	Weybridge Hospital	
DARTMOUTH HOSPITAL	New Swinford Hall	Whitby for continued i/p rehab	
Don Baines Ward, Bognor Regis War Memorial Hospital	Newham ESD	Whitchurch Community Hospital, Shropshire	
Dorking hospital	Newholme Community Hospital	WHITWORTH COMMUNITY HOSPITAL	
Ellesmere Port Hospital	North Cotswold community hospital	Wimborne ESD	

Contact details of cases studies of services

Chester 6 Month Review Service

Clare Hiles, Deputy Head of Operations - North West, Stroke Association Clare.Hiles@stroke.org.uk

Gloucestershire ESD Team

Kirsten Stillman, Clinical Specialist Physiotherapist and Team Lead Early Supported Discharge Team (Cheltenham and Tewkesbury)

Kirsten.Stillman@glos-care.nhs.uk

Royal Bournemouth Hospital ESD Team

Louise Johnson, Consultant Therapist for Stroke and Neuro Rehab Louise.johnson@rbch.nhs.uk