REPORT BRIEF: OCT - DEC 2023

SSNAP SCORES

Jul-Sep 2023

Oct-Dec 2023

A 44 teams 21%

-3% A 39 teams 18%

B 84 teams 39%

B 73 teams 35% -4%

C 48 teams 23%

C 56 teams 27%

30 teams 14%

D 41 teams 19%

7 teams 3%

+5% -2% 2 teams 1%

960

Thrombectomies performed

Item reference: G19.1



11.9%

Patients received Thrombolysis

Item reference: G16.3



23.554

DURING THE FOURTH

QUARTER OF 2023

Cases entered onto SSNAP by 171 teams

Item reference: F1.1



12,934

Six Month Assessment follow ups (37.8% of all applicable patients)

Item reference: M4.4, 4.5 & 4.6



75.8%

Patients spent 90% stay on

Item reference: J8.11



4h:03m

Median time from onset to first hospital arrival

Item reference: G3.1



64.1%

Patients discharged to an ESD or CRT team

Item reference: J12.3



61.4%

Median % inpatient days of Occupational therapy received

Item reference: J3.4



69.6%

Median % inpatient days of Physiotherapy received

Item reference: J4.4



30.8%

Median % inpatient days of Speech & Language therapy received

Item reference: J5.5

Spotlight on thrombectomy centres



26

Thrombectomy Centres



45.1%

Patients Thrombolysed



41%

Directly Admitted



59%

Transferred Patients

98

Referring Centres

Directly admitted: Patients that arrived directly at a thrombectomy centre

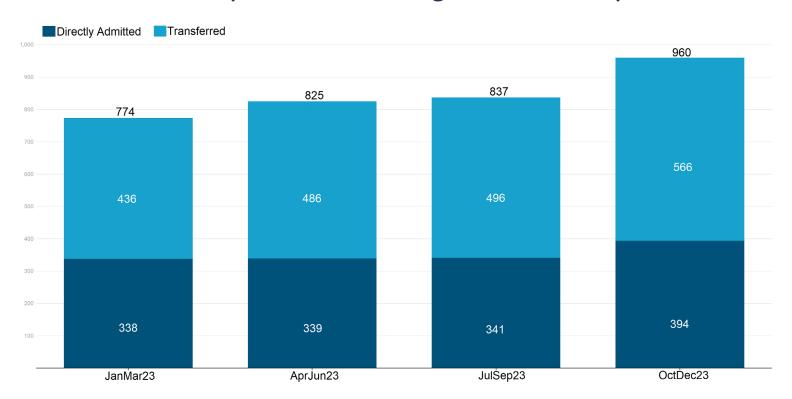
Transferred patients: Patients that were specifically transferred for thrombectomy from an inpatient site

Item reference: All item references refer to the National Portfolio, Period 42, Oct-Dec23.

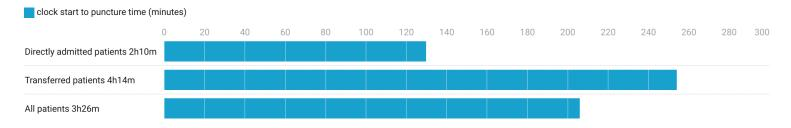


REPORT BRIEF: OCT - DEC 2023

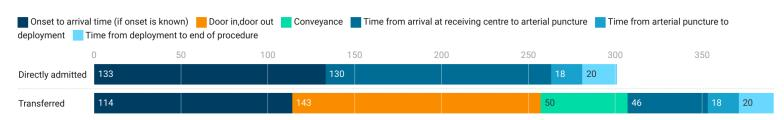
Thrombectomies performed during the last four quarters



Clock start to puncture timings for thrombectomy OctDec23



Thrombectomy pathway timings (minutes) OctDec23



Measure Definitions

Door In Door Out: Time from admittance to discharge at first admitting hospital

Conveyance: Time to admittance at thrombectomy performing centre from discharge at first admitting hospital

Reference: The National Portfolio, Period 42, Oct-Dec23.

